


Different Communities Lesson Ideas:

-Discuss what we find in the country, suburb, and city.

Rural Country	Suburban	Urban City

-Make a chart of what we know about each community. Introduce the words rural, suburban, and urban.



-Read *The Little House* By Virginia Lee Burton. This is a story about a little house whose environment changes from the rural (country) to the suburb to the urban (city) and back to the rural (country).

-Have your students complete activities from this package!

Country	Rural Country	Suburban	Urban City
Urben, Suburban, and Rural, Communities!			

-Share sort / organizer activities and discuss!

1. Different Communities Graphic Organizer:

Materials Needed:

Crayons or colored pencils

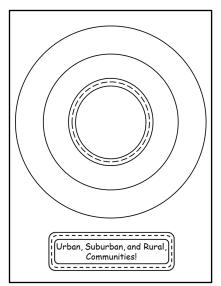
Different Communities graphic organizer

Model of the completed graphic organizer

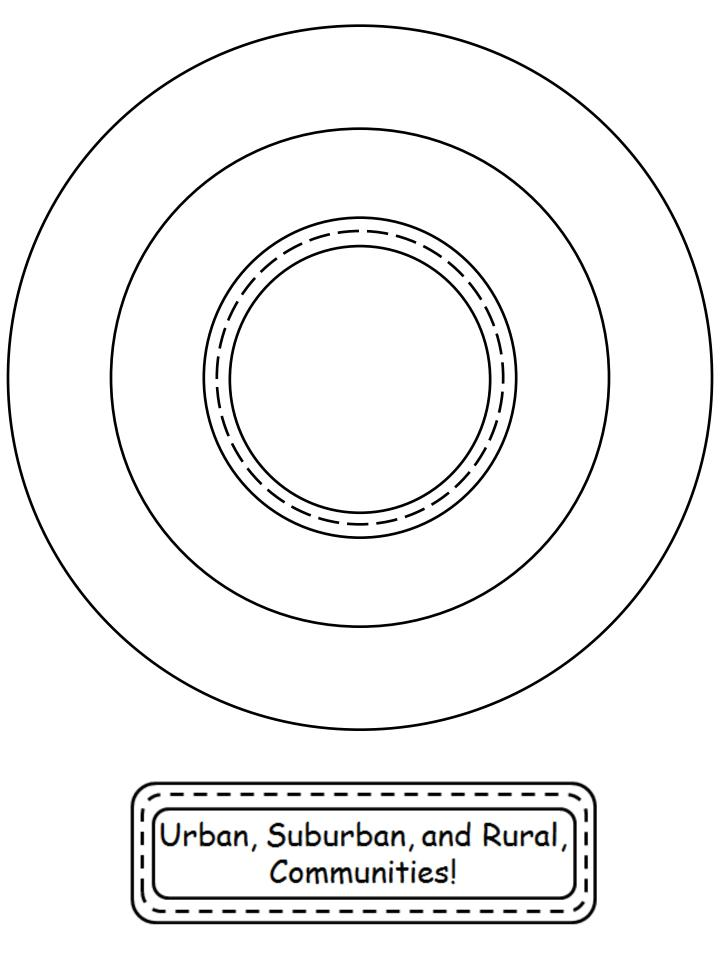


Directions:

- 1. Show the model and discuss how each community is different.
- 2. Lead a discussion on the location of each community.
- 3. Have students create their own graphic organizer from what we have learned so far about these communities.







2. Communities Sorting Activity:

Materials Needed:

12 X 18 size construction paper for each student

Markers


Scissors

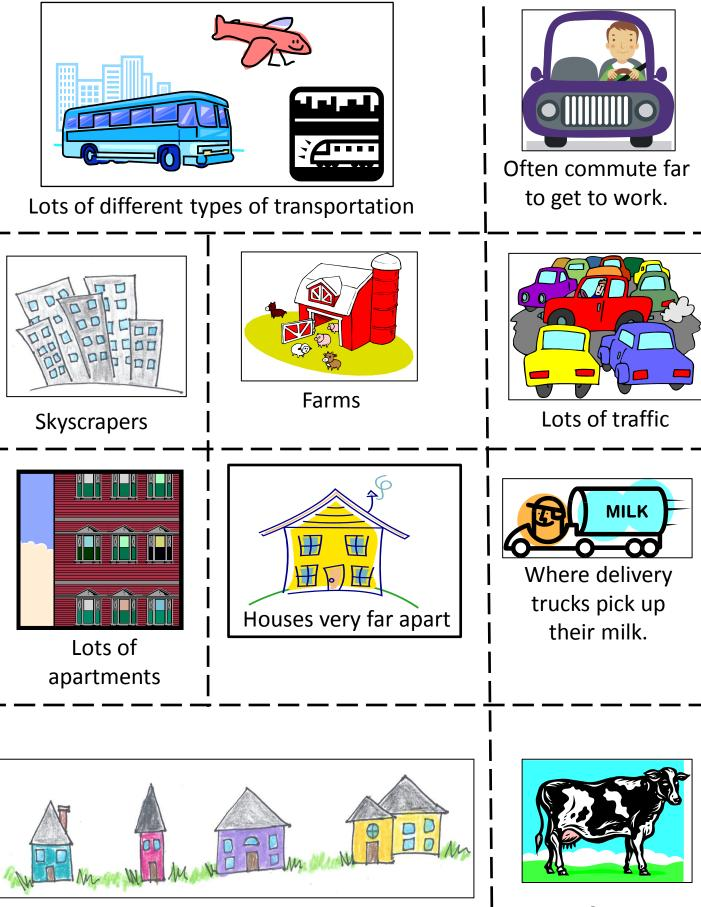
Sorting Activity pages (two pages/ black and white or colored)

Rural Country	Suburban	Urban City

Directions:


- 1. Fold paper into three sections.
- 2. Students label each section appropriately.
- 3. Students cut pictures out and glue the picture in the section it belongs in.
- 4. Lead a discussion on student's sort and the differences between each type of community.
- 5. Teacher can laminate pictures and a chart to use in a center for more practice sorting by community type.






Houses not too far apart and lots of yards

Cows



Some things to do.



Some things to do.





Some shopping places

Repeat of above. Cut in half (blue line).



Some things to do.




Some things to do.




Some shopping places



Some shopping places






Houses not too far apart and lots of yards.

Cows

Answer Key: Rural (country) items




Small grocery stores



Few people



Lots of open spaces



Cows




Farms





Where delivery trucks pick up their milk.




Apple Trees

Answer Key: Suburban items



Medium sized grocery stores




Some things to do.





Often commute far to get to work.



More people




Houses not too far apart and lots of yards.

Answer Key: Urban (city) items



Huge grocery stores




Big museums




Lots to do!




Lots of shopping places!




Lots and lots of people!



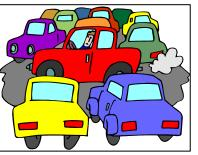
Lots of apartments



Lots of different types of transportation



Skyscrapers



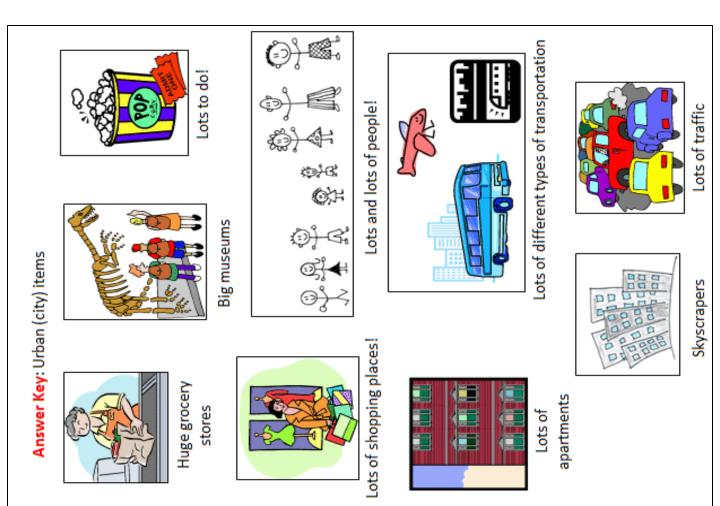
Lots of traffic

Reduced Answer Key

(page one of two)

Possible use:


Make activity into a center by laminating pieces. Use reduced answer key so students can check their sorts.



Answer Key: Rural (country) items



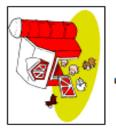
Small grocery stores





Lots of open spaces



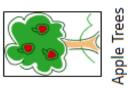


Farms





Where delivery trucks pick up their milk.








Medium sized

grocery stores



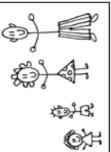


Some things to do.





to get to work.



More people

Houses not too far apart and lots of yards.

Ð

DE

Cows

Copyright Information

This educational package was created by:

Monica Saunders. ©2013

Art work is from a combination of Clipart from Microsoft Office 2010 and artwork by Monica Saunders.

No part of this package (including any artwork created by Monica Saunders and displayed in this production) may be sold for commercial use without the express written consent of the author.

> Thank you for purchasing my product! I hope it fits your educational needs.

> > -Monica :)