Unit 2 Probability

Content Area: Course(s): Math Statistics

Time Period: Length:

36 Days, Grade 11,12

Status: Published

Title Section

Department of Curriculum and Instruction



Belleville Public Schools

Curriculum Guide

Statistics A, Grade 11,12 Unit 2 Probability

Belleville Board of Education

102 Passaic Avenue

Belleville, NJ 07109

Prepared by: Annamaria Contella

Dr. Richard Tomko, Ph.D., M.J., Superintendent of Schools

Ms. LucyAnn Demikoff, Director of Curriculum and Instruction K-12

Ms. Nicole Shanklin, Director of Elementary Education K-8, ESL Coordinator K-12

Mr. George Droste, Director of Secondary Education

Board Approved: September 23, 2019

Unit Overview

In this unit students will explore the nature of probability and how to calculate probability of different events. Students will explore outcomes of diverse events and apply concepts of probability such as complementary events, sample spaces, addition, multiplication rules as well permutations and combinations to make predictions about particular events occurring

Enduring Understanding

Probability is a strong tool used in the real world to make decisions with statistical information supporting decisions.

Short term, random phenomena are unpredictable but they show long-run regularity.

The closer the probability of an event is to 1, the more likely that event will occur.

The fundamental counting principle, factorial rule, and permutation and combination rules are critical in determining.

The proportion of times the event will occur over many trials is the probability of an event.
Facantial Quantinus
Essential Questions How can we base decisions on chance?
How can probability be used to simulate events and to predict future happenings?
Can probability be an accurate tool for making predictions?
What is the difference between theoretical and experimental probabilities?
Evit Chille
Exit Skills Identify type of probability.
Identify sample space and calculate probability of an event.
Calculate probabilities using Addition Rule
Calculate probabilities using Multiplication Rule
Use Venn diagrams to calculate probabilities
Calculate Conditional Probability and interpret independent/dependent events
New Jersey Student Learning Standards (NJSLS)

MA.K-12.1	Make sense of problems and persevere in solving them.
MA.K-12.2	Reason abstractly and quantitatively.
MA.K-12.3	Construct viable arguments and critique the reasoning of others.
MA.K-12.4	Model with mathematics.
MA.K-12.5	Use appropriate tools strategically.
MA.K-12.7	Look for and make use of structure.
MA.S-CP.A.1	Describe events as subsets of a sample space (the set of outcomes) using characteristics (or categories) of the outcomes, or as unions, intersections, or complements of other events ("or," "and," "not").
MA.S-CP.A.2	Understand that two events A and B are independent if the probability of A and B occurring together is the product of their probabilities, and use this characterization to determine if they are independent.
MA.S-CP.A.3	Understand the conditional probability of A given B as $P(A \ and \ B)/P(B)$, and interpret independence of A and B as saying that the conditional probability of A given B is the same as the probability of A , and the conditional probability of B given A is the same as the probability of B .
MA.S-CP.A.4	Construct and interpret two-way frequency tables of data when two categories are associated with each object being classified. Use the two-way table as a sample space to decide if events are independent and to approximate conditional probabilities.
MA.S-CP.A.5	Recognize and explain the concepts of conditional probability and independence in everyday language and everyday situations.
MA.S-CP.B.6	Find the conditional probability of A given B as the fraction of B 's outcomes that also belong to A , and interpret the answer in terms of the model.
MA.S-CP.B.7	Apply the Addition Rule, $P(A \ or \ B) = P(A) + P(B) - P(A \ and \ B)$, and interpret the answer in terms of the model.
MA.S-CP.B.8	Apply the general Multiplication Rule in a uniform probability model, $P(A \text{ and } B) = [P(A)] \times [P(B A)] = [P(B)] \times [P(A B)]$, and interpret the answer in terms of the model.
MA.S-CP.B.9	Use permutations and combinations to compute probabilities of compound events and solve problems.

Interdisciplinary Connections

9.3.12.BM.1	Utilize mathematical concepts, skills and problem solving to obtain necessary information for decision-making in business.
9.3.12.BM.6	Implement, monitor and evaluate business processes to ensure efficiency and quality results.
9.3.12.FN.1	Utilize mathematical concepts, skills and problem solving to obtain necessary information for decision making in the finance industry.

12.9.3.ST.2	Use technology to acquire, manipulate, analyze and report data.
12.9.3.GV-REV.3	Design, develop, operate and review data analysis systems and procedures to minimize and eliminate revenue-related financial problems.
12.9.3.ST-SM.2	Apply science and mathematics concepts to the development of plans, processes and projects that address real world problems.
12.9.3.ST-SM.3	Analyze the impact that science and mathematics has on society.
12.9.3.ST-SM.4	Apply critical thinking skills to review information, explain statistical analysis, and to translate, interpret and summarize research and statistical data.

Learning Objectives

Interpret probability as a long run relative frequency.

Use simulation to model chance behavior.

Use basic probability rules, including the complement rule and addition rule for mutually exclusive events.

Determine sample spaces and find the probability of an event.

Find the total number of outcomes in a series of events by using the fundamental counting rule.

Apply the general addition rule to calculate probabilities.

Use two way tables or Venn diagram to model chance process and calculate probabilities involving two events.

Distinguish between permutations and combinations and apply the appropriate formulas in order to solve problems.

Discern if two events are mutually exclusive and understand how this determines which addition rule to use to determine probability.

Calculate and interpret conditional probabilities.

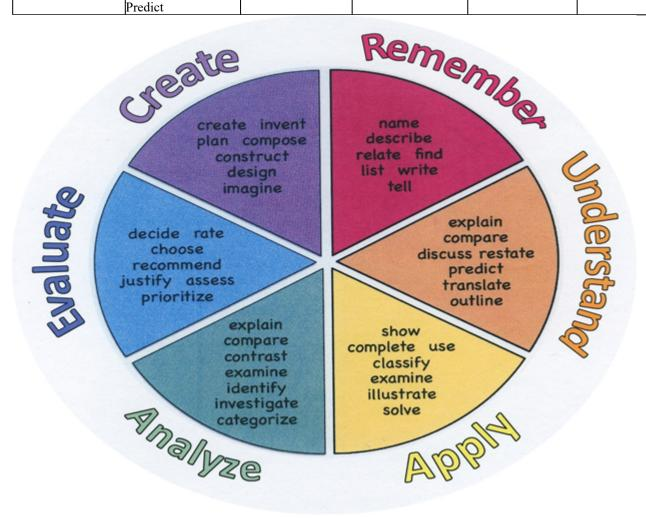
Determine if events are independent.

Use multiplication rule to calculate probability when appropriate.

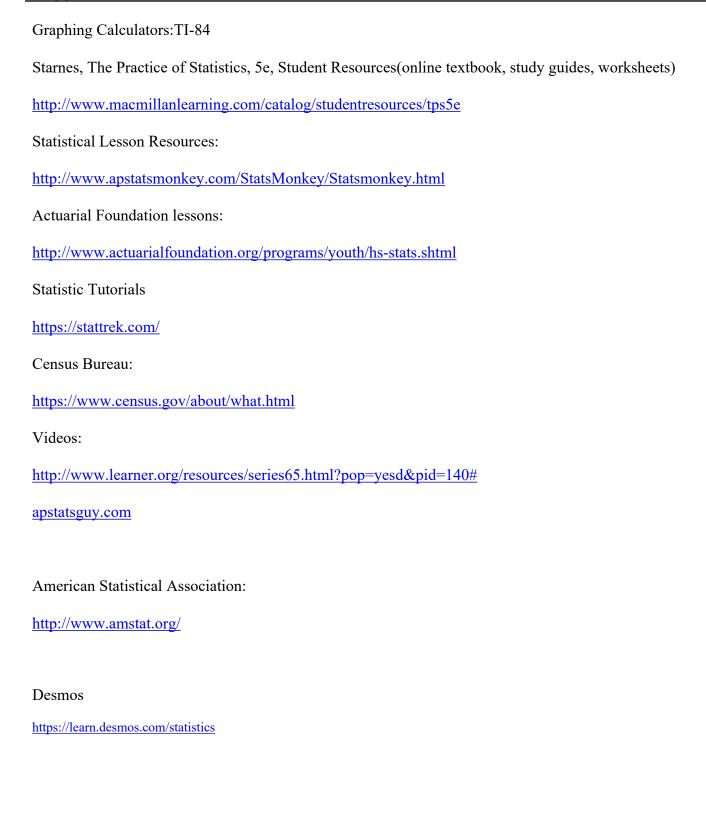
Action Verbs: Below are examples of action verbs associated with each level of the Revised Bloom's Taxonomy.

Remember	Understand	Apply	Analyze	Evaluate	Create
Choose	Classify	Choose	Categorize	Appraise	Combine
Describe	Defend	Dramatize	Classify	Judge	Compose
Define	Demonstrate	Explain	Compare	Criticize	Construct
Label	Distinguish	Generalize	Differentiate	Defend	Design
List	Explain	Judge	Distinguish	Compare	Develop
Locate	Express	Organize	Identify	Assess	Formulate
Match	Extend	Paint	Infer	Conclude	Hypothesize
Memorize	Give Examples	Prepare	Point out	Contrast	Invent
Name	Illustrate	Produce	Select	Critique	Make
Omit	Indicate	Select	Subdivide	Determine	Originate
Recite	Interrelate	Show	Survey	Grade	Organize
Select	Interpret	Sketch	Arrange	Justify	Plan

State	Infer	Solve	Breakdown	Measure	Produce
Count	Match	Use	Combine	Rank	Role Play
Draw	Paraphrase	Add	Detect	Rate	Drive
Outline	Represent	Calculate	Diagram	Support	Devise
Point	Restate	Change	Discriminate	Test	Generate
Quote	Rewrite	Classify	Illustrate		Integrate
Recall	Select	Complete	Outline		Prescribe
Recognize	Show	Compute	Point out		Propose
Repeat	Summarize	Discover	Separate		Reconstruct
Reproduce	Tell	Divide			Revise
	Translate	Examine			Rewrite
	Associate	Graph			Transform
	Compute	Interpolate			
	Convert	Manipulate			
	Discuss	Modify			
	Estimate	Operate			
	Extrapolate	Subtract			
	Generalize				
	Predict				



Suggested Activities & Best Practices



Assessment Evidence - Checking for Understanding (CFU)

Starnes, The Practice of Statistics 5e, Asssessments (Summative)

Edulastic Formative Assessments (Formative):

https://app.edulastic.com/#renderResource/close/Mjk0MjE2ODUwOA%3D%3D

Exit tickets: Google Forms, Edulastic, paper & pencil (Formative)

Common Benchmarks on OnCourse:#2 (Benchmark)

- Admit Tickets
- Anticipation Guide
- Common Benchmarks
- Compare & Contrast
- Create a Multimedia Poster
- DBQ's
- Define
- Describe
- Evaluate
- Evaluation rubrics
- Exit Tickets
- Explaining
- Fist- to-Five or Thumb-Ometer
- Illustration
- Journals
- KWL Chart
- Learning Center Activities
- Multimedia Reports
- Newspaper Headline
- Outline
- Question Stems
- Quickwrite
- Quizzes
- Red Light, Green Light
- Self- assessments
- Socratic Seminar
- · Study Guide

- Surveys
- · Teacher Observation Checklist
- Think, Pair, Share
- Think, Write, Pair, Share
- Top 10 List
- Unit review/Test prep
- Unit tests
- Web-Based Assessments
- Written Reports

Primary Resources & Materials

Starnes, The Practice of Statistics, 5e textbook, ebook

The Practice of Statistics digital resources

Ancillary Resources

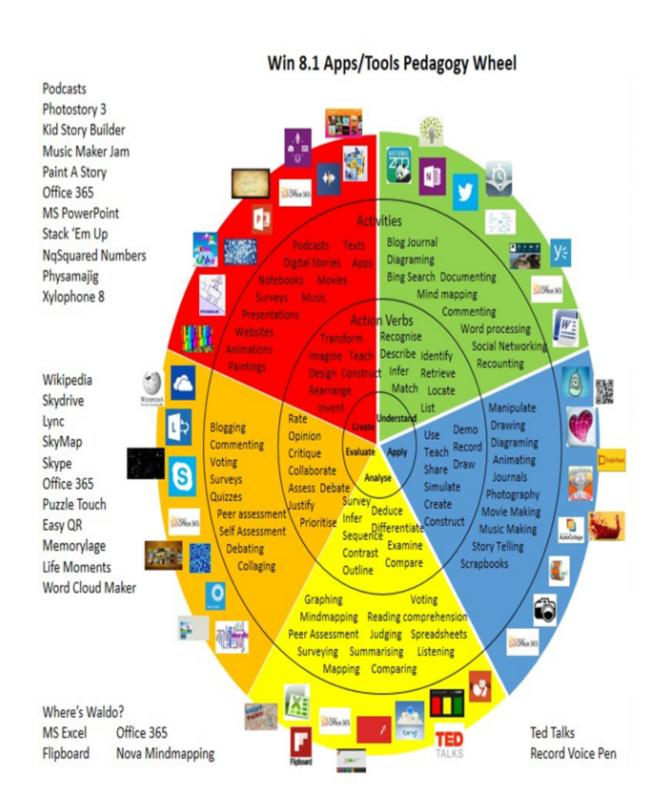
TI-84 Graphing Calculator

ALEKS

Technology Infusion

- Youtube
- Khan academy
- Google Classroom
- GSuite
- Kutasoftware
- PodCasts
- Kahoot
- Twitter
- Ted Talks
- ALEKS
- QR Barcode Generator
- Calculator/Graphing calculator
- Flipgrid

- Peardeck
- Edulastic
- McGraw-Hill Education
- Desmos.com
- Geogebra.org



Alignment to 21st Century Skills & Technology

Mastery and infusion of **21st Century Skills & Technology** and their Alignment to the core content areas is essential to student learning. The core content areas include but are not limited to:

- English Language Arts;
- Mathematics;
- Science and Scientific Inquiry (Next Generation);
- Social Studies
- Technology;

CRP.K-12.CRP2	Apply appropriate academic and technical skills.
CRP.K-12.CRP4	Communicate clearly and effectively and with reason.
CRP.K-12.CRP7	Employ valid and reliable research strategies.
CRP.K-12.CRP8	Utilize critical thinking to make sense of problems and persevere in solving them.
CRP.K-12.CRP11	Use technology to enhance productivity.
CAEP.9.2.12.C.2	Modify Personalized Student Learning Plans to support declared career goals.
TECH.8.1.12.A.3	Collaborate in online courses, learning communities, social networks or virtual worlds to discuss a resolution to a problem or issue.
TECH.8.1.12.F.CS1	Identify and define authentic problems and significant questions for investigation.

21st Century Skills/Interdisciplinary Themes

- English Language Arts;
- Mathematics;
- Science and Scientific Inquiry (Next Generation);
- Social Studies/Economics;
- Technology
- Communication and Collaboration
- Creativity and Innovation
- Critical thinking and Problem Solving

- · ICT (Information, Communications and Technology) Literacy
- Information Literacy
- · Life and Career Skills
- Media Literacy

21st Century Skills

- Civic Literacy
- Environmental Literacy
- Financial, Economic, Business and Entrepreneurial Literacy
- Global Awareness
- Health Literacy

Differentiation

Graphing calculator(Ti-84) introduction

Differentiate by giving choice of assignments

Alternative assessments

Flexible grouping

Study Guides

Khan Academy statistics lessons

Differentiations:

- Small group instruction
- Small group assignments
- Extra time to complete assignments
- Pairing oral instruction with visuals
- Repeat directions
- Use manipulatives
- Center-based instruction
- Token economy
- Study guides
- Teacher reads assessments allowed
- Scheduled breaks
- Rephrase written directions
- Multisensory approaches
- Additional time
- Preview vocabulary

- Preview content & concepts
- Story guides
- Behavior management plan
- Highlight text
- Student(s) work with assigned partner
- Visual presentation
- Assistive technology
- Auditory presentations
- Large print edition
- Dictation to scribe
- Small group setting

Hi-Prep Differentiations:

- Alternative formative and summative assessments
- Choice boards
- Games and tournaments
- Group investigations
- Guided Reading
- Independent research and projects
- Interest groups
- Learning contracts
- Leveled rubrics
- Literature circles
- Multiple intelligence options
- Multiple texts
- Personal agendas
- Project-based learning
- Problem-based learning
- Stations/centers
- Think-Tac-Toes
- Tiered activities/assignments
- Tiered products
- Varying organizers for instructions

Lo-Prep Differentiations

- Choice of books or activities
- Cubing activities
- Exploration by interest
- Flexible grouping
- Goal setting with students
- Jigsaw
- Mini workshops to re-teach or extend skills
- Open-ended activities
- Think-Pair-Share
- Reading buddies
- Varied journal prompts
- Varied supplemental materials

Special Education Learning (IEP's & 504's)

Graphing calculator(TI-84)

Khan Academy statistics lessons

Use data visualization software to reason about any data variation observed

Modify data used

Verbal analysis of data

Alternative assessments

Flexible grouping

Study Guides

Choice of assignments(choice boards, choice tables)

- printed copy of board work/notes provided
- · additional time for skill mastery
- · assistive technology
- behavior management plan
- Center-Based Instruction
- check work frequently for understanding
- computer or electronic device utilizes
- extended time on tests/ quizzes
- have student repeat directions to check for understanding
- highlighted text visual presentation
- modified assignment format
- · modified test content
- modified test format
- · modified test length
- multi-sensory presentation
- multiple test sessions
- · preferential seating

- preview of content, concepts, and vocabulary
- Provide modifications as dictated in the student's IEP/504 plan
- reduced/shortened reading assignments
- Reduced/shortened written assignments
- secure attention before giving instruction/directions
- · shortened assignments
- student working with an assigned partner
- · teacher initiated weekly assignment sheet
- Use open book, study guides, test prototypes

English Language Learning (ELL)

Graphing calculator(TI-84)

Khan Academy English or Spanish website https://es.khanacademy.org/math/probability

Use data visualization software to reason about any data variation observed

Modify data used

Verbal analysis of data

Alternative assessments

Flexible grouping

Study Guides

Choice of assignments

- teaching key aspects of a topic. Eliminate nonessential information
- · using videos, illustrations, pictures, and drawings to explain or clarif
- allowing products (projects, timelines, demonstrations, models, drawings, dioramas, poster boards, charts, graphs, slide shows, videos, etc.) to demonstrate student's learning;
- allowing students to correct errors (looking for understanding)
- allowing the use of note cards or open-book during testing
- · decreasing the amount of workpresented or required
- having peers take notes or providing a copy of the teacher's notes
- modifying tests to reflect selected objectives
- providing study guides

- · reducing or omitting lengthy outside reading assignments
- · reducing the number of answer choices on a multiple choice test
- tutoring by peers
- using computer word processing spell check and grammar check features
- using true/false, matching, or fill in the blank tests in lieu of essay tests

At Risk

Graphing calculator(TI-84)

Use of manipulatives and "hands-on" activities

Differentiate assignments giving choice of data based on student interest

Khan Academy Statistics lessons

Use data visualization software to reason about any data variation observed

Modify data used

Verbal analysis of data

Alternative assessments

Flexible grouping

Study Guides

- allowing students to correct errors (looking for understanding)
- · teaching key aspects of a topic. Eliminate nonessential information
- allowing products (projects, timelines, demonstrations, models, drawings, dioramas, poster boards, charts, graphs, slide shows, videos, etc.) to demonstrate student's learning
- · allowing students to select from given choices
- allowing the use of note cards or open-book during testing
- collaborating (general education teacher and specialist) to modify vocabulary, omit or modify items to reflect objectives for the student, eliminate sections of the test, and determine how the grade will be determined prior to giving the test.
- decreasing the amount of workpresented or required
- having peers take notes or providing a copy of the teacher's notes
- marking students' correct and acceptable work, not the mistakes
- modifying tests to reflect selected objectives
- providing study guides
- reducing or omitting lengthy outside reading assignments
- reducing the number of answer choices on a multiple choice test
- tutoring by peers
- using authentic assessments with real-life problem-solving

- using true/false, matching, or fill in the blank tests in lieu of essay tests
- using videos, illustrations, pictures, and drawings to explain or clarify

Talented a	nd Gifted	Learning ((T&G)
------------	-----------	-------------------	-------

Graphing calculator(TI-84)

Offer activities and problems that extend beyond the current assignments

AP Statistic tasks

Differentiate assinments giving more challenging one; or a task in which data is tailored to students' interests

Statistics software:

https://www.statcato.org/

Khan Academy Statistics lessons English/Spanish

Choice of Data:

http://www.statcrunch.com/

- Above grade level placement option for qualified students
- Advanced problem-solving
- Allow students to work at a faster pace
- · Cluster grouping
- Complete activities aligned with above grade level text using Benchmark results
- Create a blog or social media page about their unit
- Create a plan to solve an issue presented in the class or in a text
- Debate issues with research to support arguments
- · Flexible skill grouping within a class or across grade level for rigor
- Higher order, critical & creative thinking skills, and discovery
- Multi-disciplinary unit and/or project
- Teacher-selected instructional strategies that are focused to provide challenge, engagement, and growth opportunities
- Utilize exploratory connections to higher-grade concepts
- · Utilize project-based learning for greater depth of knowledge

Sample Lesson

Using the template below, please develop a **Sample Lesson** for the first unit only.

Unit Name:

NJSLS:
Interdisciplinary Connection:
Statement of Objective:
Anticipatory Set/Do Now:
Learning Activity:
Student Assessment/CFU's:
Materials:
21st Century Themes and Skills:
Differentiation/Modifications:
Integration of Technology: