*Unit 2 - COMMUNICATION

Content Area: Art

Course(s): Advanced Art

Time Period: Length:

Status:

40 days Published

Title Section

Department of Curriculum and Instruction



Belleville Public Schools

Curriculum Guide

ADVANCED ART, Grades 10, 11, 12 COMMUNICATION

Belleville Board of Education

102 Passaic Avenue

Belleville, NJ 07109

Prepared by: CHRISTINE DRISKILL

Dr. Richard Tomko, Ph.D., M.J., Superintendent of Schools

Ms. LucyAnn Demikoff, Director of Curriculum and Instruction K-12

Ms. Nicole Shanklin, Director of Elementary Education K-8, ESL Coordinator K-12

Mr. George Droste, Director of Secondary Education

Board Approved: September 23, 2019

Unit Overview

Unit 2 - COMMUNICATION

O/1 Allow students to discover the diversity in and connections among forms of communication throughout history.

O/2 Students will learn how people have responded to and communicated their experiences through art by exploring form and

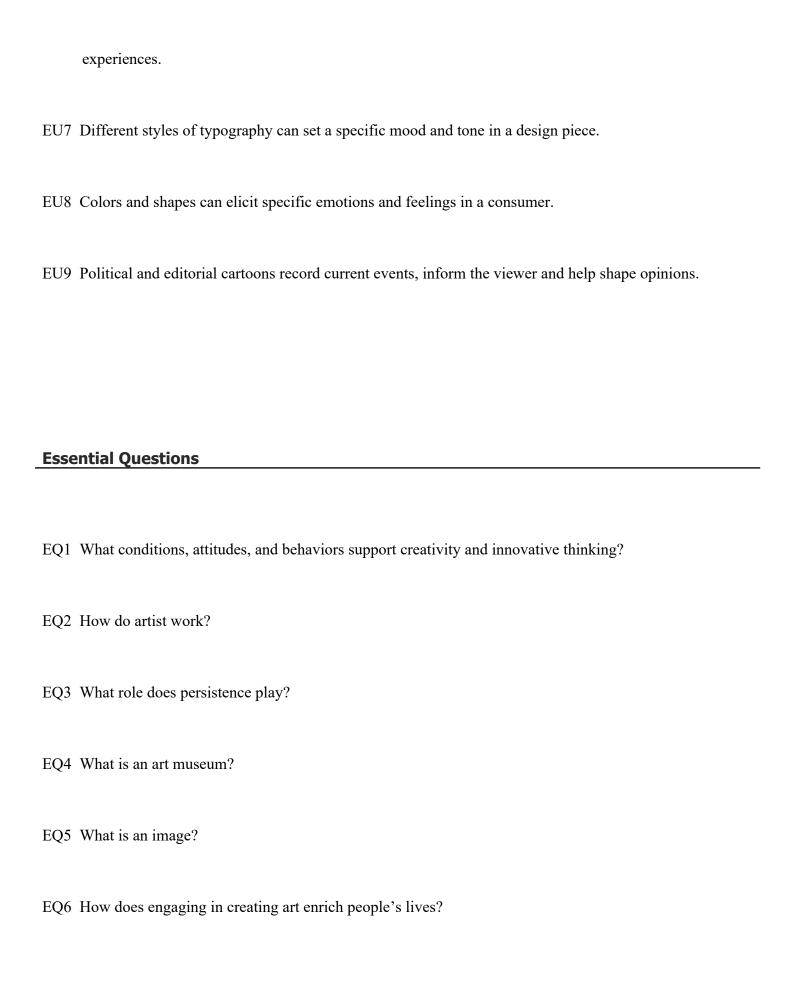
function.

O/3 Introduce students to the art world as active participants, engaging with its forms and content as they research, discuss design,

artists, the design process and interpretations of design.

O/4 Allow students to use their knowledge of the Elements of Art (line, shape, form, color, space, texture) and the Principles of

Design (balance, emphasis, movement, repetition, rhythm, variety, unity)
Enduring Understanding
EU1 Creativity and innovative thinking are essential life skills that can be developed.
EU2 Artists and designers experiment with forms, structures, materials, concepts, media, and art-making approaches.
EU3 Artists and designers develop excellence through practice and constructive critique, reflecting on, revising, and refining
work over time.
EU4 Objects, artifacts, and artworks collected, preserved, or presented either by artists, museum, or other venues communicate
meaning and a record of social, cultural, and political experiences resulting in the cultivating of appreciation and understanding.
EU5 Visual imagery influences understand of and responses to the world.
EU6 Through art making, people make meaning by investigating and developing awareness of perceptions, knowledge, and



EQ7 What role does typography play in design?
EQ8 How can the design of a packaged product influence the consumer when purchasing?
EQ9 What is the importance of recording and satirizing events?
Exit Skills
By the end of Unit 2:
Creating:
 Use multiple approaches to begin creative endeavors such as group discussions, thumbnail sketches and reading of informational/technical text. Shape an artistic investigation of an aspect of present-day life using a contemporary practice of art or design. Engage in making a work of art or design without having a preconceived plan. Explain how traditional and nontraditional materials may impact human health and the environment and demonstrate safe handling of materials, tools and equipment. Apply relevant criteria from traditional and contemporary cultural contexts to examine, reflect on, and plan revisions for works of art and design in progress.

- Analyze, select, and curate artifacts and/or artworks for presentation and preservation such as displays and exhibits.
- Analyze and evaluate the reasons and ways an exhibition is presented.

Presenting:

• Analyze and describe the impact that an exhibition or collection has on personal awareness of social,

cultural, or political beliefs and understandings.

Responding

- Hypothesize ways in which art influences perception and understanding of human experiences through the use of typography and color mood and meanings.
- Analyze how one's understanding of the world is affected by experiencing visual imagery.
- Interpret an artwork or collection of works, supported by relevant and sufficient evidence found in the work and its various contexts such as informational posters, political cartoons and graphic novels.
- Establish relevant criteria in order to evaluate a work of art or collection of works.

Connecting

- Document the process of developing ideas from early stages to fully elaborated ideas through sketchbooks and written analysis.
- Describe how knowledge of culture, traditions, and history may influence personal responses to art through oral and written analysis.

New Jersey Student Learning Standards (NJSLS-S)

VPA.1.1.12	All students will demonstrate an understanding of the elements and principles that govern the creation of works of art in dance, music, theatre, and visual art.
VPA.1.1.12.D.1	Distinguish innovative applications of the elements of art and principles of design in visual artworks from diverse cultural perspectives and identify specific cross-cultural themes.
VPA.1.2.12	All students will understand the role, development, and influence of the arts throughout history and across cultures.
VPA.1.2.12.A.1	Determine how dance, music, theatre, and visual art have influenced world cultures throughout history.
VPA.1.2.12.A.2	Justify the impact of innovations in the arts (e.g., the availability of music online) on

	societal norms and habits of mind in various historical eras.
VPA.1.2.12.A.CS1	Cultural and historical events impact art-making as well as how audiences respond to works of art.
VPA.1.2.12.A.CS2	Access to the arts has a positive influence on the quality of an individual's lifelong learning, personal expression, and contributions to community and global citizenship.
VPA.1.3.12.D.2	Produce an original body of artwork in one or more art mediums that demonstrates mastery of visual literacy, methods, techniques, and cultural understanding.
VPA.1.3.12.D.3	Organize an exhibit of personal works of visual art that convey a high level of understanding of how the expression of ideas relates to the art media, art mediums, and techniques used.
VPA.1.3.12.D.4	Analyze the syntax and compositional and stylistic principles of two- and three-dimensional artworks in multiple art media (including computer-assisted artwork), and interpret themes and symbols suggested by the artworks.
VPA.1.3.12.D.CS2	Culturally and historically diverse art media, art mediums, techniques, and styles impact originality and interpretation of the artistic statement.
VPA.1.3.12.D.CS3	The artist's understanding of the relationships among art media, methodology, and visual statement allows the artist to use expressionism, abstractionism (nonobjective art), realism/naturalism, impressionism, and other genre styles to convey ideas to an audience.
VPA.1.3.12.D.CS4	Artists interpret/render themes using traditional art media and methodologies as well as new art media and methodologies.
VPA.1.4.12.A.1	Use contextual clues to differentiate between unique and common properties and to discern the cultural implications of works of dance, music, theatre, and visual art.
VPA.1.4.12.A.3	Develop informed personal responses to an assortment of artworks across the four arts disciplines (dance, music, theatre, and visual art), using historical significance, craftsmanship, cultural context, and originality as criteria for assigning value to the works.
VPA.1.4.12.A.CS1	Recognition of fundamental elements within various arts disciplines (dance, music, theatre, and visual art) is dependent on the ability to decipher cultural implications embedded in artworks.
VPA.1.4.12.A.CS3	Artistic styles, trends, movements, and historical responses to various genres of art evolve over time.
VPA.1.4.12.B.3	Determine the role of art and art-making in a global society by analyzing the influence of technology on the visual, performing, and multimedia arts for consumers, creators, and performers around the world.
VPA.1.4.12.B.CS3	Art and art-making reflect and affect the role of technology in a global society.

Interdisciplinary Connections

MA.G-CO.A.1	Know precise definitions of angle, circle, perpendicular line, parallel line, and line segment, based on the undefined notions of point, line, distance along a line, and distance around a circular arc.
I A RH 9-10 1	Accurately cite strong and thorough textual evidence to support analysis of primary and

A.RH.9-10.1 Accurately cite strong and thorough textual evidence, to support analysis of primary and secondary sources, attending to such features as the date and origin of the information.

LA.RST.9-10.1	Accurately cite strong and thorough evidence from the text to support analysis of science and technical texts, attending to precise details for explanations or descriptions.
LA.RST.9-10.2	Determine the central ideas, themes, or conclusions of a text; trace the text's explanation or depiction of a complex process, phenomenon, or concept; provide an accurate summary of the text.
LA.WHST.9-10.6	Use technology, including the Internet, to produce, share, and update writing products, taking advantage of technology's capacity to link to other information and to display information flexibly and dynamically.
LA.WHST.9-10.10	Write routinely over extended time frames (time for reflection and revision) and shorter time frames (a single sitting or a day or two) for a range of discipline-specific tasks, purposes, and audiences.
SCI.HS-LS4	Biological Evolution: Unity and Diversity
SOC.6.1.12.D.1	History, Culture, and Perspectives
SOC.6.1.12.D.2	History, Culture, and Perspectives
SOC.6.1.12.D.3	History, Culture, and Perspectives
SOC.9-12.1.3.2	Evaluate sources for validity and credibility and to detect propaganda, censorship, and bias.

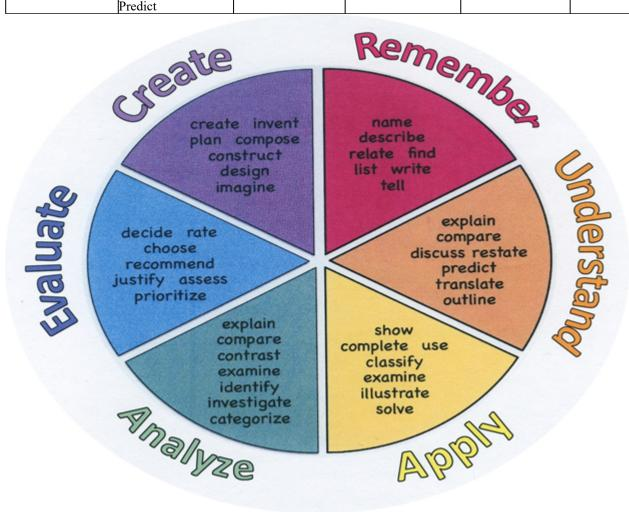
Learning Objectives

- Identify basic problem solving.
- Incorporate correct vocabulary for use in formal analysis of art.
- Exhibit proper tool safety.
- Distinguish between categories of poster design.
- Understand the difference between types of comic strips.
- Use math and correct measuring in creating packaging patterns.
- Understand how design is used in advertising and marketing to influence consumer choices.

Action Verbs: Below are examples of action verbs associated with each level of the Revised Bloom's Taxonomy.

Remember	Understand	Apply	Analyze	Evaluate	Create
Choose	Classify	Choose	Categorize	Appraise	Combine
Describe	Defend	Dramatize	Classify	Judge	Compose
Define	Demonstrate	Explain	Compare	Criticize	Construct
Label	Distinguish	Generalize	Differentiate	Defend	Design
List	Explain	Judge	Distinguish	Compare	Develop
Locate	Express	Organize	Identify	Assess	Formulate
Match	Extend	Paint	Infer	Conclude	Hypothesize
Memorize	Give Examples	Prepare	Point out	Contrast	Invent
Name	Illustrate	Produce	Select	Critique	Make
Omit	Indicate	Select	Subdivide	Determine	Originate
Recite	Interrelate	Show	Survey	Grade	Organize
Select	Interpret	Sketch	Arrange	Justify	Plan
State	Infer	Solve	Breakdown	Measure	Produce
Count	Match	Use	Combine	Rank	Role Play
Draw	Paraphrase	Add	Detect	Rate	Drive
Outline	Represent	Calculate	Diagram	Support	Devise
Point	Restate	Change	Discriminate		Generate
Quote	Rewrite	Classify	Illustrate		Integrate

Recall	Select	Complete	Outline	Prescribe
Recognize	Show	Compute	Point out	Propose
Repeat	Summarize	Discover	Separate	Reconstruct
Reproduce	Tell	Divide		Revise
	Translate	Examine		Rewrite
	Associate	Graph		Transform
	Compute	Interpolate		
	Convert	Manipulate		
	Discuss	Modify		
	Estimate	Operate		
	Extrapolate	Subtract		
	Generalize			
	Predict			



Suggested Activities & Best Practices

- Read ScholasticArt magazine The Art of Cartooning featuring Charles Schultz
- Create a list of colors with their moods and meanings to be used in package design
- Give a group presentation on a Social Justice/Protest/Activist Artist
- Use Quizlet to review appropriate vocabulary words for the unit.

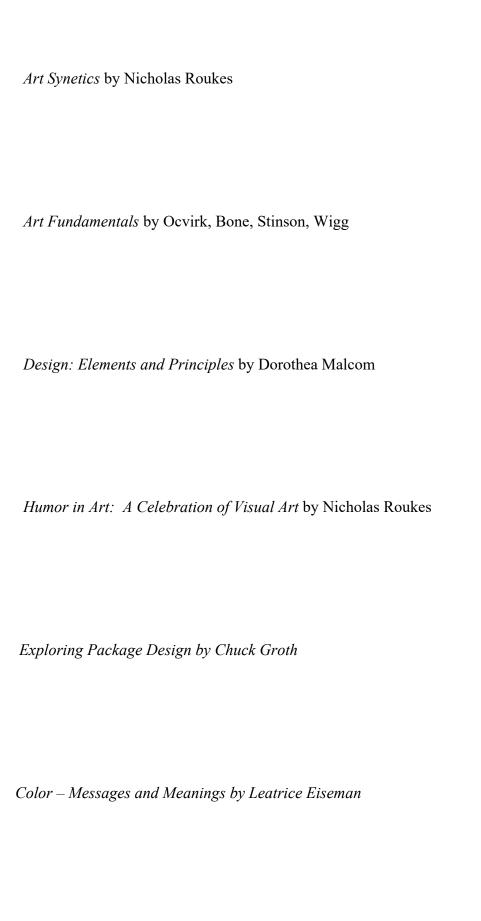
Assessment Evidence - Checking for Understanding (CFU)

- * Sketchbooks/Journals (formative assessment)
- * Individual critiques (formative assessment)
- * Group critiques (formative assessment)
- * Admit tickets (formative assessment)
- * Exit Tickets (formative assessment)
- * Study Guides (alternative assessment)
- * Teacher Daily Observations (formative assessment)
- * Summary Questions (summative assessment)
- * Cooperative structured learning activities (formative assessment)
- * Do-Now Activities (formative assessment)
- * Portfolio Review (summative assessment)
 - Admit Tickets
 - Anticipation Guide
 - Common Benchmarks
 - Compare & Contrast

- Create a Multimedia Poster
- DBQ's
- Define
- Describe
- Evaluate
- · Evaluation rubrics
- Exit Tickets
- Explaining
- Fist- to-Five or Thumb-Ometer
- Illustration
- Journals
- KWL Chart
- Learning Center Activities
- Multimedia Reports
- Newspaper Headline
- Outline
- Question Stems
- Quickwrite
- Quizzes
- Red Light, Green Light
- Self- assessments
- Socratic Seminar
- Study Guide
- Surveys
- Teacher Observation Checklist
- Think, Pair, Share
- Think, Write, Pair, Share
- Top 10 List
- Unit review/Test prep
- Unit tests
- Web-Based Assessments
- Written Reports

Primary Resources & Materials

• Books: Principles of Two-Dimensional Design by Wucius Wong



• Magazines: Serif
Packagedesignmag.com
Ancillary Resources
* Hand-outs on History of the Comic Strip, a Poster Speaks to its Audience, typeface references, vocabulary lists
* PowerPoint presentations of examples/student work
* Historical and contemporary references such as posters from the Work Projects Administration (WPA), Henri De Toulous-Lautrec, Jules Cheret, medieval manuscript illuminations, the Bayeux Tapestry, Francisco Goya, 18th century cartoons of William Hogarth, Thomas Nast, newspapers, graphic novels
* Museum/Gallery visits
* Visiting artists
* College/trade/technical school visits
Technology Infusion

Examp	ples could include:
Onlin	e museum/gallery sites: exMuseum of Modern Art, www.moma.org
Pintere	est such as www.pinterest.com/msdriskill/
Classro	oom and artist blogs
Aurası	ma and other altered realities
Googl	e cultural institute
Art cri	itiques on social media
Ipad a	pps such as Adobe Sketch
QR co	des
Quizle	et for studying appropriate vocabulary lists
Kahoo	yt .

Win 8.1 Apps/Tools Pedagogy Wheel **Podcasts** Photostory 3 Kid Story Builder Music Maker Jam Paint A Story Office 365 MS PowerPoint **Activities** Stack 'Em Up Blog Journal NgSquared Numbers Diagraming Physamajig Bing Search Documenting Mind mapping Xylophone 8 Commenting Action Verbs Word processing Recognise Social Networkin Describe Identify Recounting Design Construct Infer Retrieve Wikipedia Match Locate Skydrive List Manipulate Rate Lync Drawing Blogging Demo Use Opinion SkyMap Teach Record Diagraming Commenting Critique Evaluate Animating Voting Skype Share Draw Collaborate Journals Surveys Office 365 Simulate Assess Debate Quizzes Photography Puzzle Touch Survey Justify Create Deduce Movie Making Peer assessment Sequence Differentiate Construct Prioritise Easy QR Music Making Self Assessment Memorylage Examine Story Telling Debating Contrast Compare Scrapbooks Life Moments Collaging Outline Word Cloud Maker Graphing Voting Mindmapping Reading comprehension Peer Assessment Judging Spreadsheets Surveying Summarising Listening Mapping Comparing Where's Waldo? 830Nor365 MS Excel Office 365 Ted Talks Flipboard Nova Mindmapping Record Voice Pen

Alignment to 21st Century Skills & Technology

Mastery and infusion of **21st Century Skills & Technology** and their Alignment to the core content areas is essential to student learning. The core content areas include:

- English Language Arts;
- Mathematics;
- Science and Scientific Inquiry (Next Generation);
- Social Studies, including American History, World History, Geography, Government and Civics, and Economics;
- World languages;
- Technology;
- Visual and Performing Arts.

CRP.K-12.CRP2.1	Career-ready individuals readily access and use the knowledge and skills acquired through experience and education to be more productive. They make connections between abstract concepts with real-world applications, and they make correct insights about when it is appropriate to apply the use of an academic skill in a workplace situation.
	to appropriate to apply the use of all academic skill in a workplace situation.

Career-ready individuals communicate thoughts, ideas, and action plans with clarity, whether using written, verbal, and/or visual methods. They communicate in the workplace with clarity and purpose to make maximum use of their own and others' time. They are excellent writers; they master conventions, word choice, and organization, and use effective tone and presentation skills to articulate ideas. They are skilled at interacting with others; they are active listeners and speak clearly and with purpose. Career-ready individuals think about the audience for their communication and prepare accordingly to ensure the desired outcome.

Career-ready individuals regularly think of ideas that solve problems in new and different ways, and they contribute those ideas in a useful and productive manner to improve their organization. They can consider unconventional ideas and suggestions as solutions to issues, tasks or problems, and they discern which ideas and suggestions will add greatest value. They seek new methods, practices, and ideas from a variety of sources and seek to apply those ideas to their own workplace. They take action on their ideas and understand how to bring innovation to an organization.

Career-ready individuals are discerning in accepting and using new information to make decisions, change practices or inform strategies. They use reliable research process to search for new information. They evaluate the validity of sources when considering the use and adoption of external information or practices in their workplace situation.

Career-ready individuals readily recognize problems in the workplace, understand the nature of the problem, and devise effective plans to solve the problem. They are aware of problems when they occur and take action quickly to address the problem; they thoughtfully investigate the root cause of the problem prior to introducing solutions. They carefully consider the options to solve the problem. Once a solution is agreed upon, they follow through to ensure the problem is solved, whether through their own actions or the

CRP.K-12.CRP4.1

CRP.K-12.CRP6.1

CRP.K-12.CRP7.1

CRP.K-12.CRP8.1

	actions of others.
CRP.K-12.CRP11.1	Career-ready individuals find and maximize the productive value of existing and new technology to accomplish workplace tasks and solve workplace problems. They are flexible and adaptive in acquiring new technology. They are proficient with ubiquitous technology applications. They understand the inherent risks-personal and organizational-of technology applications, and they take actions to prevent or mitigate these risks.
CAEP.9.2.12.C.1	Review career goals and determine steps necessary for attainment.
CAEP.9.2.12.C.2	Modify Personalized Student Learning Plans to support declared career goals.
CAEP.9.2.12.C.6	Investigate entrepreneurship opportunities as options for career planning and identify the knowledge, skills, abilities, and resources required for owning and managing a business.
CAEP.9.2.12.C.7	Examine the professional, legal, and ethical responsibilities for both employers and employees in the global workplace.
TECH.8.1.12.A.1	Create a personal digital portfolio which reflects personal and academic interests, achievements, and career aspirations by using a variety of digital tools and resources.
TECH.8.1.12.A.3	Collaborate in online courses, learning communities, social networks or virtual worlds to discuss a resolution to a problem or issue.
TECH.8.1.12.B.CS2	Create original works as a means of personal or group expression.
TECH.8.1.12.C.CS1	Interact, collaborate, and publish with peers, experts, or others by employing a variety of digital environments and media.
TECH.8.1.12.E.CS2	Locate, organize, analyze, evaluate, synthesize, and ethically use information from a variety of sources and media.
TECH.8.1.12.E.CS3	Evaluate and select information sources and digital tools based on the appropriateness for specific tasks.
TECH.8.1.12.F.CS2	Plan and manage activities to develop a solution or complete a project.

21st Century Skills/Interdisciplinary Themes

- Communication and Collaboration
- Creativity and Innovation
- Critical thinking and Problem Solving
- ICT (Information, Communications and Technology) Literacy
- Information Literacy
- Life and Career Skills
- Media Literacy

21st Century Skills

- Civic Literacy
- Environmental Literacy
- Financial, Economic, Business and Entrepreneurial Literacy

- Global Awareness
- Health Literacy

Differentiation

- Students will have the same subject matter but will have different outcomes.
- Progress will be the same but the product will be different.
- Guided instruction, direct instruction, group instruction.
- Assist students with IEP & 504 guidelines.
- Study guides, group and peer instruction, extended time/ test time, oral testing
- Small group instruction
- Small group assignments
- Extra time to complete assignments
- Pairing oral instruction with visuals
- Repeat directions
- Scheduled breaks
- Rephrase written directions
- Alternative formative and summative assessment
- Leveled rubrics
- Project-based learning
- Exploration by interest
- Open-ended activities

Differentiations:

- Small group instruction
- Small group assignments
- Extra time to complete assignments
- Pairing oral instruction with visuals
- Repeat directions
- Use manipulatives
- Center-based instruction
- Token economy
- Study guides
- Teacher reads assessments allowed
- Scheduled breaks
- Rephrase written directions
- Multisensory approaches
- Additional time
- Preview vocabulary
- Preview content & concepts
- Story guides
- Behavior management plan
- Highlight text
- Student(s) work with assigned partner
- Visual presentation
- Assistive technology

- Auditory presentations
- Large print edition
- Dictation to scribe
- Small group setting

Hi-Prep Differentiations:

- Alternative formative and summative assessments
- Choice boards
- Games and tournaments
- Group investigations
- Guided Reading
- Independent research and projects
- Interest groups
- Learning contracts
- Leveled rubrics
- Literature circles
- Multiple intelligence options
- Multiple texts
- Personal agendas
- Project-based learning
- Problem-based learning
- Stations/centers
- Think-Tac-Toes
- Tiered activities/assignments
- Tiered products
- Varying organizers for instructions

Lo-Prep Differentiations

- Choice of books or activities
- Cubing activities
- Exploration by interest
- Flexible grouping
- Goal setting with students
- Jigsaw
- Mini workshops to re-teach or extend skills
- Open-ended activities
- Think-Pair-Share
- Reading buddies
- Varied journal prompts
- Varied supplemental materials

• additional time for skill mastery
• preview of content, concepts, and vocabulary
• behavior management plan
• have student repeat directions to check for understanding
• teacher initiated weekly assignment sheet
• assistive technology
• check work frequently for understanding
• secure attention before giving instruction/directions
• multi-sensory presentation
• preferential seating
• Reduced/shortened written assignments
• printed copy of board work/notes provided
• peer tutoring

• testing with counselor

- · printed copy of board work/notes provided
- · additional time for skill mastery
- assistive technology
- · behavior management plan
- Center-Based Instruction
- · check work frequently for understanding
- · computer or electronic device utilizes
- · extended time on tests/ quizzes
- · have student repeat directions to check for understanding
- · highlighted text visual presentation
- modified assignment format
- · modified test content
- · modified test format
- · modified test length
- multi-sensory presentation
- multiple test sessions
- · preferential seating
- · preview of content, concepts, and vocabulary
- Provide modifications as dictated in the student's IEP/504 plan
- reduced/shortened reading assignments
- Reduced/shortened written assignments
- · secure attention before giving instruction/directions
- shortened assignments
- · student working with an assigned partner
- · teacher initiated weekly assignment sheet
- Use open book, study guides, test prototypes

English Language Learning (ELL)

- using videos, illustrations, pictures, and drawings to explain or clarify
- teaching key aspects of a topic. Eliminate nonessential information
- having peers take notes or providing a copy of the teacher's notes
- providing study guides

- allowing students to correct errors (looking for understanding)
- reducing or omitting lengthy outside reading assignments
- allowing products (projects, timelines, demonstrations, models, drawings, dioramas, poster boards, charts, graphs, slide shows, videos, etc.) to demonstrate student's learning;
- provide an interpreter
- translate study guides

- teaching key aspects of a topic. Eliminate nonessential information
- · using videos, illustrations, pictures, and drawings to explain or clarif
- allowing products (projects, timelines, demonstrations, models, drawings, dioramas, poster boards, charts, graphs, slide shows, videos, etc.) to demonstrate student's learning;
- · allowing students to correct errors (looking for understanding)
- allowing the use of note cards or open-book during testing
- · decreasing the amount of workpresented or required
- having peers take notes or providing a copy of the teacher's notes
- modifying tests to reflect selected objectives
- providing study guides
- reducing or omitting lengthy outside reading assignments
- reducing the number of answer choices on a multiple choice test
- · tutoring by peers
- using computer word processing spell check and grammar check features
- using true/false, matching, or fill in the blank tests in lieu of essay tests

At Risk

- decreasing the amount of work presented or required
- using videos, illustrations, pictures, and drawings to explain or clarify
- tutoring by peers
- having peers take notes or providing a copy of the teacher's notes
- providing study guides
- allowing students to correct errors (looking for understanding)
- marking student's correct and acceptable work, not the mistakes
- reducing or omitting lengthy outside reading assignments
- allowing products (projects, timelines, demonstrations, models, drawings, dioramas, poster boards, charts, graphs, slide shows, videos, etc.) to demonstrate student's learning
- modifying tests to reflect selected objectives
- allowing the use of note cards or open-book during testing
- communication with counselor, parent/guardians in reference to the lesson.
- after school project/specific tutoring

- extra one-on-one class time relating to Elements of Art/Principles of Design.
- allowing students to correct errors (looking for understanding)
- teaching key aspects of a topic. Eliminate nonessential information
- allowing products (projects, timelines, demonstrations, models, drawings, dioramas, poster boards, charts, graphs, slide shows, videos, etc.) to demonstrate student's learning
- allowing students to select from given choices
- allowing the use of note cards or open-book during testing
- collaborating (general education teacher and specialist) to modify vocabulary, omit or modify items to reflect objectives for the student, eliminate sections of the test, and determine how the grade will be determined prior to giving the test.
- decreasing the amount of workpresented or required
- · having peers take notes or providing a copy of the teacher's notes
- marking students' correct and acceptable work, not the mistakes
- modifying tests to reflect selected objectives
- providing study guides
- · reducing or omitting lengthy outside reading assignments
- reducing the number of answer choices on a multiple choice test
- tutoring by peers
- · using authentic assessments with real-life problem-solving
- · using true/false, matching, or fill in the blank tests in lieu of essay tests
- using videos, illustrations, pictures, and drawings to explain or clarify

Talented and Gifted Learning (T&G)

- Create a blog or social media page about their unit
- Debate issues with research to support arguments
- Complete activities aligned with above grade level text using Benchmark results
- Advanced problem-solving
- Above grade level placement option for qualified students
- Higher order, critical & creative thinking skills, and discovery
- Flexible skill grouping within a class or across grade level for rigor
- Teacher-selected instructional strategies that are focused to provide challenge, engagement, and growth opportunities
- Multi-disciplinary unit and/or project
- Allow students to work at a faster pace
- Communicating with parent/guardian regarding after school classes
- Communicating with parent/guardian regarding college opportunities
- Offering after school art experiences
- Above grade level placement option for qualified students
- Advanced problem-solving
- Allow students to work at a faster pace

- Cluster grouping
- Complete activities aligned with above grade level text using Benchmark results
- Create a blog or social media page about their unit
- Create a plan to solve an issue presented in the class or in a text
- Debate issues with research to support arguments
- Flexible skill grouping within a class or across grade level for rigor
- Higher order, critical & creative thinking skills, and discovery
- Multi-disciplinary unit and/or project
- Teacher-selected instructional strategies that are focused to provide challenge, engagement, and growth opportunities
- Utilize exploratory connections to higher-grade concepts
- Utilize project-based learning for greater depth of knowledge

Sample Lesson	
Jsing the template below, please develop a Sample Lesson for the first unit only.	
Jnit Name:	
NJSLS:	
nterdisciplinary Connection:	
Statement of Objective:	
Anticipatory Set/Do Now:	
earning Activity:	
Student Assessment/CFU's:	
Materials:	
21st Century Themes and Skills:	
Differentiation/Modifications:	
ntegration of Technology:	