*Unit 1 - ELEMENTS OF ART, PRINCIPLES OF DESIGN

Content Area: Art

Course(s): Advanced Art

Time Period:

Length: **50 days** Status: **Published**

Title Section

Department of Curriculum and Instruction



Belleville Public Schools

Curriculum Guide

ADVANCED ART Grades 10, 11, 12

ELEMENTS OF ART, PRINCIPLES OF DESIGN

Belleville Board of Education

102 Passaic Avenue

Belleville, NJ 07109

Prepared by: CHRISTINE DRISKILL

Dr. Richard Tomko, Ph.D., M.J., Superintendent of Schools

Ms. LucyAnn Demikoff, Director of Curriculum and Instruction K-12

Ms. Nicole Shanklin, Director of Elementary Education K-8, ESL Coordinator K-12

Mr. George Droste, Director of Secondary Education

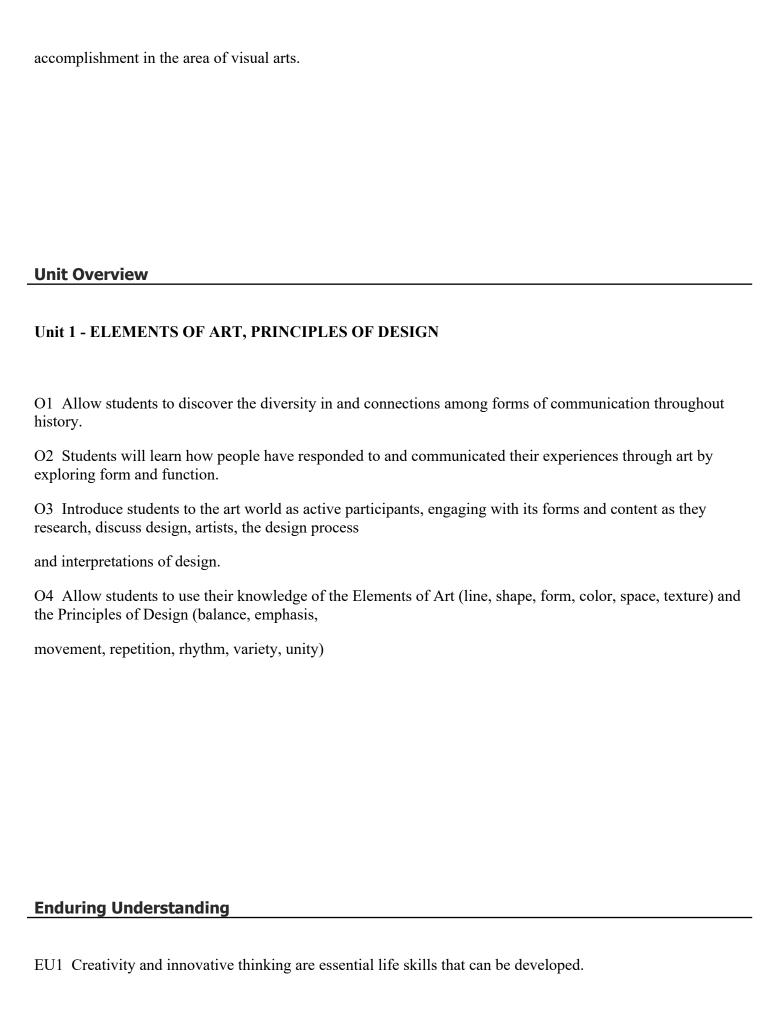
Board Approved: September 23, 2019

Art educators are responsible for creating effective and creative lessons designed to accommodate all learning levels for all students in our district while also addressing the NJSLS for the State of New Jersey. Interdisciplinary connections are achieved and noted where applicable. Art history and cultural connections are included as well. NJSLS are also included and noted in each section.

Areas of content include the *Elements of Art*: color, value, shape, form, space, line, and texture. Another main focus is made on the *Principles of Design*, which are: balance, unity, directional movement, focal point, variety, rhythm, proportion and emphasis. There are many basic concepts that underlie the field of design. They are often categorized differently depending on philosophy or teaching methodology. Other variations may include: dominance, harmony, contrast, repetition, gradation, and functionality. The principles can also be broken down into more specifics such as: symmetrical and asymmetrical; similarity, proximity and alignment; positive and negative space; rule or thirds; visual center; typography; closure; continuance; contrast or opposition - the list goes on...

The purpose of guide is to present a sequential plan in the area of Fine Arts Lessons. This visual based curriculum includes lessons in creating, exploring, and critiquing, as well as historical and cultural aspects of the artistic eras. Each lesson is designed to allow students to use learned methods and skills, explore new mediums, embrace their personal creativity and self expression, research art history, participate in critiques, and help students find their soul connection to their art work and teach them to believe in themselves and all their mind and individual creativity has to offer.

This curriculum guide should be revised as specified to meet the standards and provide optimal educational opportunities. Modifications or adaptations can be utilized to promote differentiated learning for all students. This visual arts curriculum accommodates and empowers a multitude of learning styles and abilities. The sequential format of skill-building lessons will provide the basis for continuity, understanding and



- EU2 Artists and designers experiment with forms, structures, materials, concepts, media, and art-making approaches.
- EU3 Artists and designers develop excellence through practice and constructive critique, reflecting on, revising, and refining
- EU4 Objects, artifacts, and artworks collected, preserved, or presented either by artists, museum, or other venues communicate
- meaning and a record of social, cultural, and political experiences resulting in the cultivating of appreciation and understanding.
- EU5 Visual imagery influences understand of and responses to the world.
- EU6 Through art making, people make meaning by investigating and developing awareness of perceptions, knowledge, and

experiences.

- EU7 A lighter area placed next to a darker area will create a separation. Drawing a line is not necessary.
- EU8 The Elements of Art are line, shape, form, space, value, color, and texture. They are the building blocks of visual works of art.

They allow us to analyze, appreciate, create and present art.

EU9 The Principles of Design are pattern, emphasis, unity, balance, contrast, rhythm & movement. They organize the Elements in

a work of art.

Essential Questions

- EQ1 What conditions, attitudes, and behaviors support creativity and innovative thinking?
- EQ2 How do artist work?
- EQ3 What role does persistence play?
- EQ4 What is an art museum?
- EQ5 What is an image?
- EQ6 How does engaging in creating art enrich people's lives?

EQ/ How does tollarity (value) create edges of objects?
EQ8 What are the Elements of Art?
EQ9 What are the Principles of Design.
Exit Skills
By the end of Unit 1:
By the cha of olic 1.
Constitute
Creating:
 Use multiple approaches to begin creative endeavors. Shape an artistic investigation of an aspect of present-day life using a contemporary practice of art or
design.
 Engage in making a work of art or design without having a preconceived plan. Explain how traditional and nontraditional materials may impact human health and the environment
 and demonstrate safe handling of materials, tools and equipment. Apply relevant criteria from traditional and contemporary cultural contexts to examine, reflect on, and
plan revisions for works of art and design in progress.
Presenting:
 Analyze, select, and curate artifacts and/or artworks for presentation and preservation.
 Analyze and evaluate the reasons and ways an exhibition is presented.
• Analyze and describe the impact that an exhibition or collection has on personal awareness of social,

cultural, or political beliefs and understandings.

Responding

- Hypothesize ways in which art influences perception and understanding of human experiences.
- Analyze how one's understanding of the world is affected by experiencing visual imagery.
- Interpret an artwork or collection of works, supported by relevant and sufficient evidence found in the work and its various contexts.
- Establish relevant criteria in order to evaluate a work of art or collection of works.

Connecting

- Document the process of developing ideas from early stages to fully elaborated ideas.
- Describe how knowledge of culture, traditions, and history may influence personal responses to art.

New Jersey Student Learning Standards (NJSLS-S)

VPA.1.1.12	All students will demonstrate an understanding of the elements and principles that govern the creation of works of art in dance, music, theatre, and visual art.
VPA.1.1.12.D.1	Distinguish innovative applications of the elements of art and principles of design in visual artworks from diverse cultural perspectives and identify specific cross-cultural themes.
VPA.1.1.12.D.CS1	Common themes exist in artwork from a variety of cultures across time and are communicated through metaphor, symbolism, and allegory.
VPA.1.2.12	All students will understand the role, development, and influence of the arts throughout history and across cultures.
VPA.1.2.12.A.1	Determine how dance, music, theatre, and visual art have influenced world cultures throughout history.
VPA.1.2.12.A.2	Justify the impact of innovations in the arts (e.g., the availability of music online) on societal norms and habits of mind in various historical eras.
VPA.1.2.12.A.CS1	Cultural and historical events impact art-making as well as how audiences respond to

	works of art.
VPA.1.2.12.A.CS2	Access to the arts has a positive influence on the quality of an individual's lifelong learning, personal expression, and contributions to community and global citizenship.
VPA.1.3.12	All students will synthesize those skills, media, methods, and technologies appropriate to creating, performing, and/or presenting works of art in dance, music, theatre, and visual art.
VPA.1.3.12.C.2	Create and evaluate performances by citing evidence of specific physical choices, sustained vocal technique, and clearly motivated actions.
VPA.1.3.12.C.CS2	Presentation of believable, multidimensional characters in scripted and improvised performances requires application of specific physical choices, sustained vocal technique, and clearly motivated actions.
VPA.1.3.12.D.4	Analyze the syntax and compositional and stylistic principles of two- and three-dimensional artworks in multiple art media (including computer-assisted artwork), and interpret themes and symbols suggested by the artworks.
VPA.1.3.12.D.CS4	Artists interpret/render themes using traditional art media and methodologies as well as new art media and methodologies.
VPA.1.4.12	All students will demonstrate and apply an understanding of arts philosophies, judgment, and analysis to works of art in dance, music, theatre, and visual art.
VPA.1.4.12.A.1	Use contextual clues to differentiate between unique and common properties and to discern the cultural implications of works of dance, music, theatre, and visual art.
VPA.1.4.12.A.2	Speculate on the artist's intent, using discipline-specific arts terminology and citing embedded clues to substantiate the hypothesis.
VPA.1.4.12.A.CS1	Recognition of fundamental elements within various arts disciplines (dance, music, theatre, and visual art) is dependent on the ability to decipher cultural implications embedded in artworks.
VPA.1.4.12.A.CS2	Contextual clues within artworks often reveal artistic intent, enabling the viewer to hypothesize the artist's concept.
VPA.1.4.12.B	Critique Methodologies
VPA.1.4.12.B.1	Formulate criteria for arts evaluation using the principles of positive critique and observation of the elements of art and principles of design, and use the criteria to evaluate works of dance, music, theatre, visual, and multimedia artwork from diverse cultural contexts and historical eras.
VPA.1.4.12.B.CS1	Archetypal subject matter exists in all cultures and is embodied in the formal and informal aspects of art.

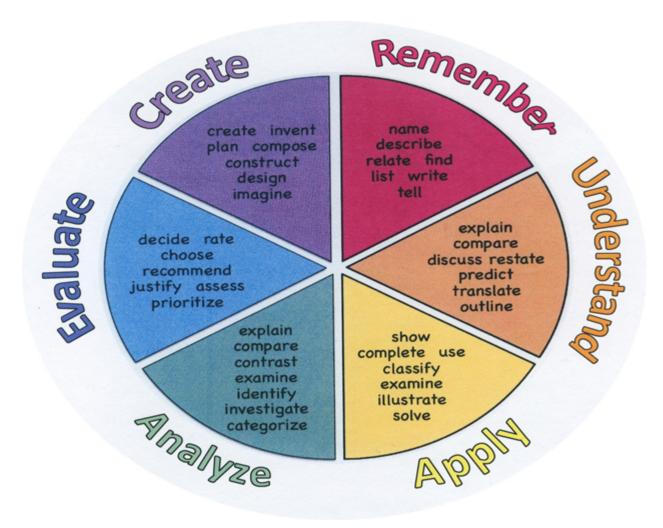
Learning Objectives

- Identify basic problem solving.
- Incorporate correct vocabulary for use in formal analysis of art.
- Exhibit proper tool safety.
- Demonstrate knowledge of color theory.
- Integrate value in both gray-scale and color.
- Illustrate transparency in watercolors.
- Understand the difference between landscape, still life, and portrait.
- Demonstrate how to enlarge artwork in proportion.
- Design foreground, middle ground, and background in compositions.

• Devise various paths that effectively use Elements of Art and Principles of Design in works of art.

Action Verbs: Below are examples of action verbs associated with each level of the Revised Bloom's Taxonomy.

Remember	Understand	Apply	Analyze	Evaluate	Create
Choose	Classify	Choose	Categorize	Appraise	Combine
Describe	Defend	Dramatize	Classify	Judge	Compose
Define	Demonstrate	Explain	Compare	Criticize	Construct
Label	Distinguish	Generalize	Differentiate	Defend	Design
List	Explain	Judge	Distinguish	Compare	Develop
Locate	Express	Organize	Identify	Assess	Formulate
Match	Extend	Paint	Infer	Conclude	Hypothesize
Memorize	Give Examples	Prepare	Point out	Contrast	Invent
Name	Illustrate	Produce	Select	Critique	Make
Omit	Indicate	Select	Subdivide	Determine	Originate
Recite	Interrelate	Show	Survey	Grade	Organize
Select	Interpret	Sketch	Arrange	Justify	Plan
State	Infer	Solve	Breakdown	Measure	Produce
Count	Match	Use	Combine	Rank	Role Play
Draw	Paraphrase	Add	Detect	Rate	Drive
Outline	Represent	Calculate	Diagram	Support	Devise
Point	Restate	Change	Discriminate	Test	Generate
Quote	Rewrite	Classify	Illustrate		Integrate
Recall	Select	Complete	Outline		Prescribe
Recognize	Show	Compute	Point out		Propose
Repeat	Summarize	Discover	Separate		Reconstruct
Reproduce	Tell	Divide			Revise
	Translate	Examine			Rewrite
	Associate	Graph			Transform
	Compute	Interpolate			
	Convert	Manipulate			
	Discuss	Modify			
	Estimate	Operate			
	Extrapolate	Subtract			
	Generalize				
	Predict				



Suggested Activities & Best Practices

Examples of Suggested Activities:

- Read ScholasticArt magazine Visual Culture: Art, Graphic Design, and Emoji
- Create value scales using watercolors
- Use Quizlet to review appropriate vocabulary words for the unit.

Assessment Evidence - Checking for Understanding (CFU)

- * Sketchbooks/Journals (formative assessment)
- * Individual critiques (formative assessment)
- * Group critiques (alternative assessment)
- * Admit tickets (formative assessment)
- * Exit Tickets (formative assessment)
- * Study Guides (formative assessment)
- * Teacher Daily Observations (formative assessment)
- * Summary Questions (summative assessment)
- * Cooperative structured learning activities (formative assessment)
- * Do-Now Activities (formative assessment)
- * Portfolio Review (summative assessment)
 - Admit Tickets
- Anticipation Guide
- Common Benchmarks
- Compare & Contrast
- Create a Multimedia Poster
- DBQ's
- Define
- Describe
- Evaluate
- Evaluation rubrics
- Exit Tickets
- Explaining
- Fist- to-Five or Thumb-Ometer
- Illustration
- Journals

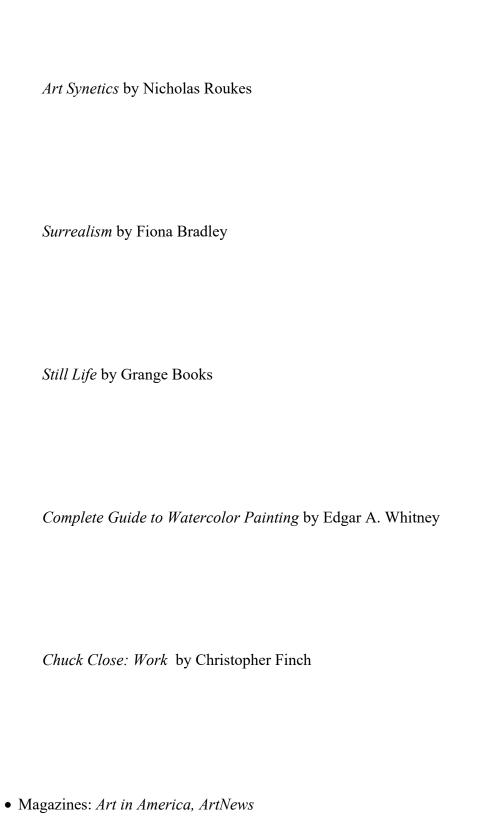
- KWL Chart
- Learning Center Activities
- Multimedia Reports
- Newspaper Headline
- Outline
- Question Stems
- Quickwrite
- Quizzes
- Red Light, Green Light
- Self- assessments
- Socratic Seminar
- Study Guide
- Surveys
- Teacher Observation Checklist
- Think, Pair, Share
- Think, Write, Pair, Share
- Top 10 List
- Unit review/Test prep
- Unit tests
- Web-Based Assessments
- Written Reports

Primary Resources & Materials

• Books: Principles of Two-Dimensional Design by Wucius Wong

Art Fundamentals by Ocvirk, Bone, Stinson, Wigg

Design: Elements and Principles by Dorothea Malcom



* Hand-outs on Elements and Principles, shading/value studies, facial proportions * PowerPoint presentations of examples/student work * Historical and contemporary references such as Cezanne, Monet, Gauguin, Matisse, Dali, Frazetta, Parish, Chuck Close, David Cooke, Amy Shook, Elaine Bolz * Museum/Gallery visits * Visiting artists * College/trade/technical school visits Technology Infusion Examples could include: Online museum/gallery sites: ex.-Museum of Modern Art, www.moma.org Pinterest such as www.pinterest.com/msdriskill/

Ancillary Resources

Classroom and artist blogs

Aurasma and other altered realities

Google cultural institute

Art critiques on social media

Ipad apps such as Adobe Sketch

QR codes

Quizlet for studying appropriate vocabulary lists

Kahoot

Win 8.1 Apps/Tools Pedagogy Wheel **Podcasts** Photostory 3 Kid Story Builder Music Maker Jam Paint A Story Office 365 MS PowerPoint **Activities** Stack 'Em Up Blog Journal NgSquared Numbers Diagraming Physamajig Bing Search Documenting Mind mapping Xylophone 8 Commenting Action Verbs Word processing Recognise Social Networkin Describe Identify Recounting Design Construct Infer Retrieve Wikipedia Match Locate Skydrive List Manipulate Rate Lync Drawing Blogging Demo Use Opinion SkyMap Teach Record Diagraming Commenting Critique Evaluate Animating Voting Skype Share Draw Collaborate Journals Surveys Office 365 Simulate Assess Debate Quizzes Photography Puzzle Touch Survey Justify Create Deduce Movie Making Peer assessment Sequence Differentiate Construct Prioritise Easy QR Music Making Self Assessment Memorylage Examine Story Telling Debating Contrast Compare Scrapbooks Life Moments Collaging Outline Word Cloud Maker Graphing Voting Mindmapping Reading comprehension Peer Assessment Judging Spreadsheets Surveying Summarising Listening Mapping Comparing Where's Waldo? 830Mor 365 MS Excel Office 365 Ted Talks Flipboard Nova Mindmapping Record Voice Pen

Alignment to 21st Century Skills & Technology

Mastery and infusion of 21st Century Skills & Technology and their Alignment to the core content areas is essential to student learning. The core content areas include:

- English Language Arts;
- Mathematics;
- Science and Scientific Inquiry (Next Generation);
- Social Studies, including American History, World History, Geography, Government and Civics, and Economics;
- World languages;
- Technology;
- Visual and Performing Arts.

CRP.K-12.CRP2.1	Career-ready individuals readily access and use the knowledge and skills acquired through experience and education to be more productive. They make connections between abstract concepts with real-world applications, and they make correct insights about when it is appropriate to apply the use of an academic skill in a workplace situation.
CDD I/ 42 CDD4 4	

Career-ready individuals communicate thoughts, ideas, and action plans with clarity, whether using written, verbal, and/or visual methods. They communicate in the workplace with clarity and purpose to make maximum use of their own and others' time. They are excellent writers; they master conventions, word choice, and organization, and use effective tone and presentation skills to articulate ideas. They are skilled at interacting with others; they are active listeners and speak clearly and with purpose. Career-ready individuals think about the audience for their communication and prepare accordingly to ensure the desired outcome.

Career-ready individuals regularly think of ideas that solve problems in new and different ways, and they contribute those ideas in a useful and productive manner to improve their organization. They can consider unconventional ideas and suggestions as solutions to issues, tasks or problems, and they discern which ideas and suggestions will add greatest value. They seek new methods, practices, and ideas from a variety of sources and seek to apply those ideas to their own workplace. They take action on their ideas and understand how to bring innovation to an organization.

Career-ready individuals are discerning in accepting and using new information to make decisions, change practices or inform strategies. They use reliable research process to search for new information. They evaluate the validity of sources when considering the use and adoption of external information or practices in their workplace situation.

Career-ready individuals readily recognize problems in the workplace, understand the nature of the problem, and devise effective plans to solve the problem. They are aware of problems when they occur and take action quickly to address the problem; they thoughtfully investigate the root cause of the problem prior to introducing solutions. They carefully consider the options to solve the problem. Once a solution is agreed upon, they follow through to ensure the problem is solved, whether through their own actions or the actions of others.

Career-ready individuals find and maximize the productive value of existing and new

CRP.K-12.CRP4.1

CRP.K-12.CRP6.1

CRP.K-12.CRP7.1

CRP.K-12.CRP8.1

CRP.K-12.CRP11.1

	technology to accomplish workplace tasks and solve workplace problems. They are flexible and adaptive in acquiring new technology. They are proficient with ubiquitous technology applications. They understand the inherent risks-personal and organizational-of technology applications, and they take actions to prevent or mitigate these risks.
CAEP.9.2.12.C.1	Review career goals and determine steps necessary for attainment.
CAEP.9.2.12.C.2	Modify Personalized Student Learning Plans to support declared career goals.
CAEP.9.2.12.C.6	Investigate entrepreneurship opportunities as options for career planning and identify the knowledge, skills, abilities, and resources required for owning and managing a business.
CAEP.9.2.12.C.7	Examine the professional, legal, and ethical responsibilities for both employers and employees in the global workplace.
TECH.8.1.12.A.1	Create a personal digital portfolio which reflects personal and academic interests, achievements, and career aspirations by using a variety of digital tools and resources.
TECH.8.1.12.A.3	Collaborate in online courses, learning communities, social networks or virtual worlds to discuss a resolution to a problem or issue.
TECH.8.1.12.B.CS2	Create original works as a means of personal or group expression.
TECH.8.1.12.E.CS2	Locate, organize, analyze, evaluate, synthesize, and ethically use information from a variety of sources and media.
TECH.8.1.12.E.CS3	Evaluate and select information sources and digital tools based on the appropriateness for specific tasks.
TECH.8.1.12.F.CS2	Plan and manage activities to develop a solution or complete a project.
TECH.8.2.12.C.CS1	The attributes of design.

21st Century Skills/Interdisciplinary Themes

- Communication and Collaboration
- Creativity and Innovation
- Critical thinking and Problem Solving
- ICT (Information, Communications and Technology) Literacy
- Information Literacy
- Life and Career Skills
- Media Literacy

21st Century Skills

- Civic Literacy
- Environmental Literacy
- Financial, Economic, Business and Entrepreneurial Literacy
- Global Awareness
- Health Literacy

- Students will have the same subject matter but will have different outcomes.
- Progress will be the same but the product will be different.
- Guided instruction, direct instruction, group instruction.
- Assist students with IEP & 504 guidelines.
- Study guides, group and peer instruction, extended time/ test time, oral testing
- Small group instruction
- Small group assignments
- Extra time to complete assignments
- Pairing oral instruction with visuals
- Repeat directions
- Scheduled breaks
- Rephrase written directions
- Alternative formative and summative assessment
- Leveled rubrics
- Project-based learning
- Exploration by interest
- Open-ended activities

Differentiations:

- Small group instruction
- Small group assignments
- Extra time to complete assignments
- · Pairing oral instruction with visuals
- Repeat directions
- Use manipulatives
- Center-based instruction
- Token economy
- Study guides
- Teacher reads assessments allowed
- Scheduled breaks
- Rephrase written directions
- Multisensory approaches
- Additional time
- Preview vocabulary
- Preview content & concepts
- Story guides
- Behavior management plan
- · Highlight text
- Student(s) work with assigned partner
- Visual presentation
- Assistive technology
- Auditory presentations
- Large print edition
- Dictation to scribe

Small group setting

Hi-Prep Differentiations:

- Alternative formative and summative assessments
- Choice boards
- Games and tournaments
- Group investigations
- Guided Reading
- Independent research and projects
- Interest groups
- Learning contracts
- Leveled rubrics
- Literature circles
- Multiple intelligence options
- Multiple texts
- Personal agendas
- Project-based learning
- Problem-based learning
- Stations/centers
- Think-Tac-Toes
- Tiered activities/assignments
- Tiered products
- Varying organizers for instructions

Lo-Prep Differentiations

- Choice of books or activities
- Cubing activities
- Exploration by interest
- Flexible grouping
- Goal setting with students
- Jigsaw
- Mini workshops to re-teach or extend skills
- Open-ended activities
- Think-Pair-Share
- Reading buddies
- Varied journal prompts
- Varied supplemental materials

Special Education Learning (IEP's & 504's)

• additional time for skill mastery

- preview of content, concepts, and vocabulary
- behavior management plan
- have student repeat directions to check for understanding
- teacher initiated weekly assignment sheet
- assistive technology
- check work frequently for understanding
- secure attention before giving instruction/directions
- multi-sensory presentation
- preferential seating
- Reduced/shortened written assignments
- printed copy of board work/notes provided
- peer tutoring
- testing with counselor

- printed copy of board work/notes provided
- · additional time for skill mastery
- assistive technology
- behavior management plan
- Center-Based Instruction
- check work frequently for understanding
- · computer or electronic device utilizes
- extended time on tests/ quizzes
- have student repeat directions to check for understanding
- highlighted text visual presentation
- modified assignment format
- modified test content
- modified test format
- · modified test length
- multi-sensory presentation
- multiple test sessions
- · preferential seating

- preview of content, concepts, and vocabulary
- Provide modifications as dictated in the student's IEP/504 plan
- reduced/shortened reading assignments
- · Reduced/shortened written assignments
- · secure attention before giving instruction/directions
- · shortened assignments
- · student working with an assigned partner
- · teacher initiated weekly assignment sheet
- Use open book, study guides, test prototypes

English Language Learning (ELL)

- using videos, illustrations, pictures, and drawings to explain or clarify
- teaching key aspects of a topic. Eliminate nonessential information
- having peers take notes or providing a copy of the teacher's notes
- providing study guides
- allowing students to correct errors (looking for understanding)
- reducing or omitting lengthy outside reading assignments
- allowing products (projects, timelines, demonstrations, models, drawings, dioramas, poster boards, charts, graphs, slide shows, videos, etc.) to demonstrate student's learning;
- provide an interpreter
- translate study guides

- teaching key aspects of a topic. Eliminate nonessential information
- using videos, illustrations, pictures, and drawings to explain or clarif
- allowing products (projects, timelines, demonstrations, models, drawings, dioramas, poster boards, charts, graphs, slide shows, videos, etc.) to demonstrate student's learning;
- allowing students to correct errors (looking for understanding)
- allowing the use of note cards or open-book during testing
- decreasing the amount of workpresented or required
- having peers take notes or providing a copy of the teacher's notes
- modifying tests to reflect selected objectives
- · providing study guides
- · reducing or omitting lengthy outside reading assignments
- · reducing the number of answer choices on a multiple choice test
- tutoring by peers

- using computer word processing spell check and grammar check features
- · using true/false, matching, or fill in the blank tests in lieu of essay tests

At Risk

- decreasing the amount of work presented or required
- using videos, illustrations, pictures, and drawings to explain or clarify
- tutoring by peers
- having peers take notes or providing a copy of the teacher's notes
- providing study guides
- allowing students to correct errors (looking for understanding)
- marking student's correct and acceptable work, not the mistakes
- reducing or omitting lengthy outside reading assignments
- allowing products (projects, timelines, demonstrations, models, drawings, dioramas, poster boards, charts, graphs, slide shows, videos, etc.) to demonstrate student's learning
- modifying tests to reflect selected objectives
- allowing the use of note cards or open-book during testing
- communication with counselor, parent/guardians in reference to the lesson.
- after school project/specific tutoring
- extra one-on-one class time relating to Elements of Art/Principles of Design.
- allowing students to correct errors (looking for understanding)
- teaching key aspects of a topic. Eliminate nonessential information
- allowing products (projects, timelines, demonstrations, models, drawings, dioramas, poster boards, charts, graphs, slide shows, videos, etc.) to demonstrate student's learning
- allowing students to select from given choices
- allowing the use of note cards or open-book during testing
- collaborating (general education teacher and specialist) to modify vocabulary, omit or modify items to reflect objectives for the student, eliminate sections of the test, and determine how the grade will be determined prior to giving the test.
- decreasing the amount of workpresented or required
- · having peers take notes or providing a copy of the teacher's notes
- marking students' correct and acceptable work, not the mistakes
- modifying tests to reflect selected objectives
- providing study guides
- reducing or omitting lengthy outside reading assignments
- reducing the number of answer choices on a multiple choice test
- tutoring by peers
- · using authentic assessments with real-life problem-solving
- using true/false, matching, or fill in the blank tests in lieu of essay tests
- using videos, illustrations, pictures, and drawings to explain or clarify

Talented and Gifted Learning (T&G)

- Create a blog or social media page about their unit
- Debate issues with research to support arguments
- Complete activities aligned with above grade level text using Benchmark results
- Advanced problem-solving
- Above grade level placement option for qualified students
- Higher order, critical & creative thinking skills, and discovery
- Flexible skill grouping within a class or across grade level for rigor
- Teacher-selected instructional strategies that are focused to provide challenge, engagement, and growth opportunities
- Multi-disciplinary unit and/or project
- Allow students to work at a faster pace
- Communicating with parent/guardian regarding after school classes
- Communicating with parent/guardian regarding college opportiniites
- Offering after school art experiences
- Above grade level placement option for qualified students
- Advanced problem-solving
- Allow students to work at a faster pace
- Cluster grouping
- Complete activities aligned with above grade level text using Benchmark results
- · Create a blog or social media page about their unit
- Create a plan to solve an issue presented in the class or in a text
- Debate issues with research to support arguments
- · Flexible skill grouping within a class or across grade level for rigor
- Higher order, critical & creative thinking skills, and discovery
- Multi-disciplinary unit and/or project
- Teacher-selected instructional strategies that are focused to provide challenge, engagement, and growth opportunities
- Utilize exploratory connections to higher-grade concepts
- · Utilize project-based learning for greater depth of knowledge

Sample Lesson

Unit Name: Elements of Art and Principles of Design: Creating Value/Tone in Pen & Ink Renderings

NJSLS: VPA 1.1.12.D.CS2, 1.3.12.D.2, 1.4.12.A.2, 1.4.12.B.2, 1.3.12.D.1, 1.3.12.D.CS4, 1.4.12.A.3

Interdisciplinary Connection: Science: Study of insects and amphibians SCI.HS-LS4 - [Disciplinary Core Idea] - Biological Evolution: Unity and Diversity

Statement of Objective: SWDAT Proficiency in creating value/tone in pen & ink renderings by researching the physical characteristics of insects and amphibians, sketching in pencil, practicing value scales, reading informational text and sharing in group discussions and critiques.

Anticipatory Set/Do Now: We know we can create value/tone in pencil by blending. How do we create it if using pen & ink? What are your daily goals? How will you determine you met your goals for the week?

Learning Activity: Discussion on pen & ink technique of stipple while viewing examples. Demonstration of proper technique. Student practice in creating value scales. Student research and sketching, choosing an insect or amphibian. Design and create an animal realistically using pen & ink techniques.

Student Assessment/CFU's: Class Participation/Discussion, Group Work, Teacher Observation, test/quiz, Project rubrics, critiques.

Materials: Books and hand-outs on various insects and amphibians, 12x18 white paper, pencils, erasers, extrafine point pens

21st Century Themes and Skills: Communication and Collaboration, Creativity and Innovation, Critical Thinking and Problem Solving, Information Literacy,

Media Literacy

Differentiation/Modifications: Added time to complete assignments, Independent research and projects, Modified expectations for task completion, Project-based learning, Reinforcing on-task behaviors and skill acquisition, repeat directions as needed.

Integration of Technology: Google Classroom, Access to internet for image references, Pinterest boards, Aurasma app for smartphones for altered reality.