Unit 4: December- State Board Drills/The Salon Business Copied from: Cosmetology 3, Copied on: 02/21/22

Content Area: CTE

Course(s): Cosmetology 3
Time Period: December

Length: 15 days & Grade 12

Status: Published

Title Section

Department of Curriculum and Instruction



Belleville Public Schools

Curriculum Guide

Cosmetology 3, GRADE 12

2019-2020 Unit 4-December- State Board Drills/The Salon Business

Belleville Board of Education

102 Passaic Avenue

Belleville, NJ 07109

Prepared by: Cosmetology Teacher, Jenna, Constantino

Dr. Richard Tomko, Ph.D., M.J., Superintendent of Schools

Ms. LucyAnn Demikoff, Director of Curriculum and Instruction K-12

Ms. Nicole Shanklin, Director of Elementary Education K-8, ESL Coordinator K-12

Mr. George Droste, Director of Secondary Education

Board Approved: September 23, 2019

Unit Overview

Month: December

Shop

Hair coloring applications

Permanent waving

Roller curls

Comb out techniques

Pin curls

Finger waving

Manicuring/hand/arm massage

Pedicuring

Hair and scalp treatments

Shampooing

Blow dry styling
Facial treatments and makeup application
Customer release cards
Cash register skills
Client appointments
Client information cards
Shaving
Removal of superfluous hair – temporary methods (eyebrow tweezing and lip waxing)
Up do hairstyling
Chemical hair relaxing
Theory
Braiding and Braid Extensions
Wigs and Hair Addition
Chemical Texture Services
Enduring Understanding
This is an Enduring Understanding
Students will learn all the necessary skills needed to work proessionally in the cosmetology industry.

This is an Essential Question

Have the students learned the necessary, professional skills necessary to prepare themselves for the state licensing exam?

Are the students prepared to work as a professional cosmetologist in the industry?

Essential Questions

Essential Questions:

Each month's skills and essential questions are reinforced, along with adding new skills.

Each month's skills and essential questions are reinforced, along with adding new skills.

Up do hairstyling

Can the learner style the hair for special occasions?

Chemical hair relaxing

Is the learner able to analyze the different textures of hair?

Is the learner able to demonstrate the safety procedures involved in straightening the hair with chemicals?

Is the learner able to describe the different chemicals for hair straightening?

Is the learner able to prepare for a chemical relaxing procedure?

Is the learner able to explain the implements and products used in the procedure?

Is the learner able to demonstrate the procedure?

Braiding and Braid Extensions

Is the learner able to explain how to prepare for hair braiding?

Wigs and Hair Additions

Is the learner able to explain the difference between human hair and synthetic hair?

Is the learner able to describe several types of hair pieces and their uses?

Is the learner able to explain the different methods of attaching hair extension?

Chemical Texture Services

Is the learner able to explain the structure and purpose of each of the hair's layers?
Is the learner able to explain the chemical actions that take place during permanent waving?
Is the learner able to explain the different types of perms and the neutralization process?
Is the learner able to describe a thio relaxer and a hydroxide relaxer?
Is the learner able to describe cur re- forming and what it is best used for?
Exit Skills For Example:
By the end of Unit 4 Students should be able to
Understand State Board rules and regulations on topics taught in the unit
active class participation, successful questions, note taking, study skills, and performance in shop and theory
class. Completion of all shop assignments on manikins or peers.
Shop
Hair coloring applications
Permanent waving
Roller curls
Comb out techniques
Pin curls
Finger waving
Manicuring/hand/arm massage
Pedicuring
Hair and scalp treatments
Shampooing
Blow dry styling

Facial treatments and makeup application

Customer release cards – how to complete

Cash register skills- how to operate

Client appointments- properly book all appointments

Client information cards- accurate records, procedures, and chemical applications

Shaving- complete process

Removal of superfluous hair – temporary methods (eyebrow tweezing and lip waxing)

Up do hairstyling

Chemical hair relaxing

Theory- complete chapters

Braiding and Braid Extensions

Wigs and Hair Additions

Chemical Texture Services

New Jersey Student Learning Standards (NJSLS)

12.9.3.HU	Human Services
	Evaluate principles of planning, development, implementation and evaluation to accomplish long-range goals in the human services.
	Evaluate the role of the family, community and human services in society and the economy.
12.9.3.HU.3	Use effective communication with human services clients and their families.
12.9.3.HU.4	Demonstrate ethical and legal conduct in human services settings.
12.9.3.HU.5	Evaluate career opportunities in each of the Human Services Career Pathways.
	Explain how human development principles enhance the wellbeing of individuals and families.
12.9.3.MK	Marketing
12.9.3.HU-CSM	Consumer Services

12.9.3.HU-CSM.1	Summarize necessary credentials, licensures or state-specific requirements to prepare for a career in consumer services.
12.9.3.HU-CSM.2	Communicate product or equipment features that meet the needs of clients and consumers.
12.9.3.HU-CSM.3	Make consumer services recommendations meeting the needs of clients or customers.
12.9.3.HU-CSM.4	Analyze financial/economic situations when making recommendations about consumer services.
12.9.3.HU-CSM.7	Demonstrate knowledge of ethical and legal responsibilities associated with providing consumer services.
12.9.3.HU-PC	Personal Care Services
12.9.3.HU-PC.1	Analyze basic principles of biology, chemistry and human anatomy for safe and effective utilization and selection of personal care products and services.
12.9.3.HU-PC.2	Evaluate an individualized personal care plan that reflects client preferences, needs and interests for a course of treatment/action.
12.9.3.HU-PC.3	Utilize data and information to maintain electronic records of client services and make recommendations for personal care services.
12.9.3.HU-PC.4	Demonstrate policies and procedures to achieve a safe and healthy environment for personal care services.
12.9.3.HU-PC.5	Develop organizational policies, procedures and regulations that establish personal care organization priorities, accomplish the mission, and provide high-quality service to a diverse set of clients and families.
12.9.3.HU-PC.6	Identify personal care business opportunities enhanced by community involvement, self-improvement and current trends.

Interdisciplinary Connections

LA.K-12.NJSLSA.R Reading

Craft and Structure

Integration of Knowledge and Ideas

LA.K-12.NJSLSA.W

Research to Build and Present Knowledge

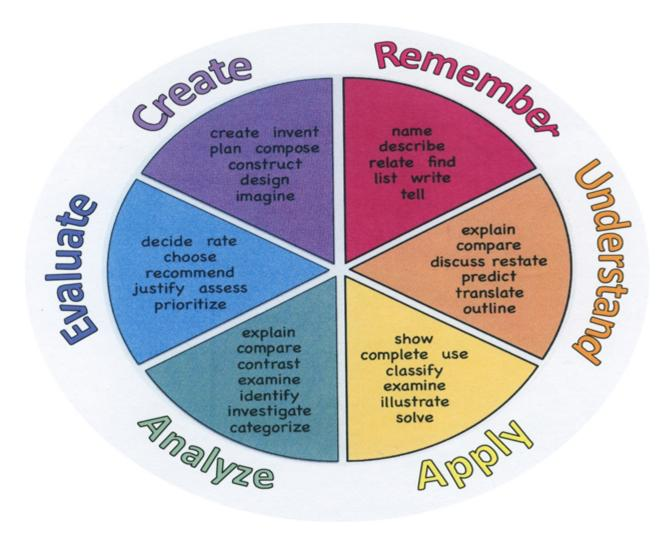
Numbers and Number Systems

Quantities.

Learning ObjectivesSWDAT understand and expedite all state board rules and regulations as they complete assignments given by the teacher. Students will continue to develop time management skills and professional skills to prepare for client and the professional salon experience. (Topics are covered under skills)

Action Verbs: Below are examples of action verbs associated with each level of the Revised Bloom's Taxonomy.

Remember	Understand	Apply	Analyze	Evaluate	Create
Choose	Classify	Choose	Categorize	Appraise	Combine
Describe	Defend	Dramatize	Classify	Judge	Compose
Define	Demonstrate	Explain	Compare	Criticize	Construct
Label	Distinguish	Generalize	Differentiate	Defend	Design
List	Explain	Judge	Distinguish	Compare	Develop
Locate	Express	Organize	Identify	Assess	Formulate
Match	Extend	Paint	Infer	Conclude	Hypothesize
Memorize	Give Examples	Prepare	Point out	Contrast	Invent
Name	Illustrate	Produce	Select	Critique	Make
Omit	Indicate	Select	Subdivide	Determine	Originate
Recite	Interrelate	Show	Survey	Grade	Organize
Select	Interpret	Sketch	Arrange	Justify	Plan
State	Infer	Solve	Breakdown	Measure	Produce
Count	Match	Use	Combine	Rank	Role Play
Draw	Paraphrase	Add	Detect	Rate	Drive
Outline	Represent	Calculate	Diagram	Support	Devise
Point	Restate	Change	Discriminate	Test	Generate
Quote	Rewrite	Classify	Illustrate		Integrate
Recall	Select	Complete	Outline		Prescribe
Recognize	Show	Compute	Point out		Propose
Repeat	Summarize	Discover	Separate		Reconstruct
Reproduce	Tell	Divide			Revise
	Translate	Examine			Rewrite
	Associate	Graph			Transform
	Compute	Interpolate			
	Convert	Manipulate			
	Discuss	Modify			
	Estimate	Operate			
	Extrapolate	Subtract			
	Generalize				
	Predict				



Suggested Activities & Best Practices

Activities:

Chapter worksheets, textbook activities, vocabulary, diagrams, videos, procedures, workbooks, review tests, manikins and shop materials, peer collaboration with shop assignments, stateboard procedure cards, google classroom, exit tickets pertaining to sanitation, decontamination, shampooing, conditioning, haircutting etc.

Active participation in class discussions

Successful questions/ note taking

Critical thinking questions (according to bloom's taxonomy)

Complete class room jobs for management purposes Practice shop safety (sterilizers, chemicals, SDS) Complete hands on assignments with partners or on manikins. (follow guidelines from New Jersey Consumer Affairs for Cosmetology and Hairstyling) Chapter worksheets Theory and practical workbooks on chapters Situational problems for the cosmetology student Milady U online Licensing Prep- chapter review tests Tests & quizzes Quarterly exams---decontamination Complete hands on assignments with partners or on manikins. (follow guidelines from New Jersey Consumer Affairs for Cosmetology and Hairstyling) Tests & quizzes Chapter review questions Worksheets Workbooks Shop management Safety precautions

Assessment Evidence - Checking for Understanding (CFU)

Exit tickets for the purpose of checking for understanding, for example explaining the facial manipulations, hair and scalp manipulation, and sanitation procedures.-formative assessment

Practical and written quizes on facial products and manipulations to be certain students understand material taught by the teacher.

For example, teacher will give topics to students and students will create their own study guides prior to tests.alternate assessment

Complete hands on assignments with partners or on manikins. (follow guidelines from New Jersey Consumer Affairs for Cosmetology and Hairstyling)-summative assessment

Situational problems for the cosmetology student-benchmark assessment

- Admit Tickets
- Anticipation Guide
- Common Benchmarks
- Compare & Contrast
- Create a Multimedia Poster
- DBQ's
- Define
- Describe
- Evaluate
- Evaluation rubrics
- Exit Tickets
- Explaining
- Fist- to-Five or Thumb-Ometer
- Illustration
- Journals
- KWL Chart
- Learning Center Activities
- Multimedia Reports
- Newspaper Headline
- Outline

- Question Stems
- Quickwrite
- Quizzes
- Red Light, Green Light
- Self- assessments
- Socratic Seminar
- · Study Guide
- Surveys
- Teacher Observation Checklist
- Think, Pair, Share
- Think, Write, Pair, Share
- Top 10 List
- Unit review/Test prep
- Unit tests
- · Web-Based Assessments
- Written Reports

Primary Resources & Materials

Books from Milady publishing company, various internet websites, videos, posters, diagrams, guest speakers, information from professional businesses in the industry, evaluations/ feed back from professionals, Online licensing preparation, online resumes, job searches, online research of products, manufacturers, and companies in the industry.

Evaluation, tests, quizzes, rubrics, safety procedures, lab experiences and work, procedures/procedure cards, and student performance.

hands on materials for assignments for example, shears, rollers, brushes, pincurl clips, styling products, blow dryers, etc.

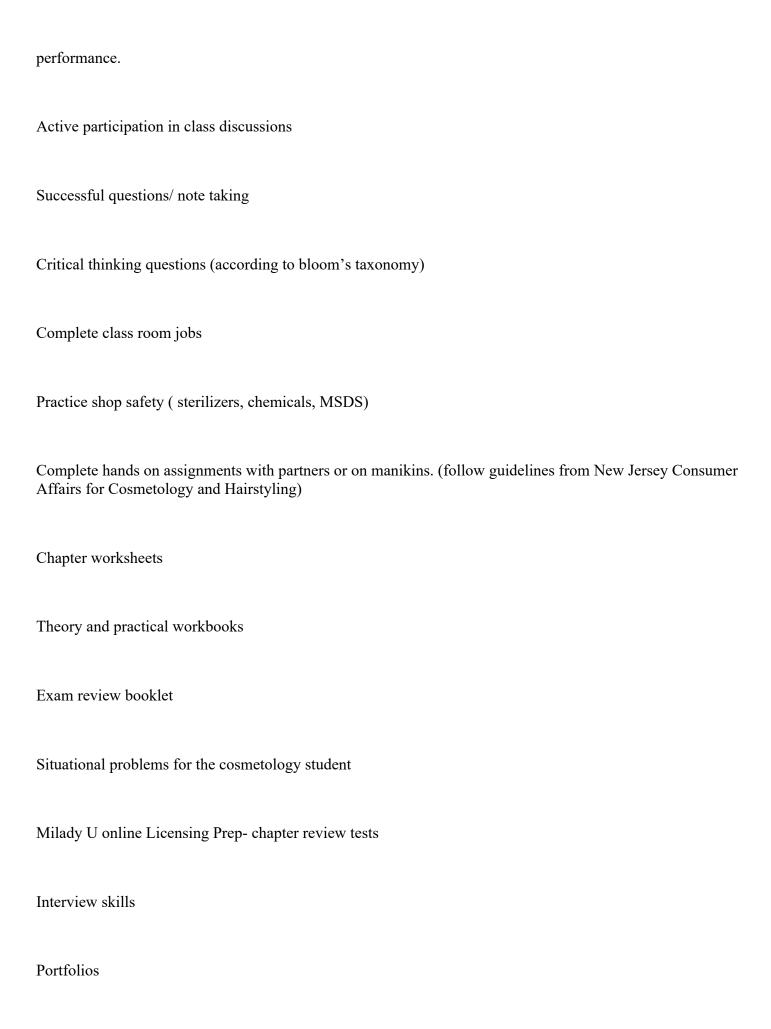
Ancillary Resources

Build an ongoing vocabulary, procedures, diagrams, videos, projects, posters, notes, outlines, hands on activities working on manikins, peers, customers

Chapter worksheets, textbook activities, vocabulary, diagrams, videos, procedures, workbooks, review tests, manikins, peer collaboration

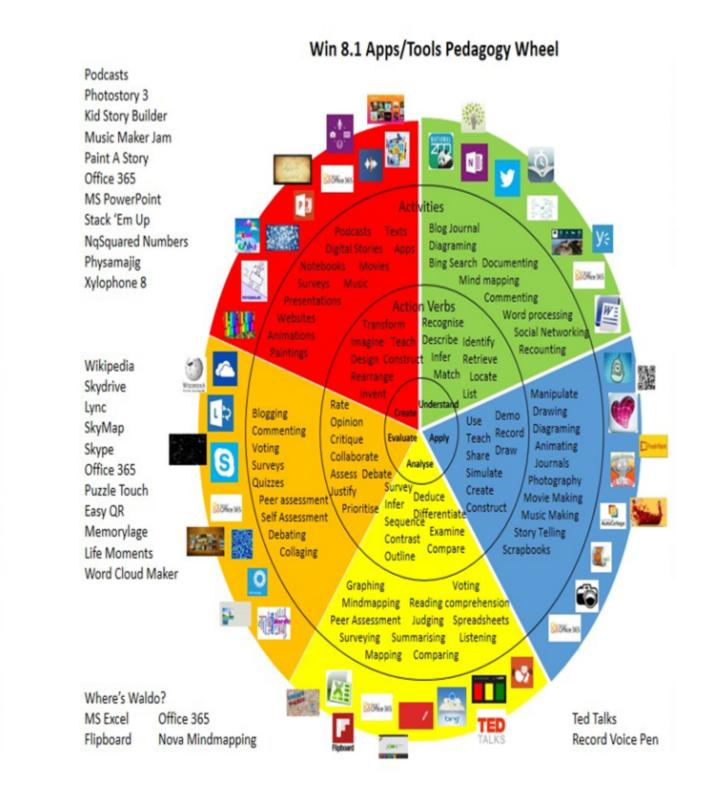
Assessments:

Evaluation, tests, quizzes, rubrics, safety procedures, lab experiences and work, procedures, and student



Resumes
Job interviews
Cover letters
Thank you notes
Release forms
Tests & quizzes
Complete hands on assignments with partners or on manikins. (follow guidelines from New Jersey Consumer Affairs for Cosmetology and Hairstyling)
Tests & quizzes
Chapter review questions
Worksheets
Shop management
Safety precautions

Technology Infusion



Originally taken from http://www.coetail.com/vzimmer/files/2013/02/iPadagogy-Wheel.001.jpg And adapted for Windows 8.1 devices by Charlotte Beckhurst @CharBeckhurst

Alignment to 21st Century Skills & Technology

Mastery and infusion of **21st Century Skills & Technology** and their Alignment to the core content areas is essential to student learning. The core content areas include:

- English Language Arts;
- Mathematics;
- Science and Scientific Inquiry (Next Generation);
- Social Studies, including American History, World History, Geography, Government and Civics, and Economics;
- World languages;
- Technology;

CRP.K-12.CRP4.1

• Visual and Performing Arts.

CRP.K-12.CRP1.1	Career-ready individuals understand the obligations and responsibilities of being a member of a community, and they demonstrate this understanding every day through their interactions with others. They are conscientious of the impacts of their decisions on others and the environment around them. They think about the near-term and long-term consequences of their actions and seek to act in ways that contribute to the betterment of their teams, families, community and workplace. They are reliable and consistent in going beyond the minimum expectation and in participating in activities that serve the greater good.
CRP.K-12.CRP2.1	Career-ready individuals readily access and use the knowledge and skills acquired through experience and education to be more productive. They make connections between abstract concepts with real-world applications, and they make correct insights about when it is appropriate to apply the use of an academic skill in a workplace situation.
CRP.K-12.CRP3.1	Career-ready individuals understand the relationship between personal health, workplace performance and personal well-being; they act on that understanding to regularly practice healthy diet, exercise and mental health activities. Career-ready individuals also take regular action to contribute to their personal financial well-being, understanding that personal financial security provides the peace of mind required to contribute more fully to

Career-ready individuals communicate thoughts, ideas, and action plans with clarity, whether using written, verbal, and/or visual methods. They communicate in the workplace with clarity and purpose to make maximum use of their own and others' time. They are excellent writers; they master conventions, word choice, and organization, and use

their own career success.

	effective tone and presentation skills to articulate ideas. They are skilled at interacting with others; they are active listeners and speak clearly and with purpose. Career-ready individuals think about the audience for their communication and prepare accordingly to ensure the desired outcome.
CRP.K-12.CRP7.1	Career-ready individuals are discerning in accepting and using new information to make decisions, change practices or inform strategies. They use reliable research process to search for new information. They evaluate the validity of sources when considering the use and adoption of external information or practices in their workplace situation.
CRP.K-12.CRP8.1	Career-ready individuals readily recognize problems in the workplace, understand the nature of the problem, and devise effective plans to solve the problem. They are aware of problems when they occur and take action quickly to address the problem; they thoughtfully investigate the root cause of the problem prior to introducing solutions. They carefully consider the options to solve the problem. Once a solution is agreed upon, they follow through to ensure the problem is solved, whether through their own actions or the actions of others.
CRP.K-12.CRP10.1	Career-ready individuals take personal ownership of their own education and career goals, and they regularly act on a plan to attain these goals. They understand their own career interests, preferences, goals, and requirements. They have perspective regarding the pathways available to them and the time, effort, experience and other requirements to pursue each, including a path of entrepreneurship. They recognize the value of each step in the education and experiential process, and they recognize that nearly all career paths require ongoing education and experience. They seek counselors, mentors, and other experts to assist in the planning and execution of career and personal goals.
CAEP.9.2.12.C	Career Preparation
CAEP.9.2.12.C.1	Review career goals and determine steps necessary for attainment.
CAEP.9.2.12.C.2	Modify Personalized Student Learning Plans to support declared career goals.
CAEP.9.2.12.C.3	Identify transferable career skills and design alternate career plans.
CAEP.9.2.12.C.4	Analyze how economic conditions and societal changes influence employment trends and future education.
CAEP.9.2.12.C.5	Research career opportunities in the United States and abroad that require knowledge of world languages and diverse cultures.
CAEP.9.2.12.C.6	Investigate entrepreneurship opportunities as options for career planning and identify the knowledge, skills, abilities, and resources required for owning and managing a business.
CAEP.9.2.12.C.7	Examine the professional, legal, and ethical responsibilities for both employers and employees in the global workplace.
CAEP.9.2.12.C.8	Assess the impact of litigation and court decisions on employment laws and practices.
CAEP.9.2.12.C.9	Analyze the correlation between personal and financial behavior and employability.
TECH.8.1.12	Educational Technology: All students will use digital tools to access, manage, evaluate, and synthesize information in order to solve problems individually and collaborate and to create and communicate knowledge.
TECH.8.1.12.B	Creativity and Innovation: Students demonstrate creative thinking, construct knowledge and develop innovative products and process using technology.
TECH.8.1.12.C	Communication and Collaboration: Students use digital media and environments to communicate and work collaboratively, including at a distance, to support individual learning and contribute to the learning of others.
TECH.8.1.12.D	Digital Citizenship: Students understand human, cultural, and societal issues related to technology and practice legal and ethical behavior.
TECH.8.1.12.E	Research and Information Fluency: Students apply digital tools to gather, evaluate, and use information.

21st Century Skills/Interdisciplinary Themes

Upon completion of this section, please remove all remaining descriptions, notes, outlines, examples and/or illustrations that are not needed or used.

Please list only the 21st Century/Interdisciplinary Themes that will be incorporated into this unit.

- · Communication and Collaboration
- Creativity and Innovation
- Critical thinking and Problem Solving
- ICT (Information, Communications and Technology) Literacy
- Information Literacy
- Life and Career Skills
- · Media Literacy

21st Century Skills

Upon completion of this section, please remove all remaining descriptions, notes, outlines, examples and/or illustrations that are not needed or used.

Please list only the **21st Century Skills** that will be incorporated into this unit.

- Civic Literacy
- Environmental Literacy
- Financial, Economic, Business and Entrepreneurial Literacy
- Global Awareness
- Health Literacy

Differentiation

Students will be able to highlight topics covered in different colors according to practical and theory topics based on the unit.

Teacher will demonstrate assignments in small groups such as proper manipultaions for facials, hair and scalp treatments.

Teacher will give study guide notes based on specific topics such as sanitation.

Differentiations:

- Small group instruction
- Small group assignments
- Extra time to complete assignments
- Pairing oral instruction with visuals
- Repeat directions
- Use manipulatives
- Center-based instruction
- Token economy
- Study guides
- Teacher reads assessments allowed
- Scheduled breaks
- Rephrase written directions
- Multisensory approaches
- Additional time
- Preview vocabulary
- Preview content & concepts
- Story guides
- Behavior management plan
- Highlight text
- Student(s) work with assigned partner
- Visual presentation
- Assistive technology
- Auditory presentations
- Large print edition
- Dictation to scribe
- Small group setting

Hi-Prep Differentiations:

- Alternative formative and summative assessments
- Choice boards
- Games and tournaments
- Group investigations
- Guided Reading
- Independent research and projects
- Interest groups
- Learning contracts
- Leveled rubrics
- Literature circles
- Multiple intelligence options
- Multiple texts
- Personal agendas
- Project-based learning
- Problem-based learning
- Stations/centers
- Think-Tac-Toes
- Tiered activities/assignments
- Tiered products
- Varying organizers for instructions

Lo-Prep Differentiations

Choice of books or activities

- Cubing activities
- Exploration by interest
- Flexible grouping
- Goal setting with students
- Jigsaw
- Mini workshops to re-teach or extend skills
- Open-ended activities
- Think-Pair-Share
- Reading buddies
- Varied journal prompts
- Varied supplemental materials

Special Education Learning (IEP's & 504's)

Please identify the **Special Education Learning** adaptations that will be employed in the unit, using the ones identified below.

A few examples for Special Education Learning are...

To teach practical lessons in small groups and model the assignment more than once for example blow dry styling.

Student will repeat the procedure on how to perform a professional blow out service and the then they will perform the service a partner.

In theory we will print out our powerpoints so the student has a copy of the notes

- printed copy of board work/notes provided
- additional time for skill mastery
- assistive technology
- behavior management plan
- Center-Based Instruction
- · check work frequently for understanding

- · computer or electronic device utilizes
- extended time on tests/ quizzes
- have student repeat directions to check for understanding
- · highlighted text visual presentation
- modified assignment format
- · modified test content
- · modified test format
- · modified test length
- · multi-sensory presentation
- multiple test sessions
- · preferential seating
- · preview of content, concepts, and vocabulary
- Provide modifications as dictated in the student's IEP/504 plan
- reduced/shortened reading assignments
- · Reduced/shortened written assignments
- · secure attention before giving instruction/directions
- shortened assignments
- student working with an assigned partner
- · teacher initiated weekly assignment sheet
- Use open book, study guides, test prototypes

English Language Learning (ELL)

Please identify the English Language Learning adaptations that will be employed in the unit, using the ones identified below.

A few examples for English Language Learners are ...

To show pictures of the assignment and the expectations, to show a manikin completed by the teacher of the assignment.

Peers will help tutor ELL students.

- teaching key aspects of a topic. Eliminate nonessential information
- using videos, illustrations, pictures, and drawings to explain or clarif
- allowing products (projects, timelines, demonstrations, models, drawings, dioramas, poster boards, charts, graphs, slide shows, videos, etc.) to demonstrate student's learning;

- allowing students to correct errors (looking for understanding)
- allowing the use of note cards or open-book during testing
- decreasing the amount of workpresented or required
- having peers take notes or providing a copy of the teacher's notes
- modifying tests to reflect selected objectives
- providing study guides
- reducing or omitting lengthy outside reading assignments
- reducing the number of answer choices on a multiple choice test
- tutoring by peers
- using computer word processing spell check and grammar check features
- using true/false, matching, or fill in the blank tests in lieu of essay tests

At Risk

Please identify Intervention Strategies that will be employed in the unit, using the ones identified below.

A few examples for Intervention Strategies ...

To teach students key topics that are on their state licensing exam. for example, continue to reinforce decontamination practices since 30% of their licensing exam is on decontamination.

Peers will help tutor students.

Peers will provide peers with key notes and outlines for the test.

- allowing students to correct errors (looking for understanding)
- teaching key aspects of a topic. Eliminate nonessential information
- allowing products (projects, timelines, demonstrations, models, drawings, dioramas, poster boards, charts, graphs, slide shows, videos, etc.) to demonstrate student's learning
- allowing students to select from given choices
- allowing the use of note cards or open-book during testing
- collaborating (general education teacher and specialist) to modify vocabulary, omit or modify items to reflect objectives for the student, eliminate sections of the test, and determine how the grade will be determined prior to giving the test.
- · decreasing the amount of workpresented or required
- having peers take notes or providing a copy of the teacher's notes
- marking students' correct and acceptable work, not the mistakes
- modifying tests to reflect selected objectives
- providing study guides
- reducing or omitting lengthy outside reading assignments
- reducing the number of answer choices on a multiple choice test
- tutoring by peers
- · using authentic assessments with real-life problem-solving

- using true/false, matching, or fill in the blank tests in lieu of essay tests
- using videos, illustrations, pictures, and drawings to explain or clarify

Talented and Gifted Learning (T&G)

Please identify the **Talented and Gifted** adaptations that will be employed in the unit, using the ones identified below.

A few examples for Talented and Gifted students are ...

To have students begin creating a portfolio of their work add pictures of finished services, add thank you cards from cleints.

Give students challenging assignments in shop and theory.

Give students the Milady situational problem solving questions that pertain to the chapter.

- Above grade level placement option for qualified students
- · Advanced problem-solving
- Allow students to work at a faster pace
- Cluster grouping
- Complete activities aligned with above grade level text using Benchmark results
- · Create a blog or social media page about their unit
- Create a plan to solve an issue presented in the class or in a text
- Debate issues with research to support arguments
- Flexible skill grouping within a class or across grade level for rigor
- Higher order, critical & creative thinking skills, and discovery
- Multi-disciplinary unit and/or project
- · Teacher-selected instructional strategies that are focused to provide challenge, engagement, and growth opportunities

Sam	ple	Lesso	n

NJSLS:

•	Utilize exploratory connections to higher-grade concepts
•	Utilize project-based learning for greater depth of knowledge
San	nple Lesson
Using	g the template below, please develop a Sample Lesson for the first unit only.
Unit	Name:

Interdisciplinary Connection:
Statement of Objective:
Anticipatory Set/Do Now:
Learning Activity:
Student Assessment/CFU's:
Materials:
21st Century Themes and Skills:
Differentiation/Modifications:
Integration of Technology: