## \*Unit 4 - Being An Artist Copied from: Drawing & Painting, Copied on: 02/21/22

Content Area: Art

Course(s): Sample Course

Time Period: **SeptOct** 

Length: 20 Days - Grades 11,12

Status: Published

#### **Title Section**

#### **Department of Curriculum and Instruction**



**Belleville Public Schools** 

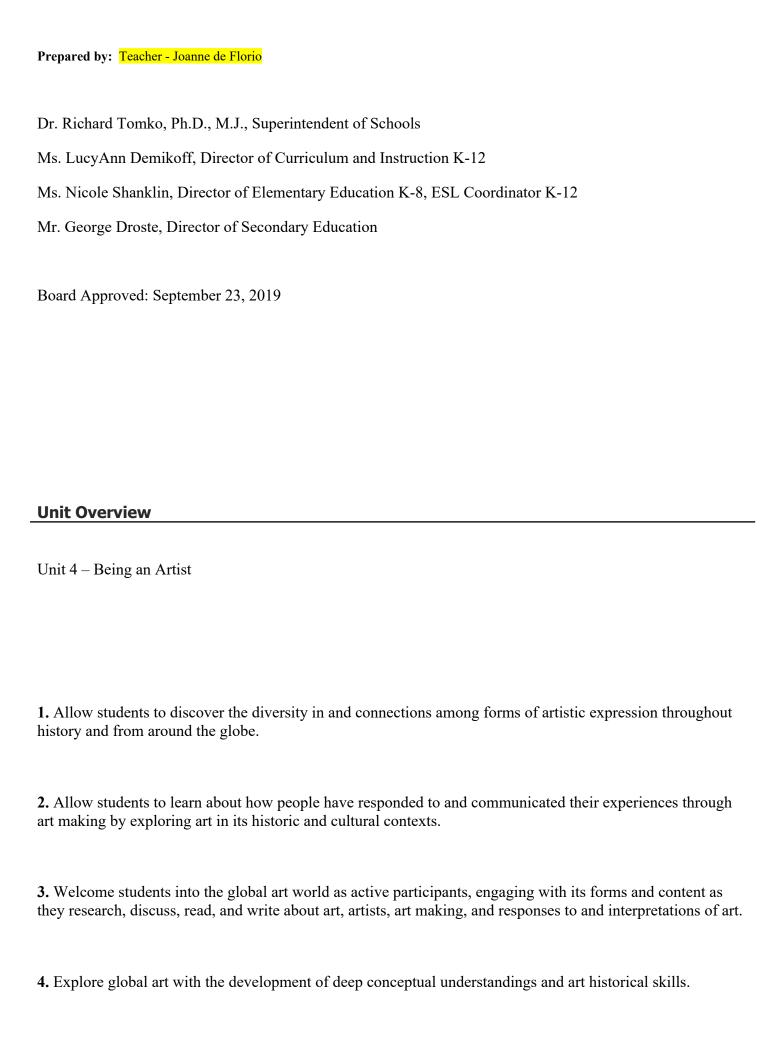
**Curriculum Guide** 

# Drawing & Painting - Grades 11,12 BEING AN ARTIST

**Belleville Board of Education** 

102 Passaic Avenue

Belleville, NJ 07109



#### **Enduring Understanding**

- 1. Artists can create change in cultural ideas.
- 2. Aesthetic knowledge fosters artistic appreciation and critical analysis.
- **3.** Aesthetic knowledge facilitates interpretation of both one's individuality and that of others.
- **4.** An artist's style is developed by constant and thorough exploration of different media and techniques.
- **5.** Artists take risks by questioning the traditional use of materials and methods.
- **6.** Artists take risks by questioning social norms and cultural traditions.
- 7. Some people choose careers in art.
- **8.** Careers in art, commercial illustration and design.

#### **Essential Questions**

- 1. How does one develop one's own aesthetic?
- **2.** What role does the artist play in society?
- **3.** What are the career options for an artist?
- **4.** What role will art play in your life?
- **6.** Why should you care about the arts?
- **5.** How do you know if you want to be an artist?
- **6.** What careers are available in the area of art?

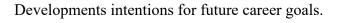
8. How do I show my growing	g knowledge of visual art?
Exit Skills	
By the end of Unit 4:	
1. All students will demonstra	ate an understanding of art career paths:
Recognize how to turn skills i	into a career. Recognize options in many career categories.
	d that there are graphic designers, photographers, musicians, painters, carpenters, all themselves and deserve to be called artists.
<b>3.</b> All students will understand cultures.	d the role, development, and influence of art throughout history and across
visual art. • Understand the role, d • Synthesize those skills	evelopment, and influence of the arts throughout history and across cultures. s, media, methods, and technologies appropriate to creating visual art. and ideas to create an aesthetic object. by tradition and change.
<b>4.</b> Interpretations of art are va	riable.
New Jersey Student Lea	rning Standards (NJSLS-S)
VPA.1.1.12.D.2	Translate literary, musical, theatrical, and dance compositions by using them as

VPA.1.1.12.D.CS2

Stimuli for the creation of artworks can come from many places, including other arts disciplines.

VPA.1.2.12.A.1	Determine how dance, music, theatre, and visual art have influenced world cultures throughout history.
VPA.1.2.12.A.2	Justify the impact of innovations in the arts (e.g., the availability of music online) on societal norms and habits of mind in various historical eras.
VPA.1.2.12.A.CS1	Cultural and historical events impact art-making as well as how audiences respond to works of art.
VPA.1.2.12.A.CS2	Access to the arts has a positive influence on the quality of an individual's lifelong learning, personal expression, and contributions to community and global citizenship.
VPA.1.3.12.D.2	Produce an original body of artwork in one or more art mediums that demonstrates mastery of visual literacy, methods, techniques, and cultural understanding.
VPA.1.3.12.D.4	Analyze the syntax and compositional and stylistic principles of two- and three-dimensional artworks in multiple art media (including computer-assisted artwork), and interpret themes and symbols suggested by the artworks.
VPA.1.3.12.D.CS1	How individuals manipulate the elements of art and principles of design results in original portfolios that reflect choice and personal stylistic nuance.
VPA.1.3.12.D.CS2	Culturally and historically diverse art media, art mediums, techniques, and styles impact originality and interpretation of the artistic statement.
VPA.1.3.12.D.CS3	The artist's understanding of the relationships among art media, methodology, and visual statement allows the artist to use expressionism, abstractionism (nonobjective art), realism/naturalism, impressionism, and other genre styles to convey ideas to an audience.
VPA.1.4.12.A.1	Use contextual clues to differentiate between unique and common properties and to discern the cultural implications of works of dance, music, theatre, and visual art.
VPA.1.4.12.A.2	Speculate on the artist's intent, using discipline-specific arts terminology and citing embedded clues to substantiate the hypothesis.
VPA.1.4.12.A.CS1	Recognition of fundamental elements within various arts disciplines (dance, music, theatre, and visual art) is dependent on the ability to decipher cultural implications embedded in artworks.
VPA.1.4.12.A.CS2	Contextual clues within artworks often reveal artistic intent, enabling the viewer to hypothesize the artist's concept.
VPA.1.4.12.B.1	Formulate criteria for arts evaluation using the principles of positive critique and observation of the elements of art and principles of design, and use the criteria to evaluate works of dance, music, theatre, visual, and multimedia artwork from diverse cultural contexts and historical eras.
VPA.1.4.12.B.2	Evaluate how an artist's technical proficiency may affect the creation or presentation of a work of art, as well as how the context in which a work is performed or shown may impact perceptions of its significance/meaning.
VPA.1.4.12.B.3	Determine the role of art and art-making in a global society by analyzing the influence of technology on the visual, performing, and multimedia arts for consumers, creators, and performers around the world.
VPA.1.4.12.B.CS2	The cohesiveness of a work of art and its ability to communicate a theme or narrative can be directly affected by the artist's technical proficiency as well as by the manner and physical context in which it is performed or shown.
VPA.1.4.12.B.CS3	Art and art-making reflect and affect the role of technology in a global society.

### **Interdisciplinary Connections**Social Studies:



#### World History:

Global studies.

#### World Language:

Big ideas, words, phrases, themes.

#### 21st Century Life Skills:

Creative, critical thinking, collaborative problems solving.

MA.G-CO.A.1	Know precise definitions of angle, circle, perpendicular line, parallel line, and line segment, based on the undefined notions of point, line, distance along a line, and distance around a circular arc.
LA.RH.11-12.1	Accurately cite strong and thorough textual evidence, (e.g., via discussion, written response, etc.), to support analysis of primary and secondary sources, connecting insights gained from specific details to develop an understanding of the text as a whole.
LA.RST.11-12.1	Accurately cite strong and thorough evidence from the text to support analysis of science and technical texts, attending to precise details for explanations or descriptions.
LA.RST.11-12.2	Determine the central ideas, themes, or conclusions of a text; summarize complex concepts, processes, or information presented in a text by paraphrasing them in simpler but still accurate terms.
LA.WHST.11-12.6	Use technology, including the Internet, to produce, share, and update writing products in response to ongoing feedback, including new arguments or information.
LA.WHST.11-12.10	Write routinely over extended time frames (time for reflection and revision) and shorter time frames (a single sitting or a day or two) for a range of discipline-specific tasks, purposes, and audiences.
SOC.6.1.12.2	Revolution and the New Nation (1754-1820s)
SOC.6.1.12.D.1	History, Culture, and Perspectives
9-12.HS-PS1-5	Apply scientific principles and evidence to provide an explanation about the effects of changing the temperature or concentration of the reacting particles on the rate at which a reaction occurs.

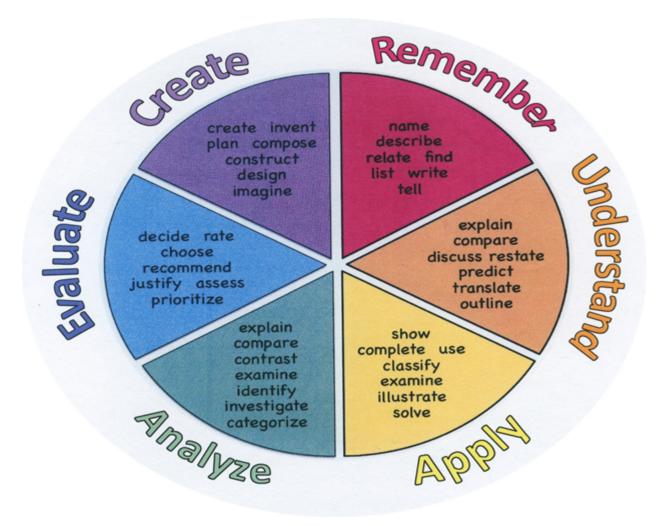
#### **Learning Objectives**

1. Describe, analyze, interpret, and evaluate their own and other works of art.

- 2. Produce and differentiate imagery for its communicative nature.
- 3. Recognize and express personal feelings through visual imagery.
- **4.** Recognize the effect of visual elements on everyday decision making and personal taste.
- **5.** Discover careers in art.
- **6.** Distinguish the role of art in one's life and the different career paths art can offer.
- 7. Develop artistic behaviors, such as keeping a personal sketchbook.
- **8.** Assess ground-breaking uses of space in traditional and new mediums and experiment with new approaches to portraying positive and negative space in art installation or new media artwork.
- 9. Use proper vocabulary throughout the painting and printing process.

Action Verbs: Below are examples of action verbs associated with each level of the Revised Bloom's Taxonomy.

Remember	Understand	Apply	Analyze	Evaluate	Create
Choose	Classify	Choose	Categorize	Appraise	Combine
Describe	Defend	Dramatize	Classify	Judge	Compose
Define	Demonstrate	Explain	Compare	Criticize	Construct
Label	Distinguish	Generalize	Differentiate	Defend	Design
List	Explain	Judge	Distinguish	Compare	Develop
Locate	Express	Organize	Identify	Assess	Formulate
Match	Extend	Paint	Infer	Conclude	Hypothesize
Memorize	Give Examples	Prepare	Point out	Contrast	Invent
Name	Illustrate	Produce	Select	Critique	Make
Omit	Indicate	Select	Subdivide	Determine	Originate
Recite	Interrelate	Show	Survey	Grade	Organize
Select	Interpret	Sketch	Arrange	Justify	Plan
State	Infer	Solve	Breakdown	Measure	Produce
Count	Match	Use	Combine	Rank	Role Play
Draw	Paraphrase	Add	Detect	Rate	Drive
Outline	Represent	Calculate	Diagram	Support	Devise
Point	Restate	Change	Discriminate	Test	Generate
Quote	Rewrite	Classify	Illustrate		Integrate
Recall	Select	Complete	Outline		Prescribe
Recognize	Show	Compute	Point out		Propose
Repeat	Summarize	Discover	Separate		Reconstruct
Reproduce	Tell	Divide			Revise
	Translate	Examine			Rewrite
	Associate	Graph			Transform
	Compute	Interpolate			
	Convert	Manipulate			
	Discuss	Modify			
	Estimate	Operate			
	Extrapolate	Subtract			
	Generalize				
	Predict				



#### **Suggested Activities & Best Practices**

- Demonstrate and display objects for the understanding of patial relationships, proportions, ratios.
- Discussion related to the shadows cast when objects overlap, ratios and proportions.
- Daily observation of individual student learning.

#### **Assessment Evidence - Checking for Understanding (CFU)**

- •
- o Admit Tickets formative assessment
- o Exit Tickets formative assessment
- o Evaluation rubrics formative assessment
- o Journals alternative assessment
- o Explaining formative assessment
- o Evaluate formative assessment
- o Define alernative assessment
- o Describe formative assessment
- o Study Guide formative assessment
- Teacher Daily Observations
- o Review Questions summative assessment
- o Vocabulary formative assessment
- o Summary Questions formative assessment
- o Quizzes/Tests summative assessment
- o Cooperative structured learning activities
- o Do-Now activities formative assessment
- o Portfolio Review summative assessment
- Admit Tickets
- Anticipation Guide
- Common Benchmarks
- Compare & Contrast
- Create a Multimedia Poster
- DBQ's
- Define
- Describe
- Evaluate
- Evaluation rubrics
- Exit Tickets
- Explaining
- Fist- to-Five or Thumb-Ometer
- Illustration
- Journals
- KWL Chart
- Learning Center Activities
- Multimedia Reports
- Newspaper Headline
- Outline
- Question Stems
- Quickwrite
- Quizzes

- Red Light, Green Light
- Self- assessments
- Socratic Seminar
- Study Guide
- Surveys
- Teacher Observation Checklist
- Think, Pair, Share
- Think, Write, Pair, Share
- Top 10 List
- Unit review/Test prep
- Unit tests
- Web-Based Assessments
- Written Reports

#### **Primary Resources & Materials**

- On Becoming an Artist, Ellen Langer
- The Business of Being an Artist, Daniel Grany

#### **Ancillary Resources**

- Art Across Time, Laurie Schneider Adams
- Art History, Marilyn Stockstad's
- Metropolitan Museum of Art's Heilbrunn Timeline of Art History
- The Getty Institute, getty.edu
- WebArt, webart.com
- Internet, Virtual Museum Tours

#### **Technology Infusion**

- Khan Academy
- Artsonia
- Google Institute
- Wikipedia
- Artweb
- Getty Institute of Discipline Based Art Education
- Sketchbook Express

#### Win 8.1 Apps/Tools Pedagogy Wheel **Podcasts** Photostory 3 Kid Story Builder Music Maker Jam Paint A Story Office 365 MS PowerPoint **Activities** Stack 'Em Up Blog Journal NgSquared Numbers Diagraming Physamajig Bing Search Documenting Mind mapping Xylophone 8 Commenting Action Verbs Word processing Recognise Social Networkin Describe Identify Recounting Design Construct Infer Retrieve Wikipedia Match Locate Skydrive List Manipulate Rate Lync Drawing Blogging Demo Use Opinion SkyMap Teach Record Diagraming Commenting Critique Evaluate Animating Voting Skype Share Draw Collaborate Journals Surveys Office 365 Simulate Assess Debate Quizzes Photography Puzzle Touch Survey Justify Create Deduce Movie Making Peer assessment Sequence Differentiate Construct Prioritise Easy QR Music Making Self Assessment Memorylage Examine Story Telling Debating Contrast Compare Scrapbooks Life Moments Collaging Outline Word Cloud Maker Graphing Voting Mindmapping Reading comprehension Peer Assessment Judging Spreadsheets Surveying Summarising Listening Mapping Comparing Where's Waldo? 830Wee 365 MS Excel Office 365 Ted Talks Flipboard Nova Mindmapping Record Voice Pen

#### **Alignment to 21st Century Skills & Technology**

Creativity and innovation, critical thinking and problem solving, communication, and collaboration are encouraged, taught, and assessed.

Khan Acdemy, Metropolitan Museum of Art's Heilbrunn Timeline of Art History, Google.com-cultural institute art collection.

CRP.K-12.CRP2	Apply appropriate academic and technical skills.
CRP.K-12.CRP4	Communicate clearly and effectively and with reason.
CRP.K-12.CRP5	Consider the environmental, social and economic impacts of decisions.
CRP.K-12.CRP6	Demonstrate creativity and innovation.
CRP.K-12.CRP11	Use technology to enhance productivity.
CAEP.9.2.12.C.2	Modify Personalized Student Learning Plans to support declared career goals.
TECH.8.1.12.A	Technology Operations and Concepts: Students demonstrate a sound understanding of technology concepts, systems and operations.
TECH.8.1.12.A.3	Collaborate in online courses, learning communities, social networks or virtual worlds to discuss a resolution to a problem or issue.
TECH.8.1.12.A.CS1	Understand and use technology systems.
TECH.8.1.12.A.CS2	Select and use applications effectively and productively.

#### 21st Century Skills/Interdisciplinary Themes

- Global awareness
- Environmental literacy
- Civic literacy
- Communication and Collaboration
- Creativity and Innovation
- Life and Career Skills
- Critical Thinking and Problem Solving
- Communication and Collaboration
- Creativity and Innovation
- Critical thinking and Problem Solving
- ICT (Information, Communications and Technology) Literacy

- Information Literacy
- Life and Career Skills
- Media Literacy

#### **21st Century Skills**

- Career paths in the field of art.
- Communication and Collaboration
- Information Literacy
- ICT (Information, Communications and Technology) Literacy
- Life and Career Skills
- Creativity and Innovation
- Critical Thinking and Problem Solving
- Civic Literacy
- Environmental Literacy
- Financial, Economic, Business and Entrepreneurial Literacy
- Global Awareness
- Health Literacy

#### **Differentiation**

•

- o Students will have the same subject matter but will have different outcomes.
- o Progress will be the same but the product will be different.
- o Guided instruction, direct instruction, group instruction.
- o Assist students with IEP & 504 guidelines.
- o Study guides, group and peer instruction, extended time/ test time, oral testing
- o Small group instruction
- o Small group assignments
- o Extra time to complete assignments
- o Pairing oral instruction with visuals
- Repeat directions
- Scheduled breaks
- Rephrase written directions
- Alternative formative and summative assessment
- Leveled rubrics
- Project-based learning
- Exploration by interest
- Open-ended activities

#### Special Education Learning (IEP's & 504's)

- additional time for skill mastery
- preview of content, concepts, and vocabulary
- behavior management plan
- have student repeat directions to check for understanding
- teacher initiated weekly assignment sheet
- assistive technology
- check work frequently for understanding
- secure attention before giving instruction/directions
- multi-sensory presentation
- preferential seating
- Reduced/shortened written assignments
- printed copy of board work/notes provided
- peer tutoring
- testing with counselor
  - printed copy of board work/notes provided
  - additional time for skill mastery
  - assistive technology
- behavior management plan
- Center-Based Instruction
- · check work frequently for understanding
- computer or electronic device utilizes
- extended time on tests/ quizzes
- have student repeat directions to check for understanding
- · highlighted text visual presentation
- · modified assignment format

- · modified test content
- · modified test format
- modified test length
- multi-sensory presentation
- multiple test sessions
- preferential seating
- preview of content, concepts, and vocabulary
- Provide modifications as dictated in the student's IEP/504 plan
- reduced/shortened reading assignments
- Reduced/shortened written assignments
- · secure attention before giving instruction/directions
- · shortened assignments
- · student working with an assigned partner
- · teacher initiated weekly assignment sheet
- Use open book, study guides, test prototypes

#### **English Language Learning (ELL)**

- using videos, illustrations, pictures, and drawings to explain or clarify
- teaching key aspects of a topic. Eliminate nonessential information
- having peers take notes or providing a copy of the teacher's notes
- providing study guides
- allowing students to correct errors (looking for understanding)
- reducing or omitting lengthy outside reading assignments
- allowing products (projects, timelines, demonstrations, models, drawings, dioramas, poster boards, charts, graphs, slide shows, videos, etc.) to demonstrate student's learning;
- provide an interpreter
- translate study guides
- teaching key aspects of a topic. Eliminate nonessential information
- using videos, illustrations, pictures, and drawings to explain or clarif
- allowing products (projects, timelines, demonstrations, models, drawings, dioramas, poster boards, charts, graphs, slide shows, videos, etc.) to demonstrate student's learning;
- allowing students to correct errors (looking for understanding)
- allowing the use of note cards or open-book during testing
- · decreasing the amount of workpresented or required
- having peers take notes or providing a copy of the teacher's notes
- · modifying tests to reflect selected objectives
- providing study guides
- · reducing or omitting lengthy outside reading assignments
- reducing the number of answer choices on a multiple choice test
- tutoring by peers

- using computer word processing spell check and grammar check features
- · using true/false, matching, or fill in the blank tests in lieu of essay tests

#### **At Risk**

- decreasing the amount of workpresented or required
- using videos, illustrations, pictures, and drawings to explain or clarify
- tutoring by peers
- having peers take notes or providing a copy of the teacher's notes
- providing study guides
- allowing students to correct errors (looking for understanding)
- marking students' correct and acceptable work, not the mistakes
- educing or omitting lengthy outside reading assignments
- allowing products (projects, timelines, demonstrations, models, drawings, dioramas, poster boards, charts, graphs, slide shows, videos, etc.) to demonstrate student's learning
- modifying tests to reflect selected objectives
- allowing the use of note cards or open-book during tests
- communicating art careers with counselor, parent/guardians
- after school tutoring
- extra one-on-one class time relating to career paths
- allowing students to correct errors (looking for understanding)
- teaching key aspects of a topic. Eliminate nonessential information
- allowing products (projects, timelines, demonstrations, models, drawings, dioramas, poster boards, charts, graphs, slide shows, videos, etc.) to demonstrate student's learning
- allowing students to select from given choices
- allowing the use of note cards or open-book during testing
- collaborating (general education teacher and specialist) to modify vocabulary, omit or modify items to reflect objectives for the student, eliminate sections of the test, and determine how the grade will be determined prior to giving the test.
- decreasing the amount of workpresented or required
- having peers take notes or providing a copy of the teacher's notes
- marking students' correct and acceptable work, not the mistakes
- modifying tests to reflect selected objectives
- providing study guides
- reducing or omitting lengthy outside reading assignments
- · reducing the number of answer choices on a multiple choice test
- tutoring by peers
- · using authentic assessments with real-life problem-solving
- using true/false, matching, or fill in the blank tests in lieu of essay tests
- using videos, illustrations, pictures, and drawings to explain or clarify

#### Talented and Gifted Learning (T&G)

- Create a blog or social media page about their unit
- Debate issues with research to support arguments
- Complete activities aligned with above grade level text using Benchmark results
- Advanced problem-solving
- Above grade level placement option for qualified students
- Higher order, critical & creative thinking skills, and discovery
- Flexible skill grouping within a class or across grade level for rigor
- Teacher-selected instructional strategies that are focused to provide challenge, engagement, and growth opportunities
- Multi-disciplinary unit and/or project
- Allow students to work at a faster pace
- Communicating wit parent/guardian regading art careers
- Communicating wit parent/guardian regading college opportiniites in the art field
- Offering after school art experiences in district
- Above grade level placement option for qualified students
- Advanced problem-solving
- Allow students to work at a faster pace
- Cluster grouping
- Complete activities aligned with above grade level text using Benchmark results
- Create a blog or social media page about their unit
- Create a plan to solve an issue presented in the class or in a text
- Debate issues with research to support arguments
- Flexible skill grouping within a class or across grade level for rigor
- Higher order, critical & creative thinking skills, and discovery
- Multi-disciplinary unit and/or project
- · Teacher-selected instructional strategies that are focused to provide challenge, engagement, and growth opportunities

Utilize exploratory connections to higher-grade concepts
Utilize project-based learning for greater depth of knowledge
Sample Lesson
Using the template below, please develop a <b>Sample Lesson</b> for the first unit only.
Unit Name:
NJSLS:
Interdisciplinary Connection:
Statement of Objective:

Anticipatory Set/Do Now:
Learning Activity:
Student Assessment/CFU's:
Materials:
21st Century Themes and Skills:
Differentiation/Modifications:
Integration of Technology: