Unit 3: K-2 Talented & Gifted Science/Technology Copied from: Talented & Gifted K - 6 Resources, Copied on: 02/21/22

Content Area: Course(s): Time Period: Length: Status:

Title Section

T&G

Sample Course

16 days, Grades K-2

Sept-June

Published

Department of Curriculum and Instruction



Belleville Public Schools

Curriculum Guide

Talented & Gifted

K-2

Science/Technology

Belleville Board of Education

102 Passaic Avenue

Prepared by: Mr. David Ackerman

Dr. Richard Tomko, Ph.D., M.J., Superintendent of Schools

Ms. LucyAnn Demikoff, Director of Curriculum and Instruction K-12

Ms. Nicole Shanklin, Director of Elementary Education K-8

Mr. Joseph Lepo, Director of Secondary Education

Board Approved:

Unit Overview PHILOSOPHY

The philosophy of the Talented & Gifted Program for Belleville Public Schools is to recognize the unique talents and capabilities of all students. Students who demonstrate exceptional abilities require a challenging and a differentiated curriculum. We recognize that students learn in different ways and posses different experiences and levels of understanding. Students deserve an educational environment that is challenging, stimulating, individualized, and learner driven. The curriculum has been designed to maximize students' creative, cultural, and cognitive needs. The cornerstone belief of the Talented & Gifted program is that children learn best when they are actively engaged in the quest for knowledge.

PURPOSE

The purpose of the Belleville School District Talented & Gifted Program:

• Provides students with learning experiences to increase their cognitive and affective abilities through

frequent applications of creative thinking, problem solving, critical thinking, exploration, discovery, and experimentation.

- This program will provide educational opportunities and activities to every student in his/her personal learning style, to include visual-spatial, musical, naturalist, bodily kinesthetic, interpersonal, intrapersonal, linguistic, verb-linguistic, and logical-mathematical.
- Students will be encouraged to develop and apply higher level thinking processes to become producers of information, as well as consumers of information.
- The program will enhance each student's level of understanding concepts, ideas, and issues in the areas of knowledge, comprehension, application, analysis, synthesis, and evaluation.
- The intellectual architecture of this unit will be fueled by teacher designed lessons that build upon identified students' strengths, interests, and talents.
- The program is designed to be student driven in which the teacher acts as a facilitator, guide, or resource for personal or small group inquiries and investigations.
- The three characteristics used for identifying students are above average ability, task commitment, and creativity.
- Provide a three-part model of learning activities which would include Tier One as whole group instruction in the classroom setting during the school day, Tier Two as small group instruction and planned activities in the classroom setting during the school day involving cross-curricular involvement, and Tier Three as a pull out enrichment program for students in grades Kindergarten through sixth who meet the established criteria.
- The students are identified based on unique talents, abilities, and interests to form a talent pool.

At the Kindergarten-2nd grade levels, enrichment is intended for all students. It will be available to encourage students, and give them additional opportunities to achieve their highest potential. A pull out program in grades seven and eight has been designed for those students who demonstrate exceptional ability, talent, and potential. Students chosen to participate in this program will be required to meet established acceptance criteria.

TALENTED & GIFTED PULL OUT PROGRAM GOALS

- 1. Provide a differentiated curriculum for students who demonstrate exceptional cabilities and potential.
- 2. Identify and support each student's personal style to promote academic, social, and emotional growth for potential success.
- 3. Provide opportunities for students to pursue long-term investigations of personal interests.
- 4. Provide activities that promote growth and stimulation in higher cognitive processes such interpretation, analysis, application, synthesis, and evaluation.
- 5. To engage students in rich academic experiences coupled with high expectations, which will afford them opportunities to make meaningful connections between their learning and the larger world.
- 6. Develop an understanding of their own talents and interests in order to select and pace learning experiences necessary to become more self-directed learners.

TALENTED & GIFTED PROGRAM OBJECTIVES

1. The student will participate in learning activities in which one or more of the following strategies for

differentiated instruction will be employed: interest groups, independent projects, learning centers, and tiered assignments.

- 2. The students will be exposed to a personal interest survey to help them focus their questions for personal or small group inquiry and investigation in grades Kindergarten through second.
- 3. The students will participate in analysis and synthesis of information facilitated by, but not limited to, real world problem solving, mentorship, product creation, presentation, and self-evaluation.
- 4. Students will select topics of personal interest that they will research, engage in problem solving, and create solutions that are tied to real world application.
- 5. The students will use technological resources to facilitate their investigations.

GUIDELINES FOR INSTRUCTIONAL ACTIVITIES

Activities will include but not be limited to:

- 1. Personal interest inventories, and investigations pursuing those interests.
- 2. Inquiry of questions related to or arising from regular classroom studies or those proposed by the instructor.
- 3. Exploratory activities.
- 4. Student opportunities to engage in new endeavors involving questioning and investigation to secure new knowledge.
- 5. Those that encourage students to question, make inferences, and find evidence to support generalizations.

UNIT THREE: SCIENCE/TECHNOLOGY

Unit Three of the T&G Enrichment Curriculum will focus on different aspects to broaden student's understanding of Science/Technology concepts.

Enduring Understandings

- Coding is telling something what to do using a sequence of commands.
- Animals need to adapt to their environment in order to survive.
- Making connections can assist in making predictions.
- Using digital media can broadcast ideas to a wider audience.
- People and animals have basic needs.

Essential Questions

- What is the Scientific Method?
- How is coding used to communicate to different pieces of technology?

- How do animals adapt to survive?
- What can be used to communicate with people outside of the immediate school area?
- How do we make predictions?
- What is the Design Cycle?
- Why do certain animals sleep during the day?

Exit Skills

By the end of this unit students will:

- Code using different langauges depending on the technology (Ozobot, Sphero, LEGO Coding Express, Code.org, etc.)
- Use the Design Cycle
- Identify the cause and effect of a relationship
- Use prior knowledge to make inferences

New Jersey Student Learning Standards (NJSLS)

SCI.1-LS1-1	Use materials to design a solution to a human problem by mimicking how plants and/or animals use their external parts to help them survive, grow, and meet their needs.
SCI.1-LS3-1	Make observations to construct an evidence-based account that young plants and animals are like, but not exactly like, their parents.
SCI.2-LS4-1	Make observations of plants and animals to compare the diversity of life in different habitats.
SCI.2-PS1-1	Plan and conduct an investigation to describe and classify different kinds of materials by their observable properties.
SCI.2-PS1-3	Make observations to construct an evidence-based account of how an object made of a small set of pieces can be disassembled and made into a new object.
SCI.3-5-ETS1-2	Generate and compare multiple possible solutions to a problem based on how well each is likely to meet the criteria and constraints of the problem.
SCI.3-5-ETS1-1	Define a simple design problem reflecting a need or a want that includes specified criteria for success and constraints on materials, time, or cost.
SCI.3-5-ETS1-3	Plan and carry out fair tests in which variables are controlled and failure points are considered to identify aspects of a model or prototype that can be improved.
SCI.3-LS4-3	Construct an argument with evidence that in a particular habitat some organisms can survive well, some survive less well, and some cannot survive at all.
SCI.3-LS4-4	Make a claim about the merit of a solution to a problem caused when the environment changes and the types of plants and animals that live there may change.

Interdisciplinary Connections

The T&G Curriculum areas of divergent thinking, convergent thinking, visual/spatial perceptions, interpretive thinking, and problem

LA.RL.2.10	Read and comprehend literature, including stories and poetry, at grade level text complexity or above with scaffolding as needed.
LA.RI.2.1	Ask and answer such questions as who, what, where, when, why, and how to demonstrate understanding of key details in a text.
LA.RI.2.3	Describe the connection between a series of historical events, scientific ideas or concepts, or steps in technical procedures in a text.
LA.RI.2.7	Explain how specific illustrations and images (e.g., a diagram showing how a machine works) contribute to and clarify a text.
LA.W.2.2	Write informative/explanatory texts in which they introduce a topic, use evidence-based facts and definitions to develop points, and provide a conclusion.


Learning Objectives

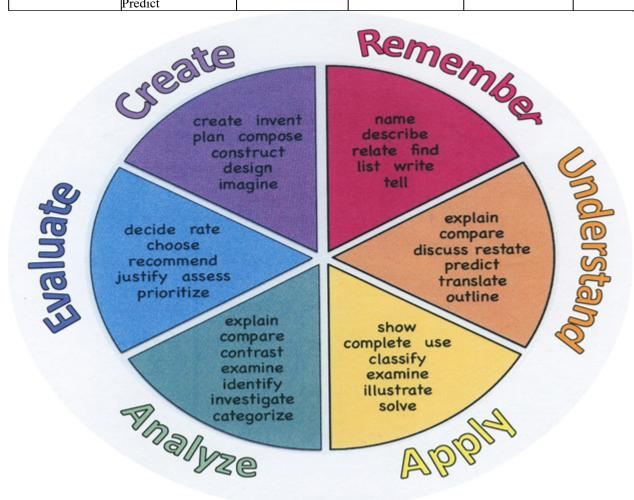
By the end of this unit students will be able to:

- Compose a code in different languages depending on the technology (Ozobot, Sphero, LEGO Coding Express, etc.) to perform a simple task.
- Design a solution to a real world problem using the Design Cycle.
- Hypothesize and research why animals have adapted to different environments.
- Develop an idea to research independently and present their findings to peers.

Remember	Understand	Apply	Analyze	Evaluate	Create
Choose	Classify	Choose	Categorize	Appraise	Combine
Describe	Defend	Dramatize	Classify	Judge	Compose
Define	Demonstrate	Explain	Compare	Criticize	Construct
Label	Distinguish	Generalize	Differentiate	Defend	Design
List	Explain	Judge	Distinguish	Compare	Develop
Locate	Express	Organize	Identify	Assess	Formulate
Match	Extend	Paint	Infer	Conclude	Hypothesize
Memorize	Give Examples	Prepare	Point out	Contrast	Invent
Name	Illustrate	Produce	Select	Critique	Make
Omit	Indicate	Select	Subdivide	Determine	Originate
Recite	Interrelate	Show	Survey	Grade	Organize
Select	Interpret	Sketch	Arrange	Justify	Plan
State	Infer	Solve	Breakdown	Measure	Produce
Count	Match	Use	Combine	Rank	Role Play
Draw	Paraphrase	Add	Detect	Rate	Drive
Outline	Represent	Calculate	Diagram	Support	Devise
Point	Restate	Change	Discriminate	Test	Generate
Quote	Rewrite	Classify	Illustrate		Integrate
Recall	Select	Complete	Outline		Prescribe
Recognize	Show	Compute	Point out		Propose
Repeat	Summarize	Discover	Separate		Reconstruct
Reproduce	Tell	Divide			Revise
	Translate	Examine			Rewrite
	Associate	Graph			Transform
	Compute	Interpolate			
	Convert	Manipulate			
	Discuss	Modify			

Action Verbs: Below are examples of action verbs associated with each level of the Revised Bloom's Taxonomy.





Suggested Activities & Best Practices

- Introduce coding using different technology such as Ozobot, Sphero, and/or LEGO Coding Express.
- Complete an independent study project.
- Create a diarama of an animal's habitat and present how the animal has adapted to survive.
- Design a solution to a real world problem using the Design Cycle.

Assessment Evidence - Checking for Understanding (CFU)

Teacher Observation Checklist (Formative)

Lab Journals (Formative)

Presentations of findings (Summative)

Diarama of animal habitat (Summative)

Multimedia presentation (Alternative)

Screen shot of completed code (Alternative)

- Admit Tickets
- Anticipation Guide
- Common Benchmarks
- Compare & Contrast
- Create a Multimedia Poster
- DBQ's
- Define
- Describe
- Evaluate
- Evaluation rubrics
- Exit Tickets
- Explaining
- Fist- to-Five or Thumb-Ometer
- Illustration
- Journals
- KWL Chart
- Learning Center Activities
- Multimedia Reports
- Newspaper Headline
- Outline
- Question Stems
- Quickwrite
- Quizzes
- Red Light, Green Light
- Self- assessments
- Socratic Seminar
- Study Guide

- Surveys
- Teacher Observation Checklist
- Think, Pair, Share
- Think, Write, Pair, Share
- Top 10 List
- Unit review/Test prep
- Unit tests
- Web-Based Assessments
- Written Reports

Primary Resources & Materials

Ozobots

Sphero Mini

LEGO Coding Express

HMH Science Dimensions Series

Ancillary Resources

www.discoveryeducation.com

www.mysteryscience.com

Brain Pop Jr.

Osmo Coding

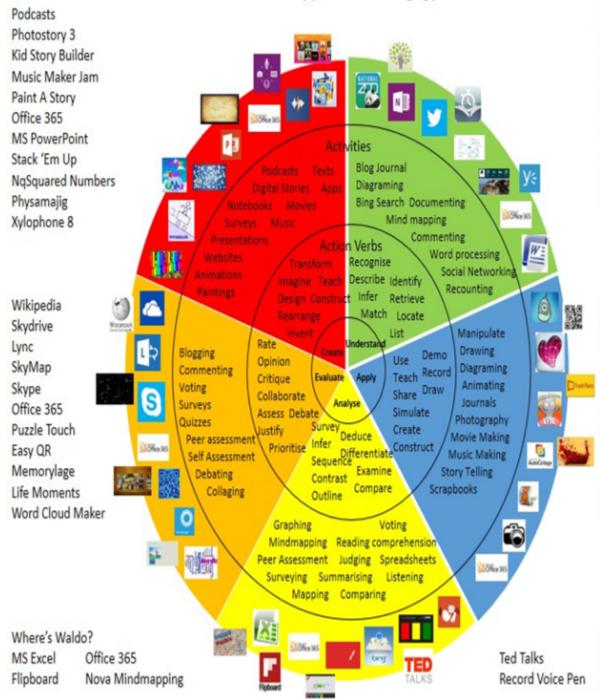
Technology Infusion

Use Ozoblockly from Ozobot.com in order to code ozobots using block coding (using the appropriate level for students)

Use Osmo Coding to use a physical manipulative to learn about coding.

View videos about animals and their adaptation to survive from www.mysteryscience.com

Use chromebooks to independently research a topic of their choosing for the student's independent study project.



Win 8.1 Apps/Tools Pedagogy Wheel

Alignment to 21st Century Skills & Technology

Mastery and infusion of **21st Century Skills & Technology** and their Alignment to the core content areas is essential to student learning. The core content areas include:

- English Language Arts;
- Mathematics;
- Science and Scientific Inquiry (Next Generation);
- Social Studies, including American History, World History, Geography, Government and Civics, and Economics;
- World languages;
- Technology;
- Visual and Performing Arts.

WRK.K-12.P.1	Act as a responsible and contributing community members and employee.
WRK.K-12.P.4	Demonstrate creativity and innovation.
WRK.K-12.P.5	Utilize critical thinking to make sense of problems and persevere in solving them.
WRK.K-12.P.6	Model integrity, ethical leadership and effective management.
WRK.K-12.P.8	Use technology to enhance productivity increase collaboration and communicate effectively.
WRK.K-12.P.9	Work productively in teams while using cultural/global competence.
TECH.9.4.2.Cl.1	Demonstrate openness to new ideas and perspectives (e.g., 1.1.2.CR1a, 2.1.2.EH.1, 6.1.2.CivicsCM.2).
TECH.9.4.2.CT.1	Gather information about an issue, such as climate change, and collaboratively brainstorm ways to solve the problem (e.g., K-2-ETS1-1, 6.3.2.GeoGI.2).
TECH.9.4.2.CT.2	Identify possible approaches and resources to execute a plan (e.g., 1.2.2.CR1b, 8.2.2.ED.3).
TECH.9.4.2.CT.3	Use a variety of types of thinking to solve problems (e.g., inductive, deductive).
TECH.9.4.2.DC.6	Identify respectful and responsible ways to communicate in digital environments.

21st Century Skills/Interdisciplinary Themes

- Communication and Collaboration
- Creativity and Innovation
- Critical thinking and Problem Solving
- ICT (Information, Communications and Technology) Literacy
- Information Literacy
- Life and Career Skills

21st Century Skills

- Civic Literacy
- Environmental Literacy
- Financial, Economic, Business and Entrepreneurial Literacy
- Global Awareness
- Health Literacy

Differentiation

Use of small group instruction and assignments

Assisstive technology such as speech to text may be used in the case of students with reading difficulties

Instructions will be repeated as need for students in all lessons of this unit.

Differentiations:

- Small group instruction
- Small group assignments
- Extra time to complete assignments
- Pairing oral instruction with visuals
- Repeat directions
- Use manipulatives
- Center-based instruction
- Token economy
- Study guides
- Teacher reads assessments allowed
- Scheduled breaks
- Rephrase written directions
- Multisensory approaches
- Additional time
- Preview vocabulary
- Preview content & concepts
- Story guides
- Behavior management plan
- Highlight text
- Student(s) work with assigned partner
- Visual presentation
- Assistive technology

- Auditory presentations
- Large print edition
- Dictation to scribe
- Small group setting

Hi-Prep Differentiations:

- Alternative formative and summative assessments
- Choice boards
- Games and tournaments
- Group investigations
- Guided Reading
- Independent research and projects
- Interest groups
- Learning contracts
- Leveled rubrics
- Literature circles
- Multiple intelligence options
- Multiple texts
- Personal agendas
- Project-based learning
- Problem-based learning
- Stations/centers
- Think-Tac-Toes
- Tiered activities/assignments
- Tiered products
- Varying organizers for instructions

Lo-Prep Differentiations

- Choice of books or activities
- Cubing activities
- Exploration by interest
- Flexible grouping
- Goal setting with students
- Jigsaw
- Mini workshops to re-teach or extend skills
- Open-ended activities
- Think-Pair-Share
- Reading buddies
- Varied journal prompts
- Varied supplemental materials

Guidlines for students with IEP's and 504's will be followed.

Work will be checked frequently to check for student's understanding.

- printed copy of board work/notes provided
- additional time for skill mastery
- assistive technology
- behavior management plan
- Center-Based Instruction
- check work frequently for understanding
- computer or electronic device utilizes
- extended time on tests/ quizzes
- have student repeat directions to check for understanding
- highlighted text visual presentation
- modified assignment format
- modified test content
- modified test format
- modified test length
- multi-sensory presentation
- multiple test sessions
- preferential seating
- preview of content, concepts, and vocabulary
- Provide modifications as dictated in the student's IEP/504 plan
- reduced/shortened reading assignments
- Reduced/shortened written assignments
- secure attention before giving instruction/directions
- shortened assignments
- student working with an assigned partner
- teacher initiated weekly assignment sheet
- Use open book, study guides, test prototypes

English Language Learning (ELL)

Use of picture coding under level 1 and 2 of Ozoblockly can be used in the case of language difficulties.

Translation devices will be used if the need arises for students to communicate if there is a language barrier.

- teaching key aspects of a topic. Eliminate nonessential information
- using videos, illustrations, pictures, and drawings to explain or clarif
- allowing products (projects, timelines, demonstrations, models, drawings, dioramas, poster boards, charts, graphs, slide shows, videos, etc.) to demonstrate student's learning;
- allowing students to correct errors (looking for understanding)
- allowing the use of note cards or open-book during testing
- decreasing the amount of workpresented or required
- having peers take notes or providing a copy of the teacher's notes
- modifying tests to reflect selected objectives
- providing study guides
- reducing or omitting lengthy outside reading assignments
- reducing the number of answer choices on a multiple choice test
- tutoring by peers
- using computer word processing spell check and grammar check features
- using true/false, matching, or fill in the blank tests in lieu of essay tests

At Risk

Tutoring by peers will be used.

Students may correct errors when they occur.

- allowing students to correct errors (looking for understanding)
- teaching key aspects of a topic. Eliminate nonessential information
- allowing products (projects, timelines, demonstrations, models, drawings, dioramas, poster boards, charts, graphs, slide shows, videos, etc.) to demonstrate student's learning
- allowing students to select from given choices
- allowing the use of note cards or open-book during testing
- collaborating (general education teacher and specialist) to modify vocabulary, omit or modify items to reflect objectives for the student, eliminate sections of the test, and determine how the grade will be determined prior to giving the test.
- decreasing the amount of workpresented or required
- having peers take notes or providing a copy of the teacher's notes
- marking students' correct and acceptable work, not the mistakes
- · modifying tests to reflect selected objectives
- providing study guides
- reducing or omitting lengthy outside reading assignments
- reducing the number of answer choices on a multiple choice test
- tutoring by peers
- using authentic assessments with real-life problem-solving

- using true/false, matching, or fill in the blank tests in lieu of essay tests
- using videos, illustrations, pictures, and drawings to explain or clarify

Talented and Gifted Learning (T&G)

Provide enrichment articles and assignments

Allow students to complete independent study assignments

- Above grade level placement option for qualified students
- Advanced problem-solving
- Allow students to work at a faster pace
- Cluster grouping
- · Complete activities aligned with above grade level text using Benchmark results
- Create a blog or social media page about their unit
- Create a plan to solve an issue presented in the class or in a text
- Debate issues with research to support arguments
- Flexible skill grouping within a class or across grade level for rigor
- Higher order, critical & creative thinking skills, and discovery
- Multi-disciplinary unit and/or project
- Teacher-selected instructional strategies that are focused to provide challenge, engagement, and growth opportunities
- Utilize exploratory connections to higher-grade concepts
- Utilize project-based learning for greater depth of knowledge

Sample Lesson

For sample plan see Unit 1: K-2 T&G ELA or Unit 2: K-2 T&G Math

Unit Name:

NJSLS:

Interdisciplinary Connection:

Statement of Objective:

Anticipatory Set/Do Now:

Learning Activity:

Student Assessment/CFU's:

Materials:

21st Century Themes and Skills:

Differentiation/Modifications:

Integration of Technology: