Unit 1 - Elements & Principles

Content Area: Art

Course(s): MIXED MEDIA I
Time Period: Sept-Jan/Feb-June

Length: **15 days, Grades 10, 11, 12**

Status: Published

MIXED MEDIA I

Department of Curriculum and Instruction



Belleville Public Schools

Curriculum Guide

Mixed Media I Grades 10, 11, 12 Elements of Art, Principles of Design

Belleville Board of Education

102 Passaic Avenue

Belleville, NJ 07109

Prepared by: CHRISTINE DRISKILL, Visual Arts Teacher

Dr. Richard Tomko, Ph.D., M.J., Superintendent of Schools

Ms. LucyAnn Demikoff, Director of Curriculum and Instruction K-12

Ms. Nicole Shanklin, Director of Elementary Education

Mr. Joseph Lepo, Director of Secondary Education

Board Approved:

Art educators are responsible for creating effective and creative lessons designed to accommodate all learning levels for all students in our district while also addressing the NJSLS for the State of New Jersey. Interdisciplinary connections are achieved and noted where applicable. Art history and cultural connections are included as well. NJSLS are also included and noted in each section.

Areas of content include the Elements of Art: color, value, shape, form, space, line, and texture. Another main focus is made on the Principles of Design, which are: balance, unity, directional movement, focal point, variety, rhythm, proportion and emphasis. There are many basic concepts that underlie the field of design. They are often categorized differently depending on philosphy or teaching methodology. Other variations may include: dominance, harmony, contrast, repetition, gradation, and functionality. The principles can also be broken down into more specifics such as symmetrical and asymmetrical; similarity, proximity and alignment; positive and negative space; rule of thirds; visual center; typography; closure; continuance, contrast or opposition - the list goes on...

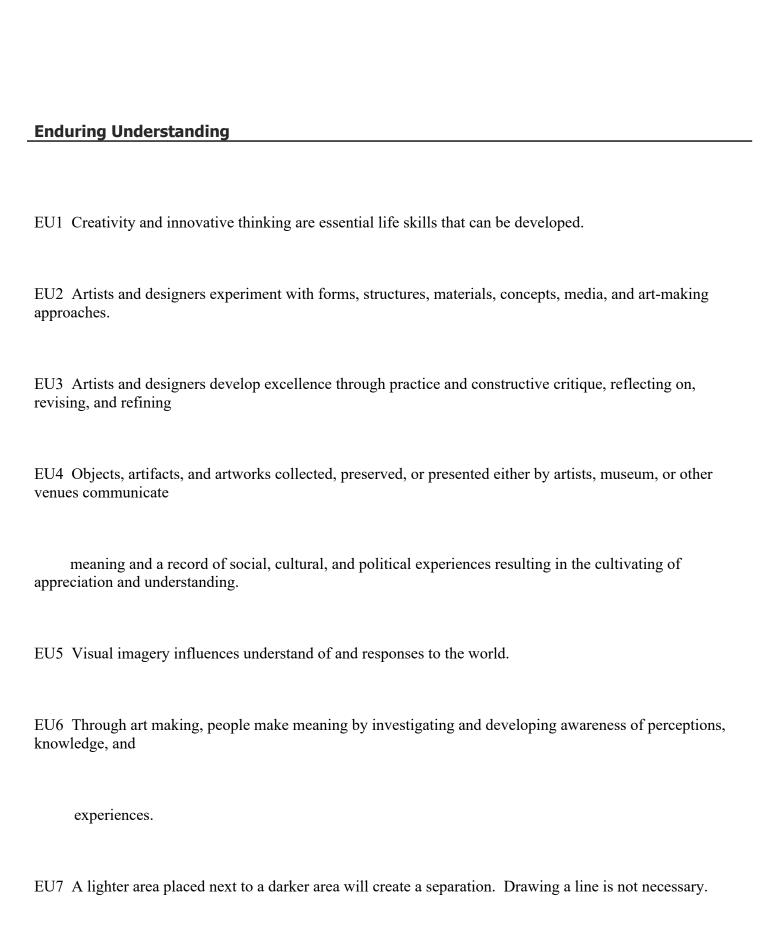
The purpose of the guide is to present a sequential plan in the area of Fine Art Lessons. This visual based curriculum includes lessons in creating, exploring, and critiquing, as well as historical and cultural aspects of the artistic eras. Each lesson is designed to allow students to use learned methods and skill, explore new mediums, embrace their personal creativity and self expression, research art history, participate in critiques, and help students find their soul connection to their art work and teach them to believe in themselves and all their mind and individual creativity has to offer.

This curriculum guide should be revised as specified to meet the standards and provide optimal educational opportunities. Modifications or adaptations can be utilized to promote differentiated learning for all students. This visual arts curriculum accommodates and empowers a multitude of learning styles and abilities. The sequential format of skill-building lessons will provide the basis for continuity, understanding and accomplishment in the area of visual arts.

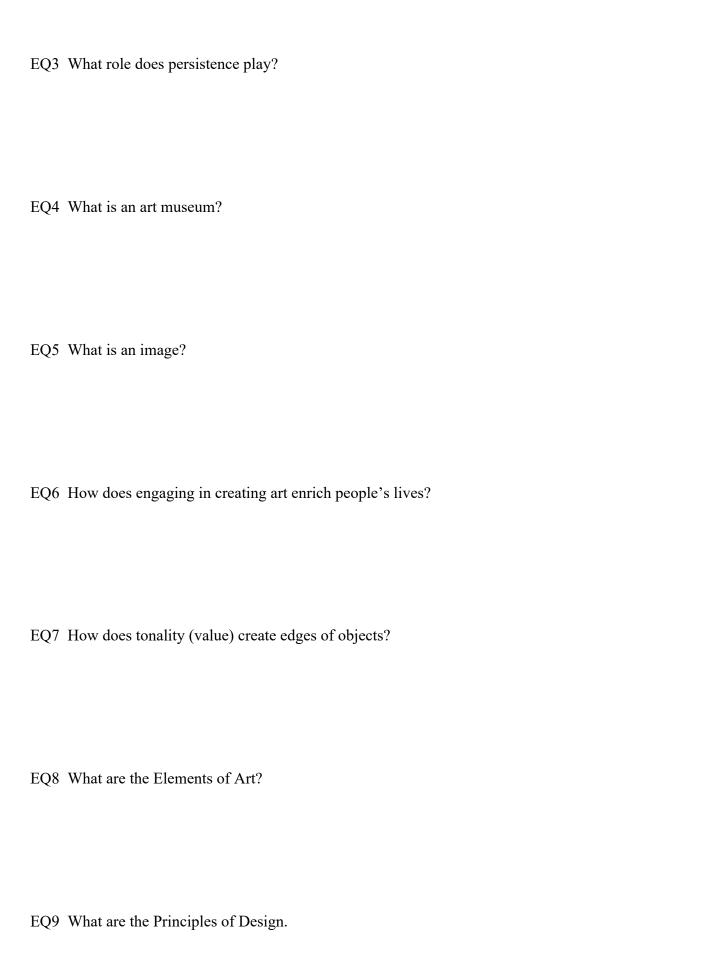
		-	
In		/erview	7
,,,,,,,,,,,,,,,,,,,,,,,,,,,,,,,,,,,,,,,	\mathbf{u}	vel viev	,

Unit 1 _ FI	EMENTS OF ART	PRINCIPLES OF DESIGN

O1 Allow students to discover the diversity in and connections among forms of communication throughout history.
O2 Students will learn how people have responded to and communicated their experiences through art by exploring form and function.
O3 Introduce students to the art world as active participants, engaging with its forms and content as they research, discuss design, artists, the design process
and interpretations of design.
O4 Allow students to use their knowledge of the Elements of Art (line, shape, form, color, space, texture) and the Principles of Design (balance, emphasis,
movement, repetition, rhythm, variety, unity)



EU8 The Elements of Art are line, shape, form, space, value, color, and texture. They are the building blocks of visual works of art.
They allow us to analyze, appreciate, create and present art.
EU9 The Principles of Design are pattern, emphasis, unity, balance, contrast, rhythm & movement. They organize the Elements in
a work of art.
Essential Questions
EQ1 What conditions, attitudes, and behaviors support creativity and innovative thinking?
EQ2 How do artist work?



Exit Skills
By the end of Unit 1:
Creating:
• Use multiple approaches to begin creative endeavors.
 Shape an artistic investigation of an aspect of present-day life using a contemporary practice of art or design.
 Engage in making a work of art or design without having a preconceived plan. Explain how traditional and nontraditional materials may impact human health and the environment
 and demonstrate safe handling of materials, tools and equipment. Apply relevant criteria from traditional and contemporary cultural contexts to examine, reflect on, and
plan revisions for works of art and design in progress.

Presenting:

 Analyze, select, and curate artifacts and/or artworks for presentation and preservation. Analyze and evaluate the reasons and ways an exhibition is presented. Analyze and describe the impact that an exhibition or collection has on personal awareness of social, cultural, or political beliefs and understandings.
Responding
 Hypothesize ways in which art influences perception and understanding of human experiences. Analyze how one's understanding of the world is affected by experiencing visual imagery. Interpret an artwork or collection of works, supported by relevant and sufficient evidence found in the work and its various contexts. Establish relevant criteria in order to evaluate a work of art or collection of works.
Connecting
 Document the process of developing ideas from early stages to fully elaborated ideas. Describe how knowledge of culture, traditions, and history may influence personal responses to art.

New Jersey Student Learning Standards (NJSLS-S)

VA.9-12.1.5.12acc.Cr	Creating
VA.9-12.1.5.12acc.Cr1b	Choose from a range of materials and methods of traditional and contemporary artistic practices to plan works of art and design.
VA.9-12.1.5.12acc.Cr2	Organizing and developing ideas.
VA.9-12.1.5.12acc.Cr2a	Through experimentation, practice and persistence, demonstrate acquisition of skills and knowledge in a chosen art form.
VA.9-12.1.5.12acc.Pr	Presenting
VA.9-12.1.5.12acc.Pr4a	Analyze, select and critique personal artwork for a collection or portfolio presentation.
VA.9-12.1.5.12acc.Pr6	Conveying meaning through art.
VA.9-12.1.5.12acc.Pr6a	Make, explain and justify connections between artists or artwork and social, cultural and political history.
VA.9-12.1.5.12acc.Cn10	Synthesizing and relating knowledge and personal experiences to create products.
VA.9-12.1.5.12acc.Cn10a	Utilize inquiry methods of observation, research and experimentation to explore other subjects through artmaking.
VA.9-12.1.5.12acc.Cn11	Relating artistic ideas and works within societal, cultural and historical contexts to deepen understanding.
VA.9-12.1.5.12acc.Cn11a	Compare uses of art in a variety of societal, cultural and historical contexts and make connections to uses of art in contemporary and local contexts.

Interdisciplinary Connections

LA.RST.11-12.2	Determine the central ideas, themes, or conclusions of a text; summarize complex concepts, processes, or information presented in a text by paraphrasing them in simpler but still accurate terms.
MA.G-CO.D	Make geometric constructions
LA.RST.11-12.4	Determine the meaning of symbols, key terms, and other domain-specific words and phrases as they are used in a specific scientific or technical context relevant to grades 11-12 texts and topics.
LA.WHST.11-12	Writing History, Science and Technical Subjects
LA.WHST.11-12.1	Write arguments focused on discipline-specific content.
SOC.6.1.12.D.2	History, Culture, and Perspectives

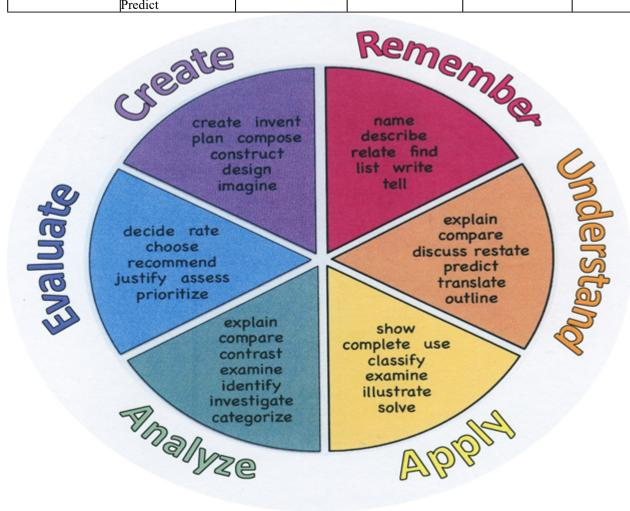
Learning Objectives

- Identify basic problem solving.
- Incorporate correct vocabulary for use in formal analysis of art.
- Exhibit proper tool safety.
- Demonstrate knowledge of color theory.
- Integrate value in both gray-scale and color.
- Illustrate transparency in watercolors.
- Understand the difference between landscape, still life, and portrait.
- Demonstrate how to enlarge artwork in proportion.
- Design foreground, middle ground, and background in compositions.
- Devise various paths that effectively use Elements of Art and Principles of Design in works of art.

Action Verbs: Below are examples of action verbs associated with each level of the Revised Bloom's Taxonomy.

Remember	Understand	Apply	Analyze	Evaluate	Create
Choose	Classify	Choose	Categorize	Appraise	Combine
Describe	Defend	Dramatize	Classify	Judge	Compose
Define	Demonstrate	Explain	Compare	Criticize	Construct
Label	Distinguish	Generalize	Differentiate	Defend	Design
List	Explain	Judge	Distinguish	Compare	Develop
Locate	Express	Organize	Identify	Assess	Formulate
Match	Extend	Paint	Infer	Conclude	Hypothesize
Memorize	Give Examples	Prepare	Point out	Contrast	Invent
Name	Illustrate	Produce	Select	Critique	Make
Omit	Indicate	Select	Subdivide	Determine	Originate
Recite	Interrelate	Show	Survey	Grade	Organize
Select	Interpret	Sketch	Arrange	Justify	Plan
State	Infer	Solve	Breakdown	Measure	Produce
Count	Match	Use	Combine	Rank	Role Play
Draw	Paraphrase	Add	Detect	Rate	Drive
Outline	Represent	Calculate	Diagram	Support	Devise
Point	Restate	Change	Discriminate	Test	Generate
Quote	Rewrite	Classify	Illustrate		Integrate
Recall	Select	Complete	Outline		Prescribe
Recognize	Show	Compute	Point out		Propose

Repeat	Summarize	Discover	Separate	Reconstruct
Reproduce	Tell	Divide		Revise
	Translate	Examine		Rewrite
	Associate	Graph		Transform
	Compute	Interpolate		
	Convert	Manipulate		
	Discuss	Modify		
	Estimate	Operate		
	Extrapolate	Subtract		
	Generalize			
	Predict			



Suggested Activities & Best Practices

- Read ScholasticArt magazine Henri Matisse: Working with Color
- Create value scales using watercolors

Assessment Evidence - Checking for Understanding (CEII)
Assessment Evidence - Checking for Understanding (CFU) Assessment Evidence:
1. Sketchbooks/Journals (formative assessment)
2. Individual critiques (formative assessment)
3. Group critiques (alternative assessment)
4. Admit tickets (formative assessment)
5. Exit Tickets (formative assessment)
6. Study Guides (formative assessment)
7. Teacher Daily Observations (formative assessment)
8. Summary Questions (summative assessment)
9. Cooperative structured learning activities (formative assessment)
10. Do-Now Activities (formative assessment)
11. Portfolio Review (summative assessment)
12. Create a product/solve a design problem (summative assessment)
13. Quarterly/Mid-Term/Final Exam (Benchmark assessment)
Admit Tickets
Admit Tickets Anticipation Guide

• Use Quizlet to review appropriate vocabulary words for the unit.

• Common Benchmarks

- Compare & Contrast
- Create a Multimedia Poster
- DBQ's
- Define
- Describe
- Evaluate
- · Evaluation rubrics
- Exit Tickets
- Explaining
- Fist- to-Five or Thumb-Ometer
- Illustration
- Journals
- KWL Chart
- Learning Center Activities
- Multimedia Reports
- Newspaper Headline
- Outline
- Question Stems
- Quickwrite
- Quizzes
- Red Light, Green Light
- Self- assessments
- Socratic Seminar
- Study Guide
- Surveys
- Teacher Observation Checklist
- Think, Pair, Share
- Think, Write, Pair, Share
- Top 10 List
- Unit review/Test prep
- Unit tests
- Web-Based Assessments
- Written Reports

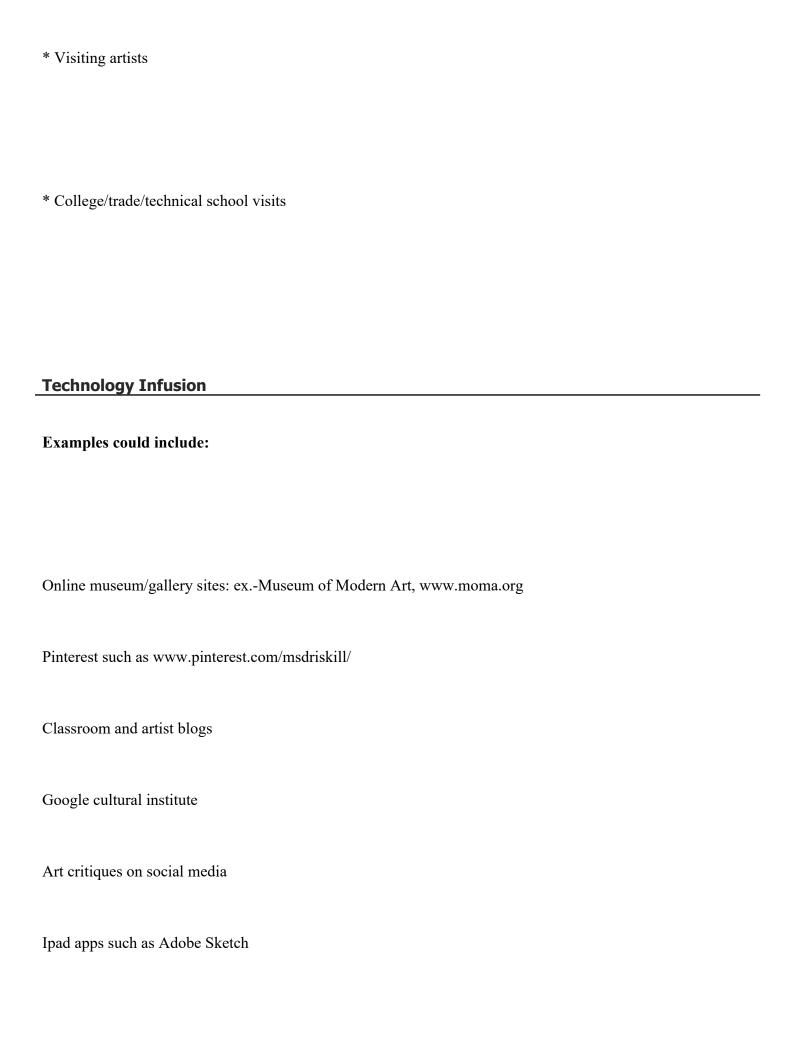
Primary Resources & Materials

• Books: Principles of Two-Dimensional Design by Wucius Wong

Art Fundamentals by Ocvirk, Bone, Stinson, Wigg

Art Synetics by Nicholas Roukes
• Magazines: Art in America, ArtNews, Scholastic Art
Ancillary Resources
* Hand-outs on Elements and Principles, shading/value studies, facial proportions
Hand-outs on Elements and Finiciples, snading/value studies, facial proportions
* PowerPoint/Google Slide presentations of examples/student work
* Historical and contemporary references such as Cezanne, Monet, Gauguin, Matisse, Dali, Frazetta, Parish,
Chuck Close, David Cooke, Amy Shook, Elaine Bolz
* Museum/Gallery visits

Design: Elements and Principles by Dorothea Malcom



QR codes and altered reality sites		
Quizlet for studying appropriate vocabulary lists		
Kahoot		
Flipgrid		
Jamboard		
Art/Design talks using TEDTalks		
PBS Learning Media		
Art 21		

Win 8.1 Apps/Tools Pedagogy Wheel **Podcasts** Photostory 3 Kid Story Builder Music Maker Jam Paint A Story Office 365 MS PowerPoint **Activities** Stack 'Em Up Blog Journal NgSquared Numbers Diagraming Physamajig Bing Search Documenting Mind mapping Xylophone 8 Commenting Action Verbs Word processing Recognise Social Networkin Describe Identify Recounting Design Construct Infer Retrieve Wikipedia Match Locate Skydrive List Manipulate Rate Lync Drawing Blogging Demo Use Opinion SkyMap Teach Record Diagraming Commenting Critique Evaluate Animating Voting Skype Share Draw Collaborate Journals Surveys Office 365 Simulate Assess Debate Quizzes Photography Puzzle Touch Survey Justify Create Deduce Movie Making Peer assessment Sequence Differentiate Construct Prioritise Easy QR Music Making Self Assessment Memorylage Examine Story Telling Debating Contrast Compare Scrapbooks Life Moments Collaging Outline Word Cloud Maker Graphing Voting Mindmapping Reading comprehension Peer Assessment Judging Spreadsheets Surveying Summarising Listening Mapping Comparing Where's Waldo? 830Wee 365 MS Excel Office 365 Ted Talks Flipboard Nova Mindmapping Record Voice Pen

Alignment to 21st Century Skills & Technology

Mastery and infusion of **21st Century Skills & Technology** and their Alignment to the core content areas is essential to student learning. The core content areas include:

- English Language Arts;
- Mathematics;
- Science and Scientific Inquiry (Next Generation);
- Social Studies, including American History, World History, Geography, Government and Civics, and Economics;
- World languages;
- Technology;
- Visual and Performing Arts.

WRK.9.2.12.CAP.3	Investigate how continuing education contributes to one's career and personal growth.
WRK.9.2.12.CAP.5	Assess and modify a personal plan to support current interests and post-secondary plans.
TECH.9.4.12.CI.1	Demonstrate the ability to reflect, analyze, and use creative skills and ideas (e.g., 1.1.12prof.CR3a).
TECH.9.4.12.Cl.2	Identify career pathways that highlight personal talents, skills, and abilities (e.g., 1.4.12prof.CR2b, 2.2.12.LF.8).
TECH.9.4.12.Cl.3	Investigate new challenges and opportunities for personal growth, advancement, and transition (e.g., 2.1.12.PGD.1).
TECH.9.4.12.CT.2	Explain the potential benefits of collaborating to enhance critical thinking and problem solving (e.g., 1.3E.12profCR3.a).
TECH.9.4.12.DC.7	Evaluate the influence of digital communities on the nature, content and responsibilities of careers, and other aspects of society (e.g., 6.1.12.CivicsPD.16.a).
TECH.9.4.12.TL.1	Assess digital tools based on features such as accessibility options, capacities, and utility for accomplishing a specified task (e.g., W.11-12.6.).
TECH.9.4.12.TL.4	Collaborate in online learning communities or social networks or virtual worlds to analyze and propose a resolution to a real-world problem (e.g., 7.1.AL.IPERS.6).
TECH.9.4.12.IML.9	Analyze the decisions creators make to reveal explicit and implicit messages within information and media (e.g., 1.5.12acc.C2a, 7.1.IL.IPRET.4).

21st Century Skills/Interdisciplinary Themes

Upon completion of this section, please remove all remaining descriptions, notes, outlines, examples and/or illustrations that are not needed or used.

Please list only the 21st Century/Interdisciplinary Themes that will be incorporated into this unit.

• Communication and Collaboration

- · Creativity and Innovation
- · Critical thinking and Problem Solving
- ICT (Information, Communications and Technology) Literacy
- Information Literacy
- Life and Career Skills
- Media Literacy

21st Century Skills

Upon completion of this section, please remove all remaining descriptions, notes, outlines, examples and/or illustrations that are not needed or used.

Please list only the 21st Century Skills that will be incorporated into this unit.

- Civic Literacy
- Environmental Literacy
- Financial, Economic, Business and Entrepreneurial Literacy
- Global Awareness
- Health Literacy

Differentiation

- 1. Students will have the same subject matter but will have different outcomes.
- 2. Progress will be the same but the product will be different.
- 3. Guided instruction, direct instruction, group instruction.
- 4. Assist students with IEP & 504 guidelines.
- 5. Study guides, group and peer instruction, extended time/ test time, oral testing
- 6. Small group instruction
- 7. Small group assignments
- 8. Extra time to complete assignments
- **9.** Pairing oral instruction with visuals
- 10. Repeat directions
- 11. Scheduled breaks
- 12. Rephrase written directions
- 13. Alternative formative and summative assessment
- 14. Leveled rubrics
- 15. Project-based learning
- 16. Exploration by interest
- 17. Open-ended activities

Differentiations:

- Small group instruction
- Small group assignments

- Extra time to complete assignments
- Pairing oral instruction with visuals
- Repeat directions
- Use manipulatives
- Center-based instruction
- Token economy
- Study guides
- Teacher reads assessments allowed
- Scheduled breaks
- Rephrase written directions
- Multisensory approaches
- Additional time
- Preview vocabulary
- Preview content & concepts
- Story guides
- Behavior management plan
- Highlight text
- Student(s) work with assigned partner
- Visual presentation
- Assistive technology
- Auditory presentations
- Large print edition
- Dictation to scribe
- Small group setting

Hi-Prep Differentiations:

- Alternative formative and summative assessments
- Choice boards
- Games and tournaments
- Group investigations
- Guided Reading
- Independent research and projects
- Interest groups
- Learning contracts
- Leveled rubrics
- Literature circles
- Multiple intelligence options
- Multiple texts
- Personal agendas
- Project-based learning
- Problem-based learning
- Stations/centers
- Think-Tac-Toes
- Tiered activities/assignments
- Tiered products
- Varying organizers for instructions

Lo-Prep Differentiations

- Choice of books or activities
- Cubing activities
- Exploration by interest

- Flexible grouping
- Goal setting with students
- Jigsaw
- Mini workshops to re-teach or extend skills
- Open-ended activities
- Think-Pair-Share
- Reading buddies
- Varied journal prompts
- Varied supplemental materials

Special Education Learning (IEP's & 504's)

Special Education Learning adaptations that will be employed in the unit

- Provide modifications as dictated in the student's IEP/504 plan
- · Additional time for skill mastery
- Have student repeat directions
- · Check work frequently for understanding
- · Secure attention before giving instructions
- Extended time on quizzes
- · Preferential seating
- · Printed Copy of text
- Assistive technology
- printed copy of board work/notes provided
- additional time for skill mastery
- assistive technology
- behavior management plan
- Center-Based Instruction
- · check work frequently for understanding
- computer or electronic device utilizes
- extended time on tests/ quizzes
- · have student repeat directions to check for understanding
- highlighted text visual presentation
- modified assignment format
- modified test content
- modified test format
- modified test length

- multi-sensory presentation
- multiple test sessions
- · preferential seating
- · preview of content, concepts, and vocabulary
- Provide modifications as dictated in the student's IEP/504 plan
- reduced/shortened reading assignments
- · Reduced/shortened written assignments
- secure attention before giving instruction/directions
- · shortened assignments
- · student working with an assigned partner
- · teacher initiated weekly assignment sheet
- Use open book, study guides, test prototypes

English Language Learning (ELL)

- using videos, illustrations, pictures, and drawings to explain or clarify
- teaching key aspects of a topic. Eliminate nonessential information
- having peers take notes or providing a copy of the teacher's notes
- providing study guides
- allowing students to correct errors (looking for understanding)
- reducing or omitting lengthy outside reading assignments
- allowing products (projects, timelines, demonstrations, models, drawings, dioramas, poster boards, charts, graphs, slide shows, videos, etc.) to demonstrate student's learning;
- provide an interpreter
- translate study guides

- teaching key aspects of a topic. Eliminate nonessential information
- · using videos, illustrations, pictures, and drawings to explain or clarif
- allowing products (projects, timelines, demonstrations, models, drawings, dioramas, poster boards, charts, graphs, slide shows, videos, etc.) to demonstrate student's learning;
- allowing students to correct errors (looking for understanding)
- allowing the use of note cards or open-book during testing
- · decreasing the amount of workpresented or required
- having peers take notes or providing a copy of the teacher's notes
- modifying tests to reflect selected objectives
- providing study guides
- reducing or omitting lengthy outside reading assignments
- reducing the number of answer choices on a multiple choice test
- tutoring by peers

- using computer word processing spell check and grammar check features
- · using true/false, matching, or fill in the blank tests in lieu of essay tests

At Risk

- decreasing the amount of work presented or required
- using videos, illustrations, pictures, and drawings to explain or clarify
- tutoring by peers
- having peers take notes or providing a copy of the teacher's notes
- providing study guides
- allowing students to correct errors (looking for understanding)
- marking student's correct and acceptable work, not the mistakes
- reducing or omitting lengthy outside reading assignments
- allowing products (projects, timelines, demonstrations, models, drawings, dioramas, poster boards, charts, graphs, slide shows, videos, etc.) to demonstrate student's learning
- modifying tests to reflect selected objectives
- allowing the use of note cards or open-book during testing
- communication with counselor, parent/guardians in reference to the lesson.
- after school project/specific tutoring
- extra one-on-one class time.
- allowing students to correct errors (looking for understanding)
- teaching key aspects of a topic. Eliminate nonessential information
- allowing products (projects, timelines, demonstrations, models, drawings, dioramas, poster boards, charts, graphs, slide shows, videos, etc.) to demonstrate student's learning
- · allowing students to select from given choices
- allowing the use of note cards or open-book during testing
- collaborating (general education teacher and specialist) to modify vocabulary, omit or modify items to reflect objectives for the student, eliminate sections of the test, and determine how the grade will be determined prior to giving the test.
- decreasing the amount of workpresented or required
- having peers take notes or providing a copy of the teacher's notes
- · marking students' correct and acceptable work, not the mistakes
- modifying tests to reflect selected objectives
- providing study guides
- reducing or omitting lengthy outside reading assignments
- reducing the number of answer choices on a multiple choice test
- tutoring by peers
- using authentic assessments with real-life problem-solving
- using true/false, matching, or fill in the blank tests in lieu of essay tests
- using videos, illustrations, pictures, and drawings to explain or clarify

Talented and Gifted Learning (T&G)

- Create a blog or social media page about their unit
- Debate issues with research to support arguments
- · Complete activities aligned with above grade level text using Benchmark results
- · Advanced problem-solving
- Above grade level placement option for qualified students
- Higher order, critical & creative thinking skills, and discovery
- Flexible skill grouping within a class or across grade level for rigor
- Teacher-selected instructional strategies that are focused to provide challenge, engagement, and growth opportunities
- Multi-disciplinary unit and/or project
- Allow students to work at a faster pace
- Communicating with parent/guardian regarding after school classes
- Communicating with parent/guardian regarding college opportunities
- Offering after school art experiences
- Above grade level placement option for qualified students
- · Advanced problem-solving
- Allow students to work at a faster pace
- Cluster grouping
- Complete activities aligned with above grade level text using Benchmark results
- Create a blog or social media page about their unit
- Create a plan to solve an issue presented in the class or in a text
- Debate issues with research to support arguments
- Flexible skill grouping within a class or across grade level for rigor
- Higher order, critical & creative thinking skills, and discovery
- Multi-disciplinary unit and/or project
- Teacher-selected instructional strategies that are focused to provide challenge, engagement, and growth opportunities
- Utilize exploratory connections to higher-grade concepts
- Utilize project-based learning for greater depth of knowledge

Sample Lesson

Unit Name: Elements of Art and Principles of Design: Creating Value/Tone in Pen & Ink Renderings

NJSLS: See linked below

Interdisciplinary Connection: Science: Study of insects and amphibians **SCI.HS-LS4** - [*Disciplinary Core Idea*] - Biological Evolution: Unity and Diversity

Statement of Objective: SWDAT Proficiency in creating value/tone in pen & ink renderings by researching the physical characteristics of insects and amphibians, sketching in pencil, practicing value scales, reading informational text and sharing in group discussions and critiques.

Anticipatory Set/Do Now: We know we can create value/tone in pencil by blending. How do we create it if using pen & ink? What are your daily goals? How will you determine you met your goals for the week?

Learning Activity: Discussion on pen & ink techniques while viewing examples. Demonstration of proper technique. Student practice in creating value scales using stipple technique. Student research and sketching, choosing an insect or amphibian. Design and create an animal realistically using pen & ink techniques.

Student Assessment/CFU's: Class Participation/Discussion, Group Work, Teacher Observation, test/quiz, Project rubrics, critiques.

Materials: Books and hand-outs on various insects and amphibians, 12x18 white paper, pencils, erasers, extra-fine point pens

21st Century Themes and Skills: Communication and Collaboration, Creativity and Innovation, Critical Thinking and Problem Solving, Information Literacy, Media Literacy

Differentiation/Modifications: Added time to complete assignments, Independent research and projects, Modified expectations for task completion, Project-based learning, Reinforcing on-task behaviors and skill acquisition, repeat directions as needed.

Integration of Technology: Google Classroom, Access to internet for image references, Pinterest image boards, YouTube demonstrations on pen and ink techniques

VA.9-12.1.5.12acc.Cr2a	Through experimentation, practice and persistence, demonstrate acquisition of skills and knowledge in a chosen art form.
VA.9-12.1.5.12acc.Cn10a	Utilize inquiry methods of observation, research and experimentation to explore other subjects through artmaking.
VA.9-12.1.5.12acc.Cn11a	Compare uses of art in a variety of societal, cultural and historical contexts and make connections to uses of art in contemporary and local contexts.