Unit 1: History

Content Area:	Music
Course(s):	Band
Time Period:	
Length:	Full Year, Grade 6
Status:	Published

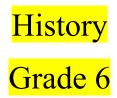
Title Section

Department of Curriculum and Instruction



Belleville Public Schools

Curriculum Guide



Belleville Board of Education

102 Passaic Avenue

Belleville, NJ 07109

Prepared by: Anthony Gotto

Dr. Richard Tomko, Superintendent of Schools

Mr. Thomas D'Elia, Director of Curriculum and Instruction

Ms. Diana Kelleher, District Supervisor of ELA/Social Studies

Mr. George Droste, District Supervisor of Math/Science

Board Approved: August 22, 2016

Unit Overview

This unit will discuss the periods of musical history that correlate to the pieces being played in the concert repertoire. This correlation is essential to the students ability to interpret such aspects of performance as dynamic inflection and articulation style. These aspects are imperative to creating a characteristic performance of the work.

NJSLS	
VPA.1.2.8.A.1	Map historical innovations in dance, music, theatre, and visual art that were caused by the creation of new technologies.
VPA.1.2.8.A.2	Differentiate past and contemporary works of dance, music, theatre, and visual art that represent important ideas, issues, and events that are chronicled in the histories of diverse cultures.
VPA.1.2.8.A.3	Analyze the social, historical, and political impact of artists on culture and the impact of culture on the arts.

Exit Skills

By the end of this unit the students should be able to:

- Compare present and past events to determine any lessons learned
- Compare the evolution of music with the evolution of societal values and beliefs
- Analyze the changes in music through the course of time from a time and cultural standpoint.
- Evaluate the impact that social and cultural change has on composers and the creative process.

Enduring Understanding

- Music is reflective of the culture(s) that created it.
- Music is always present in the surrounding world.
- Music is a form of communication
- Music is a vehicle of personal expression, style, and taste.
- Music is a language with its own syntax, structure, and rules.
- The creation of music fosters critical thinking.
- Music making involves a set of behaviors that ensure quality of preparation and presentation.
- Increasing technical skill and theoretical knowledge allows performers to better express the music and themselves

Essential Questions

- How do people/I use music as a way to communicate with others?
- How can music influence your emotions?
- In what ways can musical elements become the foundation of your own composition?
- How do I hone my skills and fine-tune my work?
- How does my individual effort affect the group effort?
- What is quality in a music ensemble and how do you attain it?
- What can be learned from observing, analyzing, and evaluating the performances of myself and others?
- Why is music an important part of any culture?
- How does my musical interpretation reflect my personal culture?
- How does music change over time and place?
- Does music have to be considered beautiful by everybody?
- How do artists make decisions about their music?

Learning Objectives

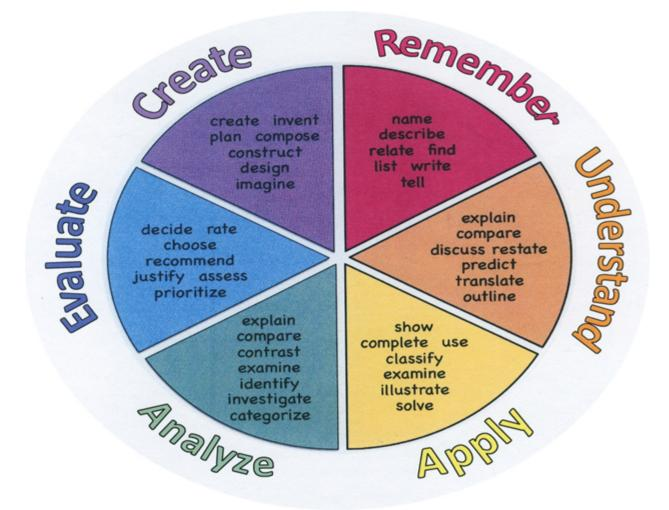
By the end of this unit the students will be able to:

- Identify the periods of Music History
- Perform concert peices in a way that is characteristic of the period of music history in which it was written
- Identify composers from different periods of Music History

Action Verbs

Below are examples of action verbs associated with each level of the Revised Bloom's Taxonomy. These are useful in writing learning objectives, assignment objectives and exam questions.

Remember	Understand	Apply	Analyze	Evaluate	Create
Choose	Classify	Choose	Categorize	Appraise	Combine
Describe	Defend	Dramatize	Classify	Judge	Compose
Define	Demonstrate	Explain	Compare	Criticize	Construct
Label	Distinguish	Generalize	Differentiate	Defend	Design
List	Explain	Judge	Distinguish	Compare	Develop
Locate	Express	Organize	Identify	Assess	Formulate
Match	Extend	Paint	Infer	Conclude	Hypothesize
Memorize	Give Examples	Prepare	Point out	Contrast	Invent
Name	Illustrate	Produce	Select	Critique	Make
Omit	Indicate	Select	Subdivide	Determine	Originate
Recite	Interrelate	Show	Survey	Grade	Organize
Select	Interpret	Sketch	Arrange	Justify	Plan
State	Infer	Solve	Breakdown	Measure	Produce
Count	Match	Use	Combine	Rank	Role Play
Draw	Paraphrase	Add	Detect	Rate	Drive
Outline	Represent	Calculate	Diagram	Support	Devise
Point	Restate	Change	Discriminate	Test	Generate
Quote	Rewrite	Classify	Illustrate		Integrate
Recall	Select	Complete	Outline		Prescribe
Recognize	Show	Compute	Point out		Propose
Repeat	Summarize	Discover	Separate		Reconstruct
Reproduce	Tell	Divide			Revise
	Translate	Examine			Rewrite
	Associate	Graph			Transform
	Compute	Interpolate			
	Convert	Manipulate			
	Discuss	Modify			
	Estimate	Operate			
	Extrapolate	Subtract			
	Generalize Predict				



Interdisciplinary Connections

SOC.6.2.8.D.1.c	Explain how archaeological discoveries are used to develop and enhance understanding of life prior to written records.
SOC.6.2.8.D.3.d	Compare and contrast the tenets of various world religions that developed in or around this time period (i.e., Buddhism, Christianity, Confucianism, Islam, Judaism, Sikhism, and Taoism), their patterns of expansion, and their responses to the current challenges of globalization.
SOC.6.2.8.D.3.e	Determine the extent to which religion, economic issues, and conflict shaped the values and decisions of the classical civilizations.

Alignment to 21st Century Skills & Technology

Key SUBJECTS AND 21st CENTURY THEMES

Mastery of key subjects and 21st century themes is essential for all students in the 21st century.

Key subjects include:

- English, reading or language arts
- World languages
- Arts
- Mathematics
- Economics
- Science
- Geography
- History
- Government and Civics

21st Century/Interdisciplinary Themes

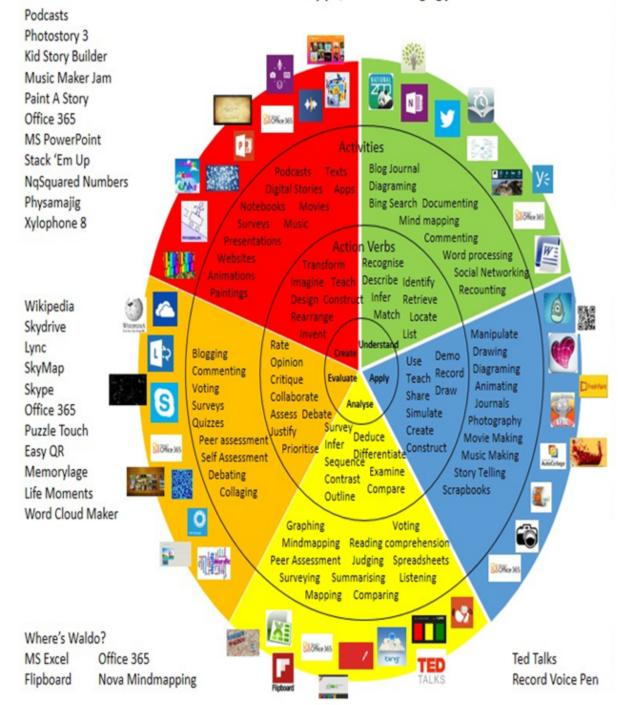
- Civic Literacy
- Environmental Literacy
- Financial, Economic, Business and Entrepreneurial Literacy
- Global Awareness
- Health Literacy

21st Century Skills

- Communication and Collaboration
- Creativity and Innovation
- Critical thinking and Problem Solving
- ICT (Information, Communications and Technology) Literacy
- Information Literacy
- Life and Career Skills
- Media Literacy

Technology Infusion

Websites: YouTube, Wikipedia, etc. and other online sources



Win 8.1 Apps/Tools Pedagogy Wheel

Differentiation

Students on the accellerated path will be able to complete all aspects of this unit. Students that require rememdiation will be able to complete most aspects of this unit and/or repeat aspects of the unit when

Special Education

- printed copy of board work/notes provided
- additional time for skill mastery
- assistive technology
- behavior management plan
- Center-Based Instruction
- · check work frequently for understanding
- computer or electronic device utilizes
- extended time on tests/ quizzes
- have student repeat directions to check for understanding
- highlighted text visual presentation
- modified assignment format
- modified test content
- modified test format
- modified test length
- multiple test sessions
- multi-sensory presentation
- preferential seating
- preview of content, concepts, and vocabulary
- reduced/shortened reading assignments
- Reduced/shortened written assignments
- secure attention before giving instruction/directions
- shortened assignments
- student working with an assigned partner
- teacher initiated weekly assignment sheet
- Use open book, study guides, test prototypes

ELL

- teaching key aspects of a topic. Eliminate nonessential information
- using videos, illustrations, pictures, and drawings to explain or clarif
- allowing products (projects, timelines, demonstrations, models, drawings, dioramas, poster boards, charts, graphs, slide shows, videos, etc.) to demonstrate student's learning;
- allowing students to correct errors (looking for understanding)

- allowing the use of note cards or open-book during testing
- decreasing the amount of workpresented or required
- having peers take notes or providing a copy of the teacher's notes
- · modifying tests to reflect selected objectives
- providing study guides
- reducing or omitting lengthy outside reading assignments
- reducing the number of answer choices on a multiple choice test
- tutoring by peers
- using computer word processing spell check and grammar check features
- using true/false, matching, or fill in the blank tests in lieu of essay tests

Intervention Strategies

- allowing students to correct errors (looking for understanding)
- teaching key aspects of a topic. Eliminate nonessential information
- allowing products (projects, timelines, demonstrations, models, drawings, dioramas, poster boards, charts, graphs, slide shows, videos, etc.) to demonstrate student's learning
- allowing students to select from given choices
- allowing the use of note cards or open-book during testing
- collaborating (general education teacher and specialist) to modify vocabulary, omit or modify items to reflect objectives for the student, eliminate sections of the test, and determine how the grade will be determined prior to giving the test.
- decreasing the amount of workpresented or required
- having peers take notes or providing a copy of the teacher's notes
- · marking students' correct and acceptable work, not the mistakes
- modifying tests to reflect selected objectives
- providing study guides
- reducing or omitting lengthy outside reading assignments
- reducing the number of answer choices on a multiple choice test
- tutoring by peers
- using authentic assessments with real-life problem-solving
- using true/false, matching, or fill in the blank tests in lieu of essay tests
- using videos, illustrations, pictures, and drawings to explain or clarify

Evidence of Student Learning-CFU's

- Common benchmarks
- Compare & Contrast
- Define
- Describe

- Evaluate
- Evaluation rubrics
- Explaining
- Self- assessments
- Teacher Observation Checklist

Primary Resources

Instruments, Band Expressions-Book 2, Various Sheet Music

Ancillary Resources

CD or Digital recording of music

Sample Lesson

One Lesson per Curriculum must bein this lesson plan template. I.e. one lesson in one unit

Unit Name: Winter Concert

NJSLS:

Interdisciplinary Connection: History, Literacy

Statement of Objective: By the end of this lesson the students will be able to:

- Perform concert peices with greater accuracy in pitch and rhythm
- Link concert peices to periods of music history in order to create characteristic performance
- Perform concert pieces with greater accuracy in dynamic inflection
- Perform concert pieces with proper articulation

Anticipatory Set/Do Now: Warm ups/Concert scales

Learning Activity: The students will play the concert pieces, "Tis A Gift" and "Greensleaves" paying close attention to rhythmic and pitch accuracy. The students will stop when necessary to make corrections to performance techniques. The students will discuss the historical period of each peices and the musical characteristics of each period and then apply those characteristics to the appropriate peice.

Student Assessment/CFU's:

- Teacher Observation Checklist
- Evaluation Rubric

Materials: Instruments, Various Sheet Music

21st Century Themes and Skills:Music, Literacy

Differentiation/Modifications:Students on the accellerated path will be able to complete all aspects of this lesson. Students that require remediation will complete most aspects of this lesson and/or repeat aspects of the lesson when necessary. Differentiation is also made through the use of leveled parts. For example, 1st Clarinet, 2nd Clarinet, 3rd Clarient. Each part will relate to the student's ability level on their instrument.

Integration of Technology: Online media, Digital recordings

VPA.1.1.8.B.1	Analyze the application of the elements of music in diverse Western and non-Western musical works from different historical eras using active listening and by reading and interpreting written scores.
VPA.1.1.8.B.2	Compare and contrast the use of structural forms and the manipulation of the elements of music in diverse styles and genres of musical compositions.
VPA.1.2.8.A.2	Differentiate past and contemporary works of dance, music, theatre, and visual art that represent important ideas, issues, and events that are chronicled in the histories of diverse cultures.
VPA.1.3.8.B.1	Perform instrumental or vocal compositions using complex standard and non-standard Western, non-Western, and avant-garde notation.
VPA.1.3.8.B.2	Perform independently and in groups with expressive qualities appropriately aligned with the stylistic characteristics of the genre.
VPA.1.3.8.B.3	Apply theoretical understanding of expressive and dynamic music terminology to the performance of written scores in the grand staff.